User Manual

impression[®] X5 IP Bar 1000



Document revision: 20240207-01 Fixture software version 1.1.3



Document revisions

Revision number Notes		Released	
20240207-01	Added tilt disable to DMX Control/Settings channel (correction). Covers firmware v. 1.1.3	February 2024	
20230928-01	First public release version Covers software version 1.1.3	October 2023	

GLP® impression X5 IP Bar 1000 User Manual

© 2023-24 German Light Products GmbH. All rights reserved.

The marks 'GLP' and 'German Light Products' are trademarks registered as the property of German Light Products GmbH in Germany, in the United States of America and in other countries.

The information contained in this document is subject to change without notice. German Light Products GmbH and all affiliated companies disclaim liability for any injury, damage, direct or indirect loss, consequential or economic loss or any other loss occasioned by the use of, inability to use or reliance on the information contained in this document.

Manufacturer's head office: German Light Products GmbH (GLP), Industriestrasse 2, 76307 Karlsbad, Germany

Tel (Germany): +49 7248 92719 – 0

Service & Support EMEA: GLP, Industriestrasse 2, 76307 Karlsbad, Germany Tel. (Germany): +49 7248 9271955 Email: support@glp.de www.glp.de Service & Support USA: GLP USA, 16170 Stagg Street, 91406 Van Nuys, California Tel (USA): +1 818 767 8899

Support (US): info@germanlightproducts.com

www.germanlightproducts.com

Table of Contents

١.	Safety	5
	Key to symbols	5
	GLP Service and Support	6
	Avoiding damage to the fixture	6
2.	impression X5 IP Bar 1000 overview	7
3.	Features	8
	Control options	8
	Powering on	8
	Tilt	8
	Fixture performance and speed options	9
	Zoom	9
	Main and Sub modules	9
	Individual Segment or Pixel Control	9
	Color mixing	10
	iQ.Gamut	10
	Mix Priority	10
	White Point	11
	Color temperature control (CTC)	11
	Color Quality Control (CQC)	12
	Magenta/Green Shift (M/G Shift)	12
	Color wheel	12
	Tungsten simulation	13
	Shutter	13
	Dimmer	14
	Pattern control	14
	Special/Control DMX channel	15
4.	Fixture Settings	16
	Color Mix modes	16
	White point	18
	iQ.Gamut	18
	Dimming curves	
	Fan modes	
	Sub module mode / Sub fixture mode	20
	Performance modes	20
	PWM frequency	21
	Pixel mirror	21
	No signal	21
	Tilt invert	22
	Position feedback	22
	Tilt disable	
	Display Mode	22
	Display Orientation	23

	Hibernation	
	Load User Settings	
	Manual Control	
	Manual DMX	
	Service	
	Advanced Service	
	Load Factory Defaults	
	Factory Menu	. 25
5.	Control panel	. 27
	Default information screen	. 27
	Using the control panel	. 29
	Control button shortcuts	. 29
	Live Diagnostics	.30
	Toggle Display Orientation	
	Error Messages	
	Loss of DMX signal	
	Service and maintenance	
6.	Setting up the control protocol	.31
7.	Control menus	.32
	Quick menu	.32
	Main menu	.33
8.	Error messages	.38
9.	Pixel layout	.38
10.	DMX control modes overview	.39
11.	DMX control channel layout	45
	DMX Mode 1: Basic	46
	DMX Mode 2: Normal (default DMX mode)	. 49
	DMX Mode 3: Segments	
	DMX Mode 4: MultiPix Advanced	
	DMX Mode 5: MultiPix Compressed RGB	
	DMX Mode 6: MultiPix Compressed RGBL	. 77
12.	Key to conversion of x and y coordinates	.81
13.	Color wheel specifications	82

1. Safety

Key to symbols

The following symbols are used in the product's user documentation:



Warning! Safety hazard. Risk of severe injury or death.



Warning! Hazardous voltage. Risk of lethal or severe electric shock.



Warning! See user documentation for important safety information.



Warning! Fire hazard.



Warning! Risk of eye injury.



Warning! Hot surface. Risk of burn injury.



Warning! Read the impression X5 IP Bar 1000 Quick Start and Safety Manual supplied with the fixture and available for download from www.glp.de before installing, operating or servicing the fixture. The Quick Start and Safety Manual contains important information for the safe use of impression X5 IP Bar 1000 fixtures. If you fail to read that information you may create a safety hazard with a risk of serious or lethal injury or damage.

If you have any doubts or questions about how to use the GLP® impression X5 IP Bar 1000 lighting fixture safely, contact your GLP supplier for assistance. Your GLP supplier will be happy to help.

The user documentation for impression X5 IP Bar 1000 fixtures consists of three documents:

- The impression X5 IP Bar 1000 Quick Start and Safety Manual, supplied with fixtures
 and available for download from www.glp.de. The Quick Start and Safety Manual
 contains important safety information and installation instructions that the installer
 and user must read. It also contains dimensions drawings and technical
 specifications for the fixture.
- The **impression X5 IP Bar 1000 User Manual**, available for download from www.glp.de. The User Manual explains features and control of impression X5 IP Bar 1000 fixtures.
- The **impression X5 IP Bar 1000 DMX Channel Index**, available for download from www.glp.de. The Channel Index is a separate document containing the DMX control channel layout and DMX commands available in the fixture. This information is also included in the User Manual.

The impression X5 IP Bar 1000 is intended for use by experienced professionals with the knowledge and skills to set up, operate, and maintain high-powered, remotely controlled lighting equipment safely and efficiently. These operations require expertise that may not be provided in this manual.

- Respect all warnings and directions given in the fixture's user documentation and on the fixture. Read the fixture's Quick Start and Safety Manual and familiarize yourself with the safety precautions that it contains. GLP and affiliated companies will take no responsibility for damage or injury resulting from disregard for the information in the user documentation.
- Check the GLP website at www.glp.de and make sure that you have the latest versions of the fixture's Quick Start and Safety Manual and this user manual.
- Check the fixture software version indicated on page 2 of this user manual and then use the fixture's control panel to check the version installed in the fixture. If the versions are not the same, the user manual may still cover the fixture, because software updates do not always affect the use of the fixture. However, it is possible that this manual does not match the fixture perfectly. Software release notes can help clarify this question. You can consult software release notes and download the correct version of this user manual on the GLP website if necessary.
- Make both the Quick Start and Safety Manual and this user manual available to all persons who will install, operate or service the fixture. Save both documents for future reference.
- If you have any questions about the safe operation of the fixture, please contact an authorized GLP distributor (see list of distributors at www.glp.de).

GLP Service and Support

Contact information for the nearest GLP Service and Support is available online at www.glp.de/en/service, by email at info@glp.de, or by telephone at the following numbers:

GLP Germany: +49 (7248) 927 1955

GLP N. America: +1 818 767-8899

• GLP UK: +44 1392 690140

• GLP Asia: +852 (3151) 7730

• GLP Nordic: +46 737 57 11 40

Avoiding damage to the fixture

The Quick Start and Safety Manual contains important information that is intended to help you avoid possible damage to the fixture from other light sources, during transportation, etc. Read that information before storing, transporting or using the fixture.

2. impression X5 IP Bar 1000 overview

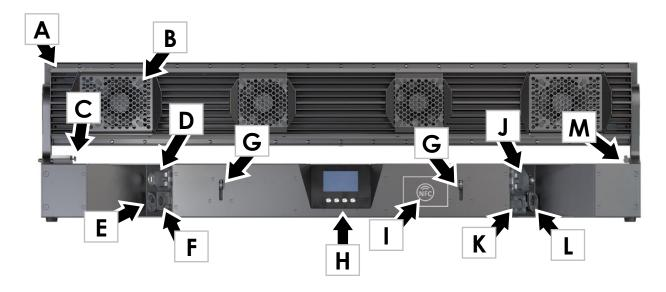


Figure 1. impression X5 Bar IP 1000 overview

- A Head
- B Air vent (x 4)
- C Alignment pins button
- D AC mains power IN (Neutrik powerCON TRUE1 TOP)
- E Neutrik etherCON port A for future control options, fail-safe*
- F DMX IN (5-pin XLR)
- G Safety cable attachment points (retractable)
- H Control panel with backlit display
- I NFC Sensor
- J AC mains power THRU (Neutrik powerCON TRUE1 TOP)
- K Neutrik etherCON port B for future control options, fail-safe*
- L DMX THRU (5-pin XLR)
- M Tilt lock

^{*}Additional control options are in preparation for a future firmware release

3. Features

The impression X5 IP Bar 1000 is a powerful IP65-rated LED-based linear format lighting fixture from GLP. It features a tilting head with GLP's patented fast tilt movement system.

The fixture contains 18 x 40 Watt RGBL LED sources. Each source features smooth, full range color mixing with a homogenized Fresnel lens. The fixture also has motorized fastaction zoom.

The fixture offers a powerful multi-layer color and zoom effects engine.

Fixtures feature an alignment system that lets you build unbroken lines of pixels, and power and data can be daisy-chained for ease of installation. The impression X5 IP Bar 1000 can be placed upright on a level surface or suspended from a suitable structure as described in the fixture's Quick Start and Safety Manual.

A filter slide-in system with mounting channels on the front of the head allows optical accessories from GLP (such as an asymmetric beamshaper filter) to be installed in seconds without the use of tools.

Control options

The impression X5 IP Bar 1000 is compatible with DMX 512 and RDM control protocols. Other control options via Ethernet are currently in preparation for inclusion in a future firmware release.

The fixture also features GLP iQ.Mesh and GLP's FPO (Flexible Protocol Option) Port with a LumenRadio CRMX module supplied installed in the fixture as standard. The GLP iQ.Mesh Module allows easy configuration, control, service and maintenance via the GLP iQ.Service App. Other FPO modules can be supplied on request – GLP Service can give details.

Powering on

When power is applied to the fixture and no valid DMX signal is present, the head moves automatically to its home position (tilt center).

Tilt

The impression X5 IP Bar 1000 has motorized tilt movement with coarse and fine control channels.

Direction of tilt movement

With the fixture standing on the ground, increasing the tilt DMX value moves the head towards the front from its home position. Tilt direction can be reversed using the **Fixture Settings** > **Tilt Invert** setting (see 'Tilt invert' on page 22) or via DMX on the Special/Control channel. This can be useful when setting up symmetrical movement in multiple fixtures.

8

Tilt position feedback and self-correction

The fixture has a tilt position feedback and self-correction system that brings the head back to its correct position if it was unintentionally moved. When correcting tilt, the fixture at first tries twice to move to the correct position. If it cannot move to this position, it waits for a short period and then tries again. Position feedback is automatically disabled for a short time if you press one of the control panel buttons. This feature lets an operator move the head manually. Tilt remains disabled while you are using the fixture's control panel.

Position feedback can also be set to constantly disabled using the Fixture Settings options. See 'Tilt disable' on page 22.

Fixture performance and speed options

You can adjust the speed (and noise level) of tilt and zoom movement by selecting from three different performance options (see 'Performance modes' on page 20).

Zoom

The impression X5 IP Bar 1000 has motorized zoom control that lets you vary the beam angle from spot to flood as the DMX value increases.

You can adjust the speed (and noise level) of zoom movement, as well as the speed of all other mechanical effects, by selecting from three different performance options (see 'Performance modes' on page 20).

Main and Sub modules (Main and Sub fixtures)

Some control modes divide the fixture into two or more modules (Main module and Sub modules). For example, Control Modes 2-4 divide the fixture into:

- Main module (Layer 1 = one RGB(L) Wash fixture)
- Sub module (Layer 2 = pattern engine with segment or individual pixel control).

The Sub module has its own intensity and shutter channels. Professional controllers will handle this setup in a smart multi-fixture profile.

The **Sub module mode** setting lets you decide whether the Sub module should be subordinate to or independent of the Main module (see 'Sub module mode / Sub fixture mode' on page 20).

Individual segment or pixel control

The impression X5 IP Bar 1000 provides eighteen individually controllable pixels. Each pixel cell houses a 40 W RGBL LED that can be controlled individually in intensity and color to create dynamic effects and pixel mapping.

The fixture's different DMX control modes offer different options for working with the individual segments or pixels.

In nearly all DMX modes, the Main module gives color mixing control of all eighteen pixels together as one segment.

- Mode 1 (Basic) provides a Main module with color mixing control of all pixels together as one segment.
- Mode 2 (Normal) adds a Sub module as a second layer with pattern effects and color mixing of all pixels as one segment.
- Mode 3 (Segment) adds Sub modules as a second layer with pattern effects and color mixing of three segments: the inner, middle and outer rings.
- **Mode 4 (Multipix Advanced)** adds Sub modules as a second layer with pattern effects and RGB color mixing of each individual pixel.
- Mode 5 (Multipix Compressed RGB) is a pixel mapping mode which offers the main overall control options plus RGB color mixing of each individual pixel.
- Mode 6 (Multipix Compressed RGBL) is a pixel mapping mode which offers the main overall control options plus RGBL color mixing of each individual pixel.

Color mixing

The fixture's Main module features 16-bit color mixing with RGB, RGBL or x;y (CIE 1931) Color Mix control options. See 'Color Mix modes' on page 16.

Note: The Color Mix mode of the Sub module(s) is always RGB. For more details, see 'Color Mix modes' on page 16.

iQ.Gamut

iQ.Gamut is a new LED calibration technology from GLP that defines the color gamut for the color mix channels. You can select one of a range of calibrated iQ.Gamuts for the fixture to work within. This feature can be useful if you want to reproduce correct colors or avoid TV camera clipping. See 'iQ.Gamut' on page 18.

Mix Priority

The Mix Priority channel defines how the color mixing output of the Main module (Layer 1) and the color mixing output of the Sub module(s) (Layer 2) are merged together – or which value has higher priority. This lets you switch between the layers or create special effects using both layers.

The Mix Priority channel gives the following options:

- Main + Sub (HTP) The fixture takes whichever color value of the Main module or Sub module is highest and uses that value to determine the output color (Highest Takes Priority).
- Main Only The Sub module color value is ignored. The fixture uses the color value
 of the Main module.
- Sub Only The Main module color value is ignored. The fixture uses the color value
 of the Sub module.

- Main + Sub additive The Sub module color value is added to the Main module color value. The fixture uses the sum of both values.
- **Main Sub subtractive** The Sub module color value is subtracted from the Main module color value.
- Sub Main subtractive The Main module color value is subtracted from the Sub module color value.
- TrueColor Main over Sub Snap Sub module color stays in the background. Main module color has higher priority and will not mix with Sub module color. As soon the Main module color value is greater than zero, Sub module color blacks out and the fixture uses the Main module color.
- **TrueColor Sub over Main Snap** Main module color stays in the background. Sub module color has higher priority and will not mix with the Main module color. As soon as Sub module color value is greater than zero, Main module color blacks out and the fixture uses Sub module color.
- **TrueColor Main over Sub Crossfade** Sub module color stays in the background. Main module color has higher priority. If you fade in a Main module color, Sub module color will crossfade to the Main module color.
- TrueColor Sub over Main Crossfade Main module color stays in the background.
 Sub module color has higher priority. If you fade in a Main module color, Sub module color will crossfade to the Main module color.
- Main to Sub Crossfade Manually crossfading from Main module color only → Main and Sub module color (HTP) → Sub module color only.

White Point

The white point is the default white that is obtained when the shutter is opened. The impression X5 IP Bar 1000 offers a choice of fixed white points in RGB Color Mix Mode, allowing convenient use in different environments. For details of setting the white point, see 'White Point' on page 18.

Color temperature control (CTC)

In addition to the choice of default fixed white point, the fixture offers Color Temperature Correction (CTC) in all three color mixing control modes (RGB, RGBL and x;y). The CTC Channel allows a temporary change of white point and offers a smooth shift between whites from 10.000 K to 2500 K following the black body line.

Depending on the selected Color Mix Mode (RGB, RGBL or x;y), if you select a color temperature on the CTC channel, the fixture will no longer use the specific open color and will instead use the selected color temperature.

If you select a color temperature on the CTC channel, it is still possible to manipulate the color temperature using the RGB and RGBL channels.

Note: To obtain the desired color temperature on the CTC channel, you must set all Color Mix channels to 100%. If they are not at 100%, the system will mix color relative to the selected white point of the CTC channel.

The CTC channel affects all the fixture's modules. Setting the CTC channel to a specific color temperature will affect the open white of the Main module <u>and</u> Sub modules.

Color Quality Control (CQC)

The CQC channel lets you modify the spectral mix of the white output in order to achieve a balance between better color rendering or higher output intensity. The following options are available:

- **High Quality (HQ)** deploys multiple LEDs to create a richer light spectrum that gives improved color rendering but also slightly lower output. Color is mixed with priority given to the best white color rendering quality. Saturated colors will have maximum saturation at DMX 000 and will smoothly become unsaturated until they reach 0% saturation (= white) at DMX value 127.
- High Output (HO) gives higher output intensity but reduced color rendering performance. Color is mixed with priority given to the highest output in white.
 Saturated colors will have maximum saturation at DMX 255 and will smoothly become unsaturated until they reach 0% saturation (= white) at DMX value 128.

While using white light, the CQC channel lets you change between white with priority on high-quality color rendering and white with priority on highest output. Additionally, the CQC channel lets you smoothly desaturate colors. If you have set a saturated color in the color mix, the CQC channel lets you smoothly desaturate the color from saturated to fully unsaturated (i.e. white).

Note: The CQC channel affects all the fixture's modules. Setting the CQC channel to a specific value will affect the colors of the Main module and Sub modules.

Note: The **HO** and **HQ** CQC options only affect the color mix if the fixture is in RGB or x;y Color Mix mode. In all other Color Mix modes this setting has no effect.

Magenta/Green Shift (M/G Shift)

The Magenta/Green Shift channel lets you move the color coordinate of a white point, a mixed color or a selected CTC color along a vertical line on the color temperature curve in all three Color Mix modes. The corresponding white point is either shifted towards Green or Magenta.

If M/G Shift is enabled, it immediately affects all mixed colors as well as the color temperature that is selected on the CTC channel. It has no effect on the colors of the virtual color wheel.

Note: The M/G Shift channel affects the entire fixture. Setting the M/G Shift channel to a specific value will affect the output of the Main module <u>and</u> Sub modules.

Color wheel

The impression X5 IP Bar 1000 features a virtual color wheel channel that gives quick access to a wide range of LEE-referenced colors in all three Color Mix modes. Color wheel color presets are always mixed with the best available spectrum. Color filter color coordinates are based on a Source C (daylight) light source.

Besides static color presets, the color wheel channel also offers continuous color scrolling through HSI colors. When set to HSI Scroll, the fixture runs through saturated HSI colors with variable speed from slow to fast.

The crossfade time of a color change is relative to the speed: at slow speeds colors crossfade smoothly and at fast speeds colors snap.

If a color coordinate is outside the possible color gamut of the light source, the fixture tries to match the target color as closely as possible.

Note: Color wheel color presets have higher priority than the Color Mix, CTO and M/G Shift channels.

The virtual color wheel channel must be set to DMX 000 in order to use normal RGB, RGBL or x:y color mixing.

Tungsten simulation

When a tungsten lamp is dimmed, there is a small delay in intensity changes and there is a color shift along the black body line. The tungsten simulation channel allows the user to select between different tungsten options in all three Color Mix modes.

The first part of the Tungsten channel offers standard tungsten features with fixed color temperature, red shift and delayed intensity changes. The color temperature as well as the color shift and inertia of the selected light source are fully simulated. Tungsten mode has higher priority than the color wheel or CTC.

The second part of the Tungsten channel lets you apply one of the corresponding tungsten effects (inertia and intensity) to the currently set mixed color or currently selected color temperature on the CTC channel.

Note: The Tungsten simulation channel affects the entire fixture. Setting the Tungsten channel to a specific value will affect the output of the Main module <u>and</u> Sub module.

Shutter

The fixture's shutter channel offers continuous blackout, continuous open and a range of intensity effects.

Depending on the selected Sub Module Mode, the shutter channel of the Main module channel group acts as either a master shutter or as the shutter channel of the Main module independently of the Sub module.

The following shutter effects are available:

- Single flash performs exactly one single flash with each value change within this DMX value slot.
- **Pulse** dims up and down smoothly with the same fade-in and fade-out times. Speed can be adjusted from slow to fast.
- **Pulse open** fades in and then snaps to blackout. Speed can be adjusted from slow to fast.
- **Pulse close** fades out and then snaps to full. Speed can be adjusted from slow to fast.

- **Strobe double flash** provides a quick double flash. Speed can be adjusted from slow to fast.
- **Strobe pixel random** (only available when the fixture is set to a DMX mode with individual pixel control) strobes individual pixels at random to give a kind of sparkling effect. Speed can be adjusted from slow to fast.
- **Strobe random** strobes all of one fixture's pixels together at random intervals, allowing a random strobe between multiple fixtures. Speed can be adjusted from slow to fast. Note that the random effect across multiple fixtures really is random!
- **Strobe** strobes all of one fixture's pixels together and also perfectly synchronizes the strobe in multiple fixtures so that all the fixtures flash at exactly the same time. Speed can be adjusted from slow to fast.

Note: Depending on the selected Sub Module Mode, the dimmer and shutter channels of the Sub modules can operate independently of or subordinately to the dimmer and shutter channels of the Main module.

Dimmer

The electronic dimming effect provides smooth 16-bit dimming of the Main module and Sub module. Three dimming curves with different dimming characteristics are available. See 'Dimming curves' on page 19.

Pattern control

The impression X5 IP Bar 1000 offers a wide range of static and dynamic preprogrammed FX patterns on the Sub modules. The Sub module color control channels define the color of the pattern effects.

A static pattern is a fixed pattern with only one pattern step. This allows you a very quick selection of a non-dynamic effect. It has active and inactive pixels. Each active pixel shows the selected pattern color while each inactive pixel is fully transparent.

A dynamic pattern is a sequence of multiple pattern steps and has active and inactive pixels. Each active pixel shows the selected pattern color while each inactive pixel is fully transparent. You can set pattern steps to automatically change continuously (Pattern Speed) or you can directly select pattern steps (Pattern Index).

Note: The Mix Priority channel lets you decide how the output of the Main module and the Sub module (pattern or pixel mapping) should be merged.

Pattern selection

The pattern selection channel offers a choice of 59 static patterns, 50 dynamic patterns and 11 special patterns. The dynamic patterns offer multiple pattern steps for individual step selection or continuous pattern step chasers.

Pattern 0 (DMX 000) is the idle pattern and just sets all pixels to active.

The Random Pixel FX pattern at the end of the Pattern Select channel randomly selects pixels to create an attractive sparkle effect.

Pattern speed/index

As a dynamic pattern is a sequence of multiple pattern steps, you can select either:

- an automatic clockwise or counterclockwise continuous run-through of the pattern steps with different speeds (dynamic speed control = DMX values 002 ... 127), or
- one of the available specific pattern steps (static indexing = DMX values 128 ... 255).

Note: Bear in mind that different patterns can have a different number of pattern steps. This can affect synchronization between fixtures, for example, if you run different patterns in multiple fixtures.

Pattern step crossfading

The Pattern Step Crossfading channel lets you choose how one step in a pattern should change into the next step. This change can be a snap, a normal crossfade or a fade with tail (quick fade in and variable long fade out).

Pattern transition

The Pattern Transition channel lets you choose how Pattern A should change into Pattern B. This change can be a snap, a soft crossfade, a Fade Over Blackout (FOB) or Fade Over Full (FOF).

Fixture total number and fixture position

The Fixture Total Number (or Fixture Quantity) and Fixture Position channels let you set up FX pattern chases and synchronized pattern action in multiple fixtures when you activate dynamic FX. The impression X5 IP Bar 1000 can manage patterns in fixture groups containing up to 255 fixtures.

The Fixture Total Number channel lets you define the total number of fixtures in the fixture group that the pattern should run on.

The Fixture Position channel lets you define the fixture's position in the fixture group.

Special/Control DMX channel

The Special/Control DMX channel lets you change fixture settings and perform a fixture reset from the control desk (a possibility that can be very useful during a show or for a specific scene). To apply a command on the Special/Control channel, you must hold the command for the time indicated in the DMX channel index section at the end of this user manual.

To trigger a reset using the Special/Control channel, you must send the DMX value for this function for 3 seconds. If you want to trigger an additional reset using the Special/Control channel, you must first move away from the Reset DMX value and then return to this value. This requirement to change DMX values eliminates the risk of the fixture entering an unwanted Reset loop if it is patched wrongly.

Note: Most of the fixture settings available in the fixture's control menus or on the Special/Control DMX channel are also available via RDM.

4. Fixture Settings

The settings described in this chapter let you customize the impression X5 IP Bar 1000. Settings can be available in the control panel, via DMX and/or via RDM.

Color Mix modes

The Color Mix Mode setting offers three different options for color mixing:

RGB Mode

RGB Mode mixes color of the main and sub module(s) using Red, Green and Blue channels. The Lime LED is mixed automatically using the fixture's internal GLP iQ.Gamut algorithm.

RGB Mode offers a clean default white light at open which is considered to be the white point (RGB at 100%).

When the **Color Mix Mode** is set to **RGB**, the different DMX Modes have the following functionality:

- Mode 1 Basic
 - Main Layer: RGB control of all pixels as one group with Lime mixed automatically. Lime Channel has no function.
- Mode 2 Normal
 - Main Layer: RGB control of all pixels as one group with Lime mixed automatically. Lime Channel has no function.
 - Sub Layer: RGB control of all pixels as one group with Lime mixed automatically.
- Mode 3 Segment
 - Main Layer: RGB control of all pixels as one group with Lime mixed automatically. Lime Channel has no function.
 - Sub Layer: RGB control of each segment with Lime mixed automatically.
- Mode 4 Multipix
 - Main Layer: RGB control of all pixels as one group with Lime mixed automatically. Lime Channel is dead.
 - Sub Layer: RGB control of each pixel with Lime mixed automatically.
- Mode 5 Multipix Compressed RGB
 - RGB control of each pixel with Lime mixed automatically.
- Mode 6 Multipix Compressed RGBL
 - RGBL control of each pixel.

RGBL Mode

RGBL Mode mixes color of the main module using Red, Green, Blue and Lime channels. The colors of the Sub module(s) are mixed with RGB only - always without Lime. The color gamut is still calibrated to the impression X5 range, but the white point (open) is not adjusted to the black body line and will show a white that is mixed using 100% RGBL.

Note: The **HO** and **HQ** CQC options are not available in RGBL Mode.

When the **Color Mix Mode** is set to **RGBL**, the different DMX Modes have the following functionality:

- Mode 1 Basic
 - Main Layer: RGBL control of all pixels as one group with individual Lime control.
- Mode 2 Normal
 - Main Layer: RGBL control of all pixels as one group with individual Lime control.
 - Sub Layer: RGB control of all pixels as one group without automatically mixed Lime. Lime is always 0%.
- Mode 3 Segment
 - Main Layer: RGBL control of all pixels as one group with individual Lime control.
 - Sub Layer: RGB control of each segment without automatically mixed Lime.
 Lime is always 0%.
- Mode 4 Multipix
 - Main Layer: RGBL control of all pixels as one group with individual Lime control.
 - Sub Layer: RGB control of each pixel without automatically mixed Lime. Lime is always 0%.
- Mode 5 Multipix Compressed RGB
 - RGB control of each pixel with Lime mixed automatically.
- Mode 6 Multipix Compressed RGBL
 - RGBL control of each pixel.

x:y Mode

x;y Mode lets you send x;y color coordinates to the fixture via DMX. The internal color algorithm mixes the four LED colors perfectly to match the x:y color coordinates.

In x:y Mode, white point setting is disabled. CTC channel values overwrite x;y values.

When the **Color Mix Mode** is set to **x:y**, the different DMX Modes have the following functionality:

- Mode 1 Basic
 - Main Layer: x;y control of all pixels as one group
- Mode 2 Normal
 - Main Layer: x;y control of all pixels as one group.
 - Sub Layer: RGB control of all pixels as one group with automatically mixed Lime.
- Mode 3 Segment
 - Main Layer: x;y control of all pixels as one group.
 - Sub Layer: RGB control of each segment with automatically mixed Lime.
- Mode 4 Multipix
 - Main Layer: x;y control of all pixels as one group
 - Sub Layer: RGB control of each pixel with automatically mixed Lime.

- Mode 5 Multipix Compressed RGB
 - RGB control of each pixel with automatically mixed Lime.
- Mode 6 Multipix Compressed RGBL
 - RGBL control of each pixel.

White point

The white point is the default white that is obtained when the shutter is opened. The impression X5 IP Bar 1000 offers a choice of fixed white points in RGB Color Mix Mode, allowing convenient use in different environments. The following fixed white points (color temperatures) are available:

- 8000 K (effect light)
- 6500 K (daylight default)
- **5600 K** (TV and studio)
- 4200 K (CDM)
- 3200 K (tungsten)

If a fixed white point is enabled, the fixture mixes colors with reference to it. GLP iQ.Gamut navigates through the color space using the preferred Color Mode color mixing method.

Note: Fixed white point settings are only valid for RGB mode using the iQ.Gamut FULL. If any of the other defined color gamuts is selected, the defined white point of the selected color gamut is applied.

iQ.Gamut

iQ.Gamut is a new LED calibration technology from GLP that defines the color gamut for the color mixing channels. You can select one of a range of calibrated iQ.Gamuts for the fixture to work within. This feature can be useful if you want to reproduce correct colors or avoid TV camera clipping. The iQ.Gamut setting will only affect the color mix if the fixture is in **RGB** Color Mix Mode. In all other Color Mix modes this setting has no effect.

The following iQ.Gamut settings are available:

- **FULL** (default) Color mixing is calibrated to the impression X5 color gamut and referenced to the selected fixed white point. This setting gives the best results with applications where deep saturated colors are needed.
- Rec.2020 Color mixing is matched to the defined Rec.2020 gamut including its
 white point. This setting gives best results for UHD TV applications and avoids color
 clipping.
- **Rec.709** Color mixing is matched to the defined Rec.709 gamut including its white point. This setting gives best results for HD TV applications and avoids color clipping.
- DCI P3.6 Color mixing is matched to the defined DCI P3.6 gamut including its white point.

Dimming curves

The electronic dimming effect provides smooth 16-bit dimming of the Main module and Sub modules. The following three dimming curves are available:

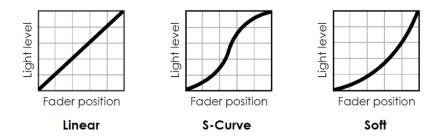


Figure 2. Dimming curves

- The **Linear** setting gives a dimming curve that the eye perceives as linear.
- The **S-Curve** setting gives finer control at lower light levels and at higher light levels, with coarser control at medium light levels.
- The **Soft** setting gives finer control at lower light levels, where the eye is most sensitive to changes in light intensity, and coarser control at higher light levels.

Note: Depending on the selected Subfixture Mode, the dimmer and shutter channels of the Sub modules can operate independently of or subordinately to the dimmer and shutter channels of the Main module.

Fan modes

Five cooling fan modes let you give priority to lowest fan noise or most powerful cooling:

- Regulated mode gives priority to light output and only operates fans as necessary. If
 the fixture is blacked out, fans switch off after some seconds. Only the fans that are
 necessary operate, and they run at minimum speed. When light output intensity is
 increased, temperature regulation increases fan speed to the level necessary to
 keep the fixture at optimum temperature.
 - If light output is set to maximum intensity but the fans can keep the fixture at optimum temperature, there is no regulation of light intensity. If the fixture begins to exceed optimum temperature and the fans are running at maximum speed, light intensity is limited until optimum temperature can be maintained.
- **High** mode sets the fixture to give maximum light output and suits operation in high ambient temperatures. Fans are set to constant operation at high speed. Light output intensity is limited smoothly if it becomes necessary in order to keep fixture temperature at optimum level.
 - You can also use **High** mode to cool down a fixture quickly after a period of operation or to help remove dust from cooling fans.
- **Medium** mode sets fans to constant operation at medium speed. Light output intensity is reduced to a level where it will normally remain constant at ambient temperatures of up to 45° C (113° F). Intensity is smoothly limited further if it becomes necessary in order to keep fixture temperature at optimum level.

19

- **Low mode** sets fans to constant operation at low speed and is optimized for minimum noise. Light output intensity is reduced to a level where it will normally remain constant at ambient temperatures of up to 30° C (86° F). Intensity is smoothly limited further if it becomes necessary in order to keep fixture temperature at optimum level.
- Minimum mode operates as follows:
 - If the fixture is at blackout, all unnecessary fans are shut down completely and only fans that are absolutely necessary remain active. These fans operate at low speed.
 - As soon as the fixture emits light, other necessary fans may start but will stay at minimum speed. Light output is limited.

Note: In all fan modes, if fixture temperature reaches a dangerous level, the LEDs are shut down for a period until the fans have brought the temperature down to a safe level.

Sub module mode / Sub fixture mode

The impression X5 IP Bar 1000 offers two options for controlling the Main module and Sub modules:

- Normal In this mode, all Sub module channels are subordinate to the Main module channel group. This means that the intensity and shutter of the Main module act as master intensity and master shutter for the whole fixture.
- **Independent** In this mode, the Sub module channel group can be controlled independently of the Main module channel group and acts as an independent fixture.

Note that no matter which Sub module mode setting you select:

- The **Mix Priority** channel is still active and will affect how the two dependent or independent fixtures are mixed.
- Some of the general color management channels of the Main module such as CTC, CQC, M/G-Shift and Tungsten simulation will still affect the Sub module.

Performance modes

You can select between three different settings for the movement speed of the fixture's tilt movement and zoom effect:

- **Normal** sets movement to give an optimum balance between speed, quietness and smoothness. **Normal** is the default setting.
- **Fast** sets movement to maximum speed. This setting gives very fast movement but can result in higher noise levels.
- **Smooth** optimizes the smoothness of the effects and gives lowest-noise performance. This setting gives extremely low noise and smooth performance, but movement will be slower than in **Normal** mode.

PWM frequency

This setting lets you select between different LED PWM frequencies for different applications and adjust frequencies to give the best results at different camera shutter frequencies. Changing the PWM frequency can improve dimming performance or help avoid flicker and beat frequencies in video images.

The following PWM settings are available:

- Low PWM frequency is fixed at a lower level, giving best dimming results.
- **Optimum** (default) PWM frequency is set to a level which offers a good compromise between best dimming results and avoiding flicker.
- **High1** PWM frequency is set to a higher level.
- **High2** PWM frequency is set to a higher level than High 1.
- Max PWM frequency is set to the highest possible level. Use this setting for slow
 motion video or high speed camera applications. Dimming resolution at this setting
 is not as good as the other PWM settings.

Note: A higher PWM frequency may affect dimming performance. The PWM frequency setting is stored in the fixture and is not affected by cycling power off and on. However, it will be affected if you use the Factory Defaults command in the control menus. As a rule, you should set all the fixtures in an installation to the same PWM frequency in order to ensure the same performance.

Pixel mirror

The **Pixel mirror** setting lets you flip the fixture's pixel layout:

- Off gives the standard pixel layout (see 'Pixel layout' on page 38). Pixel 01 is at the Power and DMX THRU connectors end of the fixture and pixel 18 is at the Power and DMX IN connectors end of the fixture.
- y-mirror flips the pixel layout over the y-axis. Pixel 18 is at the Power and DMX THRU
 connectors end of the fixture and pixel 01 is at the Power and DMX IN connectors
 end of the fixture.

No signal

The **No signal** settings let you manage how the fixture behaves if no DMX signal is present (if the fixture is being controlled by DMX but the DMX signal stops, or if you apply power to the fixture when no DMX signal is present):

- **Blackout** sets the fixture to black out whenever it is not receiving a DMX signal. This is the default setting.
- Hold sets the fixture to continue using the last DMX values it received.
- **Scene (Stand-alone)** sets the fixture to play its stored stand-alone scene (see **Capture DMX Values** below) when the fixture is not receiving a DMX signal. If no stand-alone scene is stored in memory, the fixture will black out.

If the fixture is set to **Scene (Stand-alone)** and if a stand-alone scene has been stored in its memory using the **Capture DMX Values** command, it will display its stand-alone scene at all times when it is powered on but not receiving a DMX signal. You can therefore use this setting if you want fixtures to automatically start stand-alone operation when you apply power to them.

Capture DMX Values takes a snapshot of the DMX values that are currently being
received and stores them in the fixture's memory as its captured scene. The fixture
will display this scene if it is set to Scene (Stand-alone) (see above) and is not
receiving a DMX signal.

Tilt invert

Increasing the tilt DMX value moves the head from its home position towards the front of the fixture.

Changing the Tilt invert setting to ON inverts the tilt direction so that increasing the tilt value turns the head towards the back of the fixture.

Position feedback

Tilt auto-correction (position feedback) is normally enabled (ON). Changing this setting to OFF will disable the position feedback and auto-correction. If you need to return tilt to its correct position, you must perform a reset.

Tilt disable

Tilt disable is normally OFF. Changing the Tilt disable setting to "Current disable" deactivates tilt by disabling the tilt motor current.

Note: When changing from ON back to OFF to re-enable tilt movement, you must carry out a reset before you can operate tilt normally.

Display Mode

Gives different behavior options for the display in the fixture's control panel. This can be helpful in case of errors or during service operations. Three settings are available:

- **Auto** (default): the display automatically switches off after a few seconds if the fixture is receiving a valid control signal and has not detected an error. If the fixture is not receiving a valid control signal, the display will flash. If the fixture has detected an error, the display remains constantly on and shows the error.
- **On**: The display stays on constantly. This setting can be useful if you are configuring or servicing the fixture.
- **Off**: The display will automatically switch off after a few seconds even if the fixture is not receiving a valid control signal or if it has detected an error. Pressing any button turns on the display again.

Display Orientation

Lets you select **Normal**, **Upside-down** or **Auto** control panel display orientation.

If **Display Orientation** is set to **Auto**, changing the display orientation by pressing UP and DOWN at the same time will only change the display orientation until the next power cycle.

Hibernation

Lets you put the fixture into energy-saving mode and disables all electronic components apart from the DMX receiving module.

You can take the fixture out of hibernation mode with a power off/on cycle, via RDM or using the Special / Control DMX channel. If you do this, the fixture will perform a fixture reset before returning to normal operation.

Load User Settings

Lets you load different custom fixture configurations or return the fixture to the default fixture settings.

To save a custom setting preset from 1 to 3, see Service \rightarrow Advanced \rightarrow Save_Settings.

- Load User Settings 1 to 3 loads one of three specific custom fixture settings. You
 must confirm the function for 3 seconds before the new settings are loaded (see
 Fixture Settings → Load User Settings).
- Save User Settings 1 to 3 saves the current fixture settings as a set of user settings.
 You must confirm the function for 2 seconds in order to save the settings as one of the three custom settings presets (see Service → Advanced → Save User Settings).

Note: The **Load User Setting Presets** and **Load User Setting Defaults** commands will only affect settings in the **Fixture Settings** group and will not affect DMX Address, Control Mode, Protocol Type, IP Settings, etc. This helps avoid loss of communication with the controller.

Information

The **Information** submenu provides readouts of all relevant information such as the error list if any errors have been detected, the fixture's serial number, firmware version, device info, device hours counter, power cycles counter, DMX input monitor, signal quality etc.

Manual Control

This submenu gives different options for resetting the fixture manually. It can be helpful for service or stand-alone issues.

- **Reset All**: Performs a full fixture reset to initialize all features and effects.
- **Reset Tilt**: Resets tilt only to initialize the tilt position.
- **Reset Head**: Resets all the features in the head.

Manual DMX

Gives individual control of the fixture using the fixture user interface. The menu timeout function is disabled as long this menu is open.

- Manual Control: Manually sets a DMX value for each function.
- Reset Manual values: Resets all manual control values to default.

External DMX values will always have higher priority than manual control commands. Disconnect the fixture from the data source when using manual control.

Note: When entering manual control, be prepared for the fixture to start moving.

Service

The **Service** menu is split into two levels: **Service** and **Service Advanced**. The **Service Advanced** level is for trained technicians only. Read the information below carefully before entering this level.

The Service menu contains the following items:

- **Live Diagnostic**: Calls up an overview of all main fixture information, signal quality and settings. This can be helpful while troubleshooting or talking to GLP Service.
- **iQ.Service Connect**: Wakes up the integrated GLP iQ.Mesh Module for 5 minutes and enables connectivity to the GLP iQ.Service App.
- **Test All**: Runs a test sequence of all LEDs for a quick test of the fixture. Press BACK to stop the test sequence.
- **Test Tilt**: Runs a test sequence of tilt movement only. Press BACK to stop the test sequence.
- **Test LED**: Runs a test sequence of the LED pixel only. Press BACK to stop the test sequence.
- Test Zoom: Runs a test sequence of Zoom functionality only. Press BACK to stop the
 test sequence.
- Test Fans (Auto): Starts a fan self-test. Tries to detect fan errors, clears any current errors if successful.
- **Test Fans (Manual)**: Tests fans one by one manually.
- Test Encoders: Auto test for all encoders.

Advanced Service

The **Advanced Service** level is for trained technicians only. Read the information below carefully before entering this level. You must confirm by pressing and holding ENTER for 3 seconds before you can enter this level.

The **Advanced Service** level contains the following items:

• **Service Mode**: Disables tilt and all display timeouts to make servicing the fixture head easier. This mode is automatically disabled after a power cycle.

- **Job Offset**: Lets you set +/- offsets on mechanical effects. Custom job offsets let you adjust fixtures in multiple installations (to compensate for the different positions of fixtures in a rig, for example).
 - Any custom job offsets that you create here will not affect the fixture's effect calibration.
 - All custom job offsets created here are deleted if you apply a **Load Factory Defaults** command.
- **Reset Counters**: Resets the different resettable fixture counters.
 - Device counters are not reset by a Load Factory Backup command.
- Save Settings: Lets you save the current fixture settings to one of the three user settings presets. You can load a user settings preset that you have saved with a Load User Settings command (see Fixture Settings → Load User Settings). The default fixture preset cannot be changed.
 - This command only saves fixture settings (Fan Mode, Color Mix etc.). It does not save fixture configuration information such as DMX address and DMX mode.
- **Firmware Push (Fixture2Fixture)**: Pushes the fixture's firmware (flash storage) to all other fixtures of the same type via the DMX link.
 - **Important!** The impression X5 IP Bar 1000 series firmware is fully compatible with all impression X5 series fixtures. This means that a firmware push carried out by an impression X5 IP Bar 1000 will also push its firmware to other impression X5 fixtures such as impression X5, impression X5 Compact, impression X5 Bar 1000 etc.

Load Factory Defaults

Reloads all factory defaults over the entire fixture and brings the fixture into standard show condition.

You must confirm the function for 3 seconds before the default settings are loaded.

Important! The factory default settings that are reloaded with this command include all data and network configuration parameters such as DMX start address, IP configuration etc. You may therefore lose communication with your controller.

The Load Factory Defaults command does not affect device counters and calibration.

Factory Menu

Important! Do not enter the Factory Menu if you are not a trained service professional with service documentation or clear instructions from GLP Service. Read the user and service documentation carefully before entering this menu. In the Factory Menu you can apply critical settings which can damage the fixture.

The Factory Menu is a hidden menu for the manufacturer or professional service technicians only. This special menu allows fixture calibration and the adjustment of all mechanical features following the manufacturer's instructions.

To enable the Factory Menu, apply power to the fixture and press the ENTER and BACK buttons together while the pre-boot screen is being displayed. You can release the buttons as soon as FACTORY MODE appears in the black display. After doing this,

Factory Menu is visible as the last item in the main menu. The Factory Menu will remain available until the next power cycle. While the Factory Menu is enabled, all display timeouts are disabled to make working on the fixture easier and a Factory symbol is visible in the main screen.

Control panel



Warning! DMX control is disabled when the control menus are active. Be prepared for the head to move as soon as you exit the control menus.

The control panel and backlit graphic LCD display with self-charging battery allow you to change fixture settings, view readouts and use utilities quickly and intuitively, even when the fixture is disconnected from power.

To allow comfortable use of the control panel, tilt is automatically disabled for a few seconds if you press any button on the control panel. Tilt remains disabled for as long you are working in the control panel. If no button is pressed for a few seconds, head movement is re-enabled with tilt correction applied.

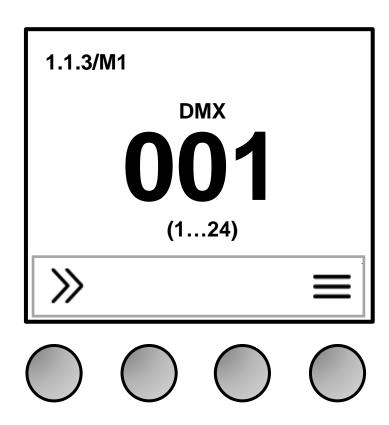


Figure 3. Default information screen

Default information screen

When power is applied, the fixture performs a reset. After the reset has completed, the default information screen appears in the control panel display on the side of the yoke.

At any other time, you can press any key to unlock the control panel. Doing this also calls up the default information screen in the control panel display.

See Figure 3. The top line of the default information screen consists of, from left to right:

- Main CPU firmware version
- DMX Mode

The center of the screen shows the following information:

- Signal source.
- Fixture's current DMX address in large characters. If the fixture's self-diagnosis system detects an error, the fixture will flash an error message alternately with the DMX address. This lets you see the DMX address and error message at a distance from the fixture.
- If the fixture detects a valid, active network at one of the fixture's etherCON ports, the default screen will show a network icon to the left or right of the DMX address:
 - Icon on left = data at Port A (on left of fixture when facing control panel)
 - Icon on right = data at Port B (on right of fixture when facing control panel)

The fixture displays network speed below the network icon.

If the fixture does not detect a network at one of the ports, it displays NO LINK instead of the network icon for that port.

 Below the current DMX address, the fixture displays in smaller characters the DMX channels that the fixture is currently using.

In the example shown in Figure 3:

- The fixture is running CPU software version 1.1.3
- The fixture is set to DMX Mode 1
- The fixture is set to receive data via DMX
- The fixture's DMX start address is 001
- The fixture is using DMX channels 1 to 24.

Using the control panel

The four control panel buttons under the display have the following functions. In the main screen:



QUICK MENU - Activates the Quick Menu



UP/DOWN - Press three times to open the live diagnostic tool



MENU – Activates the control panel if it is in sleep mode, then opens the main menu

When navigating through the menus:



BACK - Goes back one level towards the top of the menu



UP – Scrolls up or increments a number



DOWN - Scrolls down or decreases a number



ENTER - Confirms a setting or implements a command

At any time:



UP and DOWN at the same time – Temporarily rotates the display 180°

Control button shortcuts

Battery Eco Mode (available in Battery Mode only)

When the fixture is running on battery power, holding MENU and ENTER together for 10 seconds activates Battery Eco Mode. This switches off the display completely to avoid any unwanted discharge of the battery and can be very useful when a fixture is put into long-term storage.

Live Diagnostics

Pressing UP or DOWN three times calls up an overview of all main fixture information, signal quality and settings. This can be useful if you are troubleshooting or if you are in contact with GLP Service.

Toggle Display Orientation

Pressing and releasing UP and DOWN together rotates the display through 180°.

Note: If Display Orientation is set to **Auto**, changing the display orientation by pressing UP and DOWN at the same time will only change the display orientation until the next power cycle. To change the display orientation permanently, go to **Fixture Settings > Display Orientation** in the control panel menus.

Error Messages

If the fixture detects an error, it displays an error message in the display. The Error is 'sticky' and will continue to be shown in the display until the next power cycle or reset. To get details of the error message, follow the information in the display. These details are important if you talk to GLP service.

Loss of DMX signal

The display flashes if the DMX signal is lost (the fixture will then behave according to its No Signal setting – see 'No signal' on page 21).

Service and maintenance

See the separate *impression X5 IP Bar 1000 Quick Start and Safety Manual* supplied with the fixture and available for download from www.glp.de for information on service and maintenance.

6. Setting up the control protocol

The impression X5 IP Bar 1000 can be controlled via:

- USITT512 DMX over a standard DMX cable link using the fixture's 5-pin XLR connectors,
- GLP's wireless iQ.Mesh technology.
- LumenRadio CRMX (supplied). The integrated GLP FPO (Flexible Protocol Option)
 port allows the installation of an optional control protocol module. The impression
 X5 IP Bar 1000 is supplied with a LumenRadio CRMX module installed as standard.
 Your GLP supplier can give you details of other control protocol modules that may
 be available.

This section explains how to configure the fixture to use one of these control data protocols.

Note: The control protocol settings are not affected if you apply a **Fixture Settings > Load User Settings > Setting Defaults** command in the fixture's control panel, but they are returned to factory defaults if you apply a **Load Factory Defaults** command in the main menu.

DMX

The fixture is set up for control via a standard DMX cable link by default.

If the control data protocol has been changed and you want to return to DMX control over a standard DMX cable link, open the menus in the fixture's control panel and make the following adjustments:

- 1. In the main menu in the fixture's control panel, open **DMX Address** and give the fixture a suitable DMX address.
- 2. In the **Protocol Setup** → **Data In** menu, set the control protocol to **DMX**.

iQ.Mesh

If you want to control the fixture via GLP iQ.Mesh:

- 1. Open the menus in the fixture's control panel.
- 2. In the **Protocol Setup** -> **Data In** menu, set the control protocol to **iQ.Mesh**.

LumenRadio CRMX

A LumenRadio CRMX module is installed as standard at the impression X5 IP Bar 1000's FPO port when the fixture is supplied.

If you want to control the fixture via LumenRadio CRMX, open the menus in the fixture's control panel and make the following adjustments:

- 1. Open the menus in the fixture's control panel.
- 2. In the **Protocol Setup** → **Data In** menu, set the control protocol to **CRMX**.

7. Control menus

Quick menu

The control panel's Quick Menu gives you quick access to the most frequently used commands. To open the Quick Menu, press the left-hand control button marked >> when the display is showing the default information screen.

The Quick Menu contains the following items:

Menus Notes

Reset All			Resets the entire fixture (takes a few seconds).
Live Diagnostic			Calls up overview of all main fixture information, signal quality and settings.
iQ.Service Connect >>>Connect<<<			Enables connectivity to the GLP iQ.Service App for 5 minutes.
	User Setting Preset 1	>>>Confirm<<<	
	User Setting Preset 2	>>>Confirm<<<	Loads custom user settings
Load User Settings	User Setting Preset 3	>>>Confirm<<<	
	Setting Defaults	>>>Confirm<<<	Returns fixture to default settings (not including DMX address, protocol type, Ethernet / CRMX configuration, user offsets, user presets and counters).
Load Factory Defaults (!)	Displays Message: Fixture may lose connection to controller >>>Confirm<<<		Restores all factory default settings (including DMX address, protocol type, Ethernet / CRMX configuration, user offsets and user presets). Important! The fixture may lose contact with the controller!

Main menu

The following menus and commands are available in the impression X5 IP Bar 1000 control panel.

Menus Notes

DMX Address		
001 -512		Set fixture's DMX start address. Highest possible address depends on control mode.
Control Mode)	
M1 Basic		
M2 Normal		
M3 Segment		Set fixture's DMX control
M4 Multipix A	dvanced	mode.
M5 Multipix C	ompressed RGB	
M6 Multipix C	ompressed RGBL	
Protocol Setu	р	<u> </u>
	DMX	Control via DMX protocol
	iQ.Mesh	Control via GLP iQ.Mesh
Data In	CRMX	Control via CRMX (only available if CRMX module is installed at fixture's FPO port)
	iQ.Mesh Unlink	Unlink from GLP iQ.Mesh link
Linking options	CRMX (FPO) Unlink	Unlink from CRMX (only available if CRMX module is installed at fixture's FPO port)
Fixture Setting	gs	
Calandin	RGB	Direct RGB control, Lime added automatically
Color Mix Mode	RGBL	Direct RGBL control
	х;у	x:y color co-ordinate control
	8000 K	
	6500 K	Set fixture white point
White Point	5600 K	when RGB is at 100%
	4200 K	(RGB Color Mix Mode only)
	3200 K	
iQ.Gamut	FULL	Maximum color gamut
	Rec.2020	Color space defined to Rec.2020 Gamut (RGB Color Mix Mode only)
	Rec.709	Color space defined to Rec.709 Gamut (RGB Color Mix Mode only)
	DCI P3.65	Color space defined to DCI P3.65 Gamut (RGB Color Mix Mode only)

	Linear		Linear dimming curve
Dimmer	Soft	Soft (square law) dimming	
Curve	S-Curve	curve Finer dimming control at low and high intensity	
	Regulated	Fan speed temperature- regulated	
	High		Fan speed constant high
Fan Mode	Medium		Fan speed constant medium
	Low		Fan speed constant low
	Minimum		All fans off or at minimum speed
Subfixture Mode	Normal	Main module's dimmer and shutter channels act as global dimmer/shutter and affect Sub module output	
	Independent		Sub module is independent of Main module
	Fast		Mechanical effects speed
Performance	Normal	optimized for speed Mechanical effects speed balanced for speed and smoothness	
	Smooth	Mechanical effects speed limited for optimized smoothness and low noise	
	Low (L)	Optimum fixed frequency for best dimming results at approx. 3000Hz	
PWM	Optimal (0)	Optimum dynamic frequency for best performance	
Frequency	High 1 (H1)	Fixed frequency at approx. 4800 Hz	
	High 2 (H2)	Fixed frequency at approx. 9600 Hz	
	Max (M)	Highest possible fixed Frequency at approx. 25 kHz	
Pixel Mirror	Off		Normal pixel layout
1 1201 14111101	Mirror Y		Pixels mirrored over y-axis
		Blackout	Fixture blacks out if no DMX signal received
No Signal	No Signal Mode	Hold	Fixture continues to display current effect if no DMX signal received
		Scene	Plays the stored captured scene (see next menu item) if no DMX signal received
	Capture DMX Values	>>>Confirm<<<	Captures current scene and stores it for use in No Signal Mode → Scene
Tilt Invert	OFF	Reverse direction of tilt	
IIII II IV GIT	ON	movement	

Position	OFF			Enable/disable /tilt
feedback	ON		position correction	
Tilt Disable OFF				Disables tilt motor
IIII DISGOIC	Current Disc			
	Auto		Display dims after a short period of inactivity if no errors and valid DMX signal	
Display Mode	On			Display constantly on
	Off			Display dims even if there
	Auto			are errors / no DMX signal Display automatically inverts to match installation position
Display Orientation	Normal			Display normal (for use when fixture is standing)
	Flip		Display inverted (for use when fixture is flown head-down)	
Hibernation	ON		Fixture enters energy saving mode, all electronics except DMX receiver are disabled. Cycling power off and on exits hibernation.	
		User Setting Preset 1	>>> Confirm<<<	A
		User Setting Preset 2	>>> Confirm<<<	Apply a user preset to fixture settings
		User Setting Preset 3	>>> Confirm<<<	
Load User Settings		Setting Defaults	>>> Confirm<<<	Return fixture to default settings (not including DMX address, protocol type, Ethernet / CRMX configuration, user offsets, user presets and counters)
Information				
Live diagnostic	C		Shows overview of fixture information	
Show errors				Shows any stored errors
Show tempero	ature			Shows fixture temperature
Show fan statu	JS			Shows current cooling fan status
Show controlle	ers info		Shows controllers info	
Show iQ.Mesh	status	Shows current GLP iQ.Mesh status		
Show LED calibration				Shows LED calibration information
Show fixture counters				Shows total device hours (non-resettable), resettable device hours, total power cycles (non-resettable), resettable power cycles, resettable air filter hours
Show DMX input				Shows DMX values being received
Show DMX info				Shows info about any lost DMX packages

Manual Contro	ol				
Reset All				Reset all effects	
Reset Tilt		Reset tilt only			
Reset Head				Reset all effects except tilt	
	Tilt		001 - 128 - 255		
Manual DMX	Intensity		000 - 255		
Warning! Scroll through all effects Fixture will				Manually control all effects	
start moving	Blue - All Pixel		000 - 255		
_	Lime - All Pixel		000 - 255		
Press Enter	Reset Manual Values		Confirm for 3 seconds (press Enter)	Reset all manually entered DMX values to zero	
Service					
Live diagnostic			Shows overview of fixture information		
iQ.Service Cor	nnect	>>> Co	onnect <<<	Enables connectivity to the GLP iQ.Service app.	
	Test All			Run test sequence of all effects including tilt. Stop with BACK.	
	Test Tilt			Run test sequence of tilt only. Stop with BACK.	
	Test LED			Run test sequence of all LEDs. Stop with BACK.	
Tests	Test Zoom			Run test sequence of zoom effect. Stop with BACK.	
	Test Fans (Auto)			Run fan self-test. Tries to detect fan errors, clears if successful.	
	Test Fans (Manual)			Manually test fans one by one	
	Test Encoders			Auto test for all encoders	

		OFF		Normal operation
	Service Mode	ON		Disable tilt and display timeouts (exit by cycling power off and on.)
	Job offsets	Tilt Zoom		Create custom job offsets in home positions of all effects. Default offset = 0 Note: This function is not fixture calibration!
Advanced		Lamp Hours	Confirm 2 seconds	
(Press and hold for 3	Reset counters	Service Timer	Confirm 2 seconds	Reset to zero
secs.)		Air filter	Confirm 2 seconds	
		User Setting Preset 1	Confirm 2 seconds	Saves current fixture
	Save User Settings	User Setting Preset 2	Confirm 2 seconds	settings as user settings preset
		User Setting Preset 3	Confirm 2 seconds	preser
	Firmware push (Fixture2fixture)	>>> Confirm <<<		Push fixture's firmware to all other fixtures of the same type over the DMX link
Load factory	defaults			
>>>Confirm<<	<<			Reloads all factory default settings and default fixture configuration settings. Important! Controller may lose connection to fixture!

Default settings are written in **BOLD type**

8. Error messages

When restarting the fixture or sending a RESET command, the fixture performs an initialization process to test all functions and sensors. The fixture also continuously checks itself for correct operation.

If an error is detected, the fixture display shows the message **ERROR**.


- Pressing X ignores the error message and exits the error display.
- Pressing

 shows information about the error.

Note: Make a note of any error message displayed. You may need these details for error diagnosis. Please be ready to give them to GLP Service if necessary.

Certain critical error messages are permanently stored in the display. In this case, please contact your GLP service agent.

9. Pixel layout



The impression X5 IP Bar 1000 pixels are located as shown above, seen from the front of the fixture with tilt at >50% and **Pixel mirror** \rightarrow **y-mirror** set to **Off**.

You can mirror the pixels over the y axis (inverting the order of the pixels so that they run from pixel 18 on the left to pixel 1 on the right in the illustration above) if you set **Pixel mirror** to **y-mirror** in the **Fixture Settings** options available in the fixture's control panel, on the Control/Settings DMX channel or via RDM.

10. DMX control modes overview

The following DMX control modes are available in the impression X5 IP Bar 1000. DMX channels from 1 to 7 have the same functionality in all the DMX control modes.

DMX Mode 1: Basic

20 DMX Channels

Basic DMX Mode gives control of the fixture's main functions. Tilt, dimming and the color mixing channels are available with 16-bit control resolution. A shutter channel gives direct change between open and blackout plus a range of intensity effects. Zoom is also available with 8-bit resolution. The Control/Settings channel lets you adjust fixture settings via DMX.

The color control channels offer color mixing using either [1] RGB, [2] RGBL or [3] x;y color gamut coordinates, depending on which of these three methods is active. You can select the color mixing method via DMX on the Control/Settings channel, via RDM or using the fixture's control panel. Additional color options channels include a color wheel with a wide range of color presets, a CTC channel, magenta/green shift adjustment and a tungsten simulation channel. The CQC channel lets you select if the fixture should give priority to color rendering or output intensity in its white output. This channel also offers an easy way of desaturating colors.

Mode 1 Basic					
		Tilt	2		
			3		
		Intensity	4		
		Shutter	5		
		Zoom	6		
		Control / Settings	7		
		[1] RGB – Red	8		
Z		[2] RGBL – Red [3] x;y – x	9		
ain		[1] RGB – Green	10		
Main module	1.1	[2] RGBL – Green	11		
duk		[3] x;y – y [1] RGB – Blue	12		
W		[2] RGBL – Blue	13		
		[3] x;y – not used [1] RGB – not used	14		
		[2] RGBL – Lime	15		
		[3] x;y – not used			
		Color wheel CTC (Color temperature control)	16 17		
		CQC (Color quality control)	18		
		M/G shift	19		
		Tungsten simulation	20		

DMX Mode 2: Normal (default)

33 DMX channels

Normal DMX Mode is split into a Main Module and a Sub Module.

The Main Module gives control of the main functions, as in **Basic** DMX Mode. Tilt, dimming and the color mixing channels have 16-bit control resolution. A shutter channel gives direct change between open and blackout plus a range of intensity effects. Zoom is also available with 8bit resolution. The Control/Settings channel lets you adjust fixture settings via DMX.

The color control channels in the Main Module offer color mixing using either [1] RGB, [2] RGBL or [3] x;y color gamut coordinates, depending on which of these three methods is active. You can select the color mixing method via DMX on the Control/Settings channel, via RDM or using the fixture's control panel. Additional color options channels include a color wheel with a wide range of color presets, a CTC channel, magenta/green shift adjustment and a tunasten simulation channel. The CQC channel lets you select if the fixture should give priority to color rendering or output intensity in its white output. This channel also offers an easy way of desaturating colors.

The Mix Priority channel defines how the output of the Main and Sub Module is merged or overlayed.

The **Sub Module** forms a second layer. The Sub Module channels provide intensity and shutter control, a powerful static and dynamic pattern effects engine with step crossfading and pattern transition options, plus RGB color control of all 18 pixels as one group.

Mode 2 **Normal**

		Tilt	1
			2
		Intensity	3
			4
		Shutter	5
		Zoom	6
		Control / Settings	7
		[1] RGB – Red	8
		[2] RGBL – Red	9
3		[3] x;y – x	
air		[1] RGB – Green	10
Main module	1.1	[2] RGBL – Green	11
od	1	[3] x;y – y [1] RGB – Blue	12
ule		[2] RGBL – Blue	
,		[3] x;y – not used	13
		[1] RGB – not used	14
		[2] RGBL – Lime	15
		[3] x;y – not used	
		Color wheel	16
		CTC (Color temperature control)	17
		CQC (Color quality control)	18
		M/G shift	19
		Tungsten simulation	20
		Mix priority	21

		Intensity	22 23
Sı		Shutter	24
ıb ı		Pattern selection	25
no		Pattern step / speed	26
Sub module (Layer 2)	1.2	Pattern step crossfading	27
e (.2	Pattern transition	28
La ₎		Fixture quantity	29
/er		Fixture number	30
2)		Red	31
		Green	32
		Blue	33

DMX Mode 3: Segments

48 DMX channels

Segment DMX Mode is split into a Main Module and a Sub Module.

The **Main Module** gives control of the main functions, as in **Basic** DMX Mode. Tilt, dimming and the color mixing channels have 16-bit control resolution. A shutter channel gives direct change between open and blackout plus a range of intensity effects. Zoom is also available with 8-bit resolution. The Control/Settings channel lets you adjust fixture settings via DMX.

The color control channels in the Main Module offer color mixing using either [1] RGB, [2] RGBL or [3] x;y color gamut coordinates, depending on which of these three methods is active. You can select the color mixing method via DMX on the Control/Settings channel, via RDM or using the fixture's control panel. Additional color options channels include a color wheel with a wide range of color presets, a CTC channel, magenta/green shift adjustment and a tungsten simulation channel. The CQC channel lets you select if the fixture should give priority to color rendering or output intensity in its white output. This channel also offers an easy way of desaturating colors.

The Mix Priority channel defines how the output of the Main and Sub Module is merged or overlayed.

The **Sub Module** forms a second layer. The Sub Module channels provide intensity and shutter control, a powerful static and dynamic pattern effects engine with step crossfading and pattern transition options, plus RGB color control of six pixel groups as segments.

Mode 3 Segment

		Tilt	1
		Tit	2
		Intensity	3
		micronity	4
		Shutter	5
		Zoom	6
		Control / Settings	7
		[1] RGB – Red	8
		[2] RGBL – Red [3] x;y – x	9
Main module	1.1	[1] RGB – Green	10
n r		[2] RGBL – Green	11
no		[3] x;y – y [1] RGB – Blue	
lub			12
е		[2] RGBL – Blue [3] x;y – not used	13
		[1] RGB – not used	14
		[2] RGBL – Lime	15
		[3] x;y – not used Color wheel	16
			17
		CTC (Color temperature control)	
		CQC (Color quality control)	18
		M/G shift	19
		Tungsten simulation	20
		Mix priority	21

	_		
		Intensity	22
		interiority	23
		Shutter	24
		Pattern selection	25
	1.2	Pattern step / speed	26
		Pattern step crossfading	27
		Pattern transition	28
		Fixture quantity	29
		Fixture number	30
(0		Red, segment 1 (pixels 01-03)	31
Suk	1.3	Green, segment 1 (pixels 01-03)	32
3	,	Blue, segment 1 (pixels 01-03)	33
Sub module (Layer 2)		Red, segment 2 (pixels 04-06)	34
ule	1.4	Green, segment 2 (pixels 04-06)	35
<u></u>		Blue, segment 2 (pixels 04-06)	36
aye	1.5	Red, segment 3 (pixels 07-09)	37
er 2		Green, segment 3 (pixels 07-09)	38
()		Blue, segment 3 (pixels 07-09)	39
		Red, segment 4 (pixels 10-12)	40
	1.6	Green, segment 4 (pixels 10-12)	41
	•	Blue, segment 4 (pixels 10-12)	42
		Red, segment 5 (pixels 13-15)	43
	1.7	Green, segment 5 (pixels 13-15)	44
	·	Blue, segment 5 (pixels 13-15)	45
		Red, segment 6 (pixels 16-18)	46
	1.8	Green, segment 6 (pixels 16-18)	47
	~	Blue, segment 6 (pixels 16-18)	48

DMX Mode 4: Multipix Advanced

84 DMX Channels

Multipix Advanced DMX Mode is split into a Main Module and a Sub Module.

The **Main Module** gives control of the main functions, as in **Basic** DMX Mode. Tilt, dimming and the color mixing channels have 16-bit control resolution. A shutter channel gives direct change between open and blackout plus a range of intensity effects. Zoom is also available with 8-bit resolution. The Control/Settings channel lets you adjust fixture settings via DMX.

The color control channels in the Main Module offer color mixing using either [1] RGB, [2] RGBL or [3] x;y color gamut coordinates, depending on which of these three methods is active. You can select the color mixing method via DMX on the Control/Settings channel, via RDM or using the fixture's control panel. Additional color options channels include a color wheel with a wide range of color presets, a CTC channel, magenta/green shift adjustment and a tunasten simulation channel. The CQC channel lets you select if the fixture should give priority to color rendering or output intensity in its white output. This channel also offers an easy way of desaturating colors.

The Mix Priority channel defines how the output of the Main and Sub Module is merged or overlayed.

The **Sub Module** forms a second layer. The Sub Module channels provide intensity and shutter control, a powerful static and dynamic pattern effects engine with step crossfading and pattern transition options, plus RGB color control of each individual pixel.

Mode 4 Multipix Advanced

		Tilt	1
		Tit	2
		Intensity	3
		mensity	4
		Shutter	5
		Zoom	6
		Control / Settings	7
		[1] RGB – Red	8
	1.1	[2] RGBL – Red [3] x;y – x	9
Main module		[1] RGB – Green	10
n r		[2] RGBL – Green	11
no		[3] x;y – y	
lub		[1] RGB – Blue	12
е		[2] RGBL – Blue [3] x;y – not used	13
		[1] RGB – not used	14
		[2] RGBL – Lime	15
		[3] x;y – not used Color wheel	16
			17
		CTC (Color temperature control)	18
		CQC (Color quality control)	
		M/G shift	19
		Tungsten simulation	20
		Mix priority	21

		Intensity	22
		Shutter	24
		Pattern selection	25
	1.2	Pattern step / speed	26
		Pattern step crossfading	27
Sc		Pattern transition	28
q		Fixture quantity	29
om		Fixture number	30
ln		Red, pixel 01	31
le (1.3	Green, pixel 01	32
La ₎		Blue, pixel 01	33
Sub module (Layer 2)	1.4 1.19	RGB, pixels 02-17	34 81
	9		01
	1	Red, pixel 18	82
	1.20	Green, pixel 18	83
)	Blue, pixel 18	84

DMX Mode 5: Multipix Compressed RGB

63 DMX Channels

MultiPix Compressed RGB DMX Mode gives control of the main functions, as in Basic DMX Mode, plus RGB color control of each individual pixel. Tilt and dimming have 16-bit control resolution. A shutter channel gives direct change between open and blackout plus a range of intensity effects. Zoom is also available with 8-bit resolution. The Control/Settings channel lets you adjust fixture settings via DMX.

The CTC Channel lets you temporarily change from the fixed white point to any other color temperature. The CQC channel lets you select if the fixture should give priority to color rendering or output intensity in its white output. This channel also offers an easy way of desaturating colors.

RGB color mixing is carried out on the individual pixel control channels.

Mode 5 Multipix Compressed RGB

_			_
		Tilt	1
		Till	2
≤		Intensity	3
ain	1.1	intensity	4
3		Shutter	5
Main module		Zoom	6
le		Control / Settings	7
		CTC (Color temperature control)	8
		CQC (Color quality control)	9

	1.2	Red, pixel 01	10
		Green, pixel 01	11
Suk		Blue, pixel 01	12
Sub module (Layer 2)	1.3 1.18	RGB, pixels 02-17	13 60
er 2)	1.19	Red, pixel 18	61
		Green, pixel 18	62
		Blue, pixel 18	63

DMX Mode 6: Multipix Compressed RGBL

81 DMX Channels

MultiPix Compressed RGBL DMX Mode gives control of the main functions, as in Basic DMX Mode, plus RGBL color control of each individual pixel with Lime added automatically.

Tilt and dimming have 16-bit control resolution. A shutter channel gives direct change between open and blackout plus a range of intensity effects. Zoom is also available with 8-bit resolution. The Control/Settings channel lets you adjust fixture settings via DMX.

The CTC Channel lets you temporarily change from the fixed white point to any other color temperature. The CQC channel lets you select if the fixture should give priority to color rendering or output intensity in its white output. This channel also offers an easy way of desaturating colors.

RGBL color mixing is carried out on the individual pixel control channels.

Mode 6 Multipix Compressed RGBL

		Tilt	1
		TIIC	2
3		Intensity	3
ain	1.1	intensity	4
3		Shutter	5
Main module		Zoom	6
le		Control / Settings	7
		CTC (Color temperature control)	8
		CQC (Color quality control)	9

	1.2	Red, pixel 01	10
		Green, pixel 01	11
	2	Blue, pixel 01	12
Suk		Lime, pixel 01	13
Sub module (Layer 2)	1.3 1.18	RGBL, pixels 02-17	14 77
er 2	1.	Red, pixel 18	78
)		Green, pixel 18	79
	1.19	Blue, pixel 18	80
		Lime, pixel 18	81

11. DMX control channel layout

In the following DMX channel layout tables:

- Default settings are indicated with **bold type**.
- Where commands are marked (3 sec.), you must send that DMX value continuously for 3 seconds (or other duration if indicated in the table) to apply the command.
- Percentage equivalents are rounded up or down to the nearest 0.1%

DMX Mode 1: Basic

20 DMX Channels

Basic control

			D/	ΜX			Default	
Char	nnel	Command		nge	Perc	cent	DMX	Fade
1	Tilt coarse	Till be seed of feet and			0	100		C as al a
2	Tilt fine	Tilt back → front	0	65535	0	100	32768	Fade
3	Intensity coarse Intensity fine	Intensity 0 → 100%	0	65535	0	100	32768	Fade
	,	Closed	0	4	0	1.6		Snap
		Single flash each time value is changed within range 005 → 009	5	9	2.0	3.5		Snap
		Pulse slow → fast	10	39	3.9	15.3		Fade
		Opening pulse slow → fast	40	69	15.7	27.1		Fade
5	Shutter	Closing pulse slow → fast	70	99	27.5	38.8	255	Fade
		Double flash slow → fast	100	129	39.2	50.6	200	Fade
		Random pixel strobe slow → fast	130	159	51.0	62.4		Fade
		Random all strobe slow → fast	160	199	62.7	78.0		Fade
		Strobe sync all pixels slow → fast	200	250	78.4	98.0		Fade
		Open	251	255	98.4	100		Snap
6	Zoom	Zoom narrow → wide	0	255	0	100	0	Fade
7	Control/Settings	See 'Control / Se		L				rado
	Common/commigs	[1] RGB - Red coarse	21111193 C	TIGHTICI	on pag			
8		[2] RGBL - Red coarse [3] x;y - x coarse			0	100	65535	Fade
9		[1] RGB - Red fine	0	65535				
′		[2] RGBL - Red fine						
		[3] x;y - x fine						
10		[1] RGB - Green coarse[2] RGBL - Green coarse						
	RGB / RGBL / x,y	[3] x;y – y coarse	0	65535	0	100	65535	Fade
	color control	[1] RGB - Green fine	Ü	00000	Ü		00000	. 6.6.6
11	(see also 'Key to	[2] RGBL - Green fine						
	conversion of x	[3] x;y - y fine						
12	and y	[1] RGB – Blue coarse [2] RGBL - Blue coarse						
12	coordinates' on	[3] x;y – not used	_		_			
	page 81)	[1] RGB - Blue fine	0	65535	0	100	65535	Fade
13		[2] RGBL - Blue fine						
		[3] x;y - not used						
		[1] RGB - not used						
14		[2] RGBL - Lime coarse						
		[3] x;y - not used	0	65535	0	100	65535	Fade
		[1] RGB - not used		63333	U		30000	
15		[2] RGBL - Lime fine						
		[3] x;y - not used						

Rasic	control	(continue	d)
Dusic	COIIIIOI		u,

busit	c control (contin			•	1			,
		Open	0	9	0	3.5		
		Filter 004 (Medium Bastard Amber)	10	12	3.9	4.7		
		Filter 019 (Fire)	13	15	5.1	5.9		
		Filter 025 (Sunset Red)	16	18	6.3	7.1		
		Filter 026 (Bright Red)	19	21	7.5	8.2		
		Filter 036 (Medium Pink)	22	24	8.6	9.4		
		Filter 049 (Medium Purple)	25	27	9.8	10.6		
		Filter 058 (Lavender)	28	30	11.0	11.8		
		Filter 068 (Sky Blue)	31	33	12.2	12.9		
		Filter 088 (Lime Green)	34	36	13.3	14.1		
		Filter 089 (Moss Green)	37	39	14.5	15.3		
		Filter 090 (Dark Yellow Green)	40	42	15.7	16.5		
		Filter 102 (Light Amber)	43	45	16.9	17.6		
		Filter 103 (Straw)	46	48	18.0	18.8		
		Filter 106 (Primary Red)	49	51	19.2	20.0		
		Filter 111 (Dark Pink)	52	54	20.4	21.2		
		Filter 115 (Peacock Blue)	55	57	21.6	22.4		
		Filter 117 (Steel Blue)	58	60	22.7	23.5		
		Filter 118 (Light Blue)	61	63	23.9	24.7		
		Filter 121 (Filter Green)	64	66	25.1	25.9		
		Filter 122 (Fern Green)	67	69	26.3	27.1		
		Filter 124 (Dark Green)	70	72	27.5	28.2		
		Filter 126 (Mauve)	73	75	28.6	29.4		
		Filter 128 (Bright Pink)	76	78	29.8	30.6		
		Filter 131 (Marine Blue)	79	81	31.0	31.8		
		Filter 132 (Medium Blue)	82	84	32.2	32.9		
	Color wheel	Filter 134 (Golden Amber)	85	87	33.3	34.1		
	(see also 'Color	Filter 135 (Deep Golden Amber)	88	90	34.5	35.3	•	
16	wheel	Filter 136 (Pale Lavender)	91	93	35.7	36.5	0	Snap
	specifications'	Filter 137 (Special Lavender)	94	96	36.9	37.6		
	on page 82)	Filter 138 (Pale Green)	97	99	38.0	38.8		
		Filter 140 (Summer Blue)	100	102	39.2	40.0		
		Filter 141 (Bright Blue)	103	105	40.4	41.2		
		Filter 143 (Pale Navy Blue)	106	108	41.6	42.4		
		Filter 147 (Apricot)	109	111	42.7	43.5		
		Filter 148 (Bright Rose)	112	114	43.9	44.7		
		Filter 152 (Pale Gold)	115	117	45.1	45.9		
		Filter 154 (Pale Rose)	118	120	46.3	47.1		
		Filter 157 (Pink)	121	123	47.5	48.2		
		Filter 162 (Bastard Amber)	124	126	48.6	49.4		
		Filter 164 (Flame Red)	127	129	49.8	50.6		
		Filter 165 (Daylight Blue)	130	132	51.0	51.8		
		Filter 169 (Lilac Tint)	133	135	52.2	52.9		
		Filter 170 (Deep Lavender)	136	138	53.3	54.1		
		Filter 172 (Lagoon Blue)	139	141	54.5	55.3		
		Filter 180 (Dark Lavender)	142	144	55.7	56.5		
		,						
		Filter 182 (Light Red)	145	147	56.9	57.6		
		Filter 194 (Surprise Pink)	148	150	58.0	58.8		
		Filter 197 (Alice Blue)	151	153	59.2	60.0		
		Filter 201 (Full C.T. Blue)	154	156	60.4	61.2		
		Filter 202 (Half C.T. Blue)	157	159	61.6	62.4		
		Filter 203 (Quarter C.T. Blue)	160	162	62.7	63.5		
		Filter 204 (Full C.T. Orange)	163	165	63.9	64.7		
		Filter 206 (Quarter C.T. Orange)	166	168	65.1	65.9		
		Filter 219 (Fluorescent Green)	169	171	66.3	67.1		
		Filter 247 (Filter Minus Green)	172	174	67.5	68.2		

Basic control (continued)

		,						
		Filter 248 (Half Minus Green)	175	177	68.6	69.4		
		Filter 281 (Three Quarter C.T. Blue)	178	180	69.8	70.6		
		Filter 285 (Three Qrtr. C.T. Orange)	181	183	71.0	71.8		
		Filter 352 (Glacier Blue)	184	186	72.2	72.9		
		Filter 353 (Lighter Blue)	187	189	73.3	74.1		Snap
16	Color wheel	Filter 507 (Madge)	190	192	74.5	75.3	0	Shup
ctd.	(continued)	Filter 778 (Millennium Gold)	193	195	75.7	76.5	U	
		Filter 793 (Vanity Fair)	196	198	76.9	77.6		
		Filter 798 (Chrysalis Pink)	199	201	78.0	78.8		
		HSI scroll, stop at first color	202	204	79.2	80.0		
		HSI scroll slow \rightarrow fast	205	252	80.4	98.8		Fade
		HSI scroll, stop at current color	253	255	99.2	100		Snap
	Calan	Open	0	9	0	3.5		Snap
17	Color	Fade through color temperatures					0	
17	Temperature	of 10 000 K to 2 500 K stepless	10	255	4.3	100	0	Fade
	Control	(interpolation)						
		HQ (high quality), saturated color	0	9	0	3.5		Snap
		Crossfade, saturated to	10	117	2.0			
		unsaturated	10	117	3.9	45.9		Fade
	000 (0.1	HQ (high quality), unsaturated	110	107	44.0	40.0		
10	CQC (Color	color	118	127	46.3	49.8	0	C
18	Quality Control)	HO (high output), unsaturated	100	107	50.0	F0.7	0	Snap
	/ Saturation	color	128	137	50.2	53.7		
		Crossfade, unsaturated to	120	0.45	<i>5</i> 4 1	0/1		La da
		saturated	138	245	54.1	96.1		Fade
		HO (high output), saturated color	246	255	96.5	100		Snap
		Off (no correction)	0	9	0	3.5		Cipicuia
		Full plus magenta +100%	10	10	3.9	3.9		Snap
10	M/C -h:fi	Plus magenta +99% → +1%	11	124	4.3	48.6	0	Fade
19	M/G shift	Neutral / no correction	125	140	49.0	54.9	0	Snap
		Plus green +1% → +99%	141	254	55.3	99.6		Fade
		Full plus green +100%	255	255	100	100		Snap
		Off	0	9	0	3.5		
		Tungsten ACL 250W/28V	10	19	3.9	7.5		
		Tungsten Blinder 650W/120V	20	29	7.8	11.4		
		Tungsten 750W/80V	30	39	11.8	15.3		
		Tungsten 1000W/240V	40	49	15.7	19.2		
		Tungsten 1200W/240V	50	59	19.6	23.1		
		Tungsten 2000W/230V	60	69	23.5	27.1		
		Tungsten 2500W/230V	70	79	27.5	31.0		
		Tungsten 5000W/230V	80	89	31.4	34.9		
	Tungsten	No function (off)	90	120	35.3	47.1	_	_
20	effect	Off	120	139	47.1	54.5	0	Snap
		FX Tungsten ACL 250W/28V	140	149	54.9	58.4		
		FX Tungsten Blinder 650W/120V	150	159	58.8	62.4		
		FX Tungsten 750W/80V	160	169	62.7	66.3		
		FX Tungsten 1000W/240V	170	179	66.7	70.2		
		FX Tungsten 1200W/240V	180	189	70.6	74.1		
		FX Tungsten 2000W/230V	190	199	74.5	78.0		
		FX Tungsten 2500W/230V	200	209	78.4	82.0		
		FX Tungsten 5000W/230V	210	219	82.4	85.9		
		No function (off)	220	255	86.3	100		
1	i	1110 1011011 [011]	_ ZZU	233	00.3	100		1

DMX Mode 2: Normal (default DMX mode)

33 DMX Channels

Channel Main Module: basic		Command	ran	NX ge	Perc	ent	Default DMX	Fade
Maiı	n Module: basic	control						
	Tilt coarse Tilt fine	Tilt back → front	0	65535	0	100	32768	Fade
	Intensity coarse Intensity fine	Intensity 0 → 100%	0	65535	0	100	32768	Fade
	-	Closed	0	4	0	1.6		Snap
		Single flash each time value is changed within range $005 \rightarrow 009$	5	9	2.0	3.5		Snap
		Pulse slow → fast	10	39	3.9	15.3		Fade
		Opening pulse slow → fast	40	69	15.7	27.1		Fade
5	Shutter	Closing pulse slow → fast	70	99	27.5	38.8	255	Fade
		Double flash slow → fast	100	129	39.2	50.6		Fade
		Random pixel strobe slow → fast	130	159	51.0	62.4		Fade
		Random all strobe slow → fast	160	199	62.7	78.0		Fade
		Strobe sync all pixels slow → fast	200	250	78.4	98.0		Fade
		Open	251	255	98.4	100		Snap
6	Zoom	Zoom narrow → wide	0	255	0	100	0	Fade
7	Control/Settings	See 'Control / S	ettings o	channel'	on pag	e 79		
		[1] RGB - Red coarse						
8		[2] RGBL - Red coarse [3] x;y - x coarse	_					
9		[1] RGB - Red fine	0	65535	0	100	65535	Fade
		[2] RGBL - Red fine						
		[3] x;y - x fine [1] RGB - Green coarse						
10		[1] RGB - Green coarse						
10		1						
	RGB / RGBL / x,y	[3] x;y – y coarse [1] RGB - Green fine	0	65535	0	100	65535	Fade
	color control	[2] RGBL - Green fine						
	(see also 'Key to conversion of x	[3] x;y - y fine						
	and y	[1] RGB – Blue coarse						
1 1 2	coordinates' on	[2] RGBL - Blue coarse						
	page 81)	[3] x;y – not used [1] RGB - Blue fine	0	65535	0	100	65535	Fade
13		[2] RGBL - Blue fine						
		[3] x;y - not used						
		[1] RGB - not used						
14		[2] RGBL - Lime coarse						
		[3] x;y - not used	_	15505	0	100	/5505	Га! -
		[1] RGB - not used	0	65535	0	100	65535	Fade
15		[2] RGBL - Lime fine						
		[3] x;y - not used						
		Open	0	9	0	3.5		
		Filter 004 (Medium Bastard Amber)	10	12	3.9	4.7		
	Color wheel	Filter 019 (Fire)	13	15	5.1	5.9		
	(see also 'Color	Filter 025 (Sunset Red)	16	18	6.3	7.1		
16	wheel	Filter 026 (Bright Red)	19	21	7.5	8.2	0	Snap
	specifications'	Filter 036 (Medium Pink)	22	24	8.6	9.4		snup
	on page 82)	Filter 049 (Medium Purple)	25	27	9.8	10.6		
	0.1 page 02)	Filter 058 (Lavender)	28	30	11.0	11.8		
		Filter 068 (Sky Blue)	31	33	12.2	12.9		
		Filter 088 (Lime Green)	34	36	13.3	14.1		

Main I	Modu	le: bas	ic conf	trol (co	ntinued)
--------	------	---------	---------	----------	----------

Filter (089 (Moss Green)	,,,,,,,,,,,,,,,,,,,,,,,,,,,,,,,,,,,,,,,	.caoic. basic	connor (commoea)		1	1	1		
Filter 102 (Light Amber)									
Filter 103 (Straw)			,	_					
Filter 106 (Primary Red)				_					
Filter 111 (Dark Pink) 52 54 20.4 21.2									
Filter 115 (Peacock Blue) 55 57 21.6 22.4 Filter 117 (Steel Blue) 58 60 22.7 23.5 Filter 118 (Light Blue) 61 63 23.9 24.7 Filter 121 (Filter Green) 67 69 26.3 27.1 Filter 122 (Fem Green) 67 69 26.3 27.1 Filter 124 (Dark Green) 70 72 27.5 28.2 Filter 128 (Bright Pink) 76 78 29.8 30.6 Filter 128 (Bright Pink) 76 78 29.8 30.6 Filter 132 (Medium Blue) 79 81 31.0 31.8 Filter 134 (Golden Amber) 85 87 33.3 34.1 Filter 135 (Deep Golden Amber) 85 87 33.3 34.1 Filter 136 (Pale Lavender) 91 93 35.7 36.5 Filter 136 (Pale Lavender) 91 93 35.7 36.5 Filter 136 (Pale Lavender) 97 99 38.0 38.8 Filter 137 (Special Lavender) 97 99 38.0 38.8 Filter 141 (Bright Blue) 100 102 39.2 40.0 Filter 141 (Bright Blue) 103 105 40.4 41.2 Filter 143 (Pale Rosy) 112 114 43.9 44.7 Filter 148 (Bright Rose) 112 114 43.9 44.7 Filter 149 (Pale Gold) 115 117 45.1 45.9 Filter 157 (Pink) 121 123 47.5 48.5 Filter 157 (Pink) 121 123 47.5 48.5 Filter 165 (Daylight Blue) 130 132 51.0 51.8 Filter 170 (Deep Lovender) 136 138 53.3 54.1 Filter 170 (Deep Lovender) 136 138 53.3 54.1 Filter 170 (Deep Lovender) 136 138 53.3 54.1 Filter 170 (Liac Tint) 133 135 52.2 52.9 Filter 180 (Dark Lavender) 142 144 55.7 56.5 Filter 191 (Fillic C.T. Blue) 151 153 59.2 60.0 Filter 192 (Light Red) 145 147 55.9 57.6 Filter 203 (Quarter C.T. Blue) 157 159 61.6 62.4 Filter 203 (Quarter C.T. Green) 179 174 65.3 65.1 Filter 204 (Fillic C.T. Orange) 166 168 65.1 65.9 Filter 205 (Filter Burne) 179 174 67.5 68.2 Filter 206 (Guarter C.T. Green) 179 171 66.3 67.1 Filter 218 (Filtic Minus Green) 175 177 68.6 69.4 Filter 285 (Clocle Bue) 181 183 71.0 71.8					1				
Filter 117 (Steel Blue) 58 60 22.7 23.5 Filter 118 (Light Blue) 61 63 23.9 24.7 Filter 118 (Light Blue) 61 63 23.9 24.7 Filter 121 (Filter Green) 64 66 25.1 25.9 Filter 122 (Ferm Green) 70 72 27.5 28.2 Filter 122 (Ferm Green) 77 72 27.5 28.2 Filter 126 (Mauve) 73 75 28.6 29.4 Filter 126 (Mauve) 73 75 28.6 29.4 Filter 126 (Mauve) 79 81 31.0 31.8 Filter 131 (Morine Blue) 79 81 31.0 31.8 Filter 132 (Medium Blue) 79 81 31.0 31.8 Filter 132 (Medium Blue) 82 84 32.2 32.9 Filter 134 (Golden Amber) 85 87 33.3 34.1 Filter 135 (Deep Golden Amber) 85 87 33.3 34.1 Filter 136 (Pole Lavender) 91 93 35.7 36.5 Filter 136 (Pole Lavender) 91 93 35.7 36.5 Filter 136 (Pole Lavender) 91 93 35.7 36.5 Filter 138 (Pole Green) 97 99 38.0 38.8 Filter 138 (Pole Green) 97 99 38.0 38.8 Filter 138 (Pole Green) 97 99 38.0 38.8 Filter 141 (Bright Blue) 100 102 39.2 40.0 Filter 141 (Bright Blue) 103 105 40.4 41.2 Filter 147 (Apricot) 109 111 42.7 43.5 Filter 147 (Apricot) 109 111 42.7 43.5 Filter 147 (Apricot) 119 111 42.7 43.5 Filter 147 (Apricot) 119 118 120 46.3 47.1 45.9 Filter 157 (Pink) 121 123 47.5 48.2 Filter 157 (Pink) 133 135 52.2 52.9 Filter 158 (Davight Blue) 130 132 51.0 51.8 Filter 169 (Lilac Tint) 133 135 52.2 52.9 Filter 169 (Lilac Tint) 133 135 52.2 52.9 Filter 180 (David Lavender) 142 144 55.7 56.5 Filter 180 (David Lavender) 142 144 55.7 56.5 Filter 180 (David Lavender) 142 144 55.7 56.5 Filter 180 (David Lavender) 143 145 156 60.4 61.2 Filter 202 (Holf C.T. Blue) 154 156 60.4 61.2 Filter 202 (Holf C.T. Blue) 157 159 61.6 62.4 Filter 202 (Holf C.T. Blue) 157 159 61.6 62.4 Filter 202 (Holf C.T. Blue) 157 159 61.6 63.5 63.9 Filter 202 (Holf C.T. Blue) 157 159 61.6 63.5 63.9 Filter 202 (Holf C.T. Blue) 157 159 61.6 63.5 63.9 Filter 202 (Holf C.T. Blue) 158 180 69.8 70.6 Filter 203 (Gourder C.T. Blue) 160 162 62.7 63.5 Filter 204 (Maudrer C.T. Orange) 163 165 63.9 64.7 Filter 205 (Gourder C.T. Blue) 177 178 68.6 69.4 Filte									
Filter 118 (Light Blue)									
Filter 121 (Filter Green)									
Filter 122 (Fern Green)									
Filter 124 (Dark Green) 70 72 27.5 28.2 Filter 126 (Mouve) 73 75 28.6 29.4 Filter 128 (Egight Pink) 76 78 29.8 30.6 Filter 131 (Marine Blue) 79 81 31.0 31.8 Filter 132 (Medium Blue) 82 84 32.2 32.9 Filter 133 (Golden Amber) 85 87 33.3 34.1 Filter 135 (Deep Golden Amber) 88 90 34.5 35.3 Filter 136 (Pale Lovender) 91 93 35.7 36.5 Filter 137 (Special Lavender) 91 93 35.7 36.5 Filter 138 (Pale Green) 97 99 38.0 38.8 Filter 141 (Bright Blue) 100 102 39.2 40.0 Filter 141 (Bright Blue) 103 105 40.4 41.2 Filter 143 (Pale Navy Blue) 106 108 41.6 42.4 Filter 144 (Bright Rose) 112 114 43.9 44.7 Filter 145 (Pale Rose) 111 117 45.1 45.9 Filter 157 (Pink) 121 123 47.5 48.2 Filter 158 (Daylight Blue) 130 132 51.0 51.8 Filter 169 (Lilac Tint) 133 135 52.2 52.9 Filter 170 (Deep Lavender) 136 138 53.3 54.1 Filter 191 (Suprise Pink) 142 144 55.7 56.5 Filter 194 (Suprise Pink) 148 150 58.0 58.8 Filter 197 (Alice Blue) 151 153 59.2 60.0 Filter 202 (Holf C.T. Blue) 151 153 59.2 60.4 Filter 203 (Quarter C.T. Blue) 150 166 62.4 Filter 204 (Full C.T. Grange) 166 168 65.1 65.9 Filter 248 (Holf Minus Green) 172 174 67.5 68.2 Filter 248 (Holf Minus Green) 175 177 68.6 69.4 Filter 248 (Holf Minus Green) 175 177 68.6 69.4 Filter 285 (Firee Qtr. C.T. Orange) 184 186 72.2 72.9									
Filter 126 (Mauve)			,		1				
Filter 128 (Bright Pink)			,						
Filter 131 (Martine Blue)			, ,						
Filter 132 (Medium Blue)									
Filter 134 (Golden Amber)				_					
Filter 135 (Deep Golden Amber) 88 90 34.5 35.3 Filter 136 (Pale Lavender) 91 93 35.7 36.5 Filter 137 (Special Lavender) 94 96 36.9 37.6 Filter 137 (Special Lavender) 97 99 38.0 38.8 Filter 138 (Pale Green) 97 99 38.0 38.8 Filter 140 (Summer Blue) 100 102 39.2 40.0 Filter 141 (Bright Blue) 103 105 40.4 41.2 Filter 143 (Pale Navy Blue) 106 108 41.6 42.4 Filter 142 (Paricot) 109 111 42.7 43.5 Filter 148 (Bright Rose) 112 114 43.9 44.7 Filter 148 (Bright Rose) 112 114 43.9 44.7 Filter 152 (Pale Gold) 115 117 45.1 45.9 Filter 157 (Pink) 121 123 47.5 48.2 Filter 157 (Pink) 121 123 47.5 48.2 Filter 164 (Bansa and Maher) 124 126 48.6 49.4 Filter 165 (Daylight Blue) 130 132 51.0 51.8 Filter 169 (Lilac Tint) 133 135 52.2 52.9 Filter 164 (Flame Red) 127 129 49.8 50.6 Filter 169 (Lilac Tint) 133 135 52.2 52.9 Filter 169 (Lilac Tint) 133 135 52.2 52.9 Filter 180 (Dark Lavender) 136 138 53.3 54.1 Filter 180 (Dark Lavender) 142 144 55.7 56.5 Filter 180 (Dark Lavender) 142 144 55.7 56.5 Filter 194 (Surprise Pink) 148 150 58.0 58.8 Filter 197 (Alice Blue) 151 153 59.2 60.0 Filter 201 (Full C.T. Blue) 155 153 59.2 60.0 Filter 202 (Half C.T. Blue) 157 159 61.6 62.4 Filter 204 (Full C.T. Blue) 157 159 61.6 62.4 Filter 204 (Full C.T. Blue) 160 162 62.7 63.5 Filter 204 (Full C.T. Orange) 163 165 63.9 64.7 Filter 204 (Full C.T. Orange) 166 168 65.1 65.9 Filter 204 (Full C.T. Orange) 166 168 65.1 65.9 Filter 204 (Full C.T. Orange) 177 174 66.6 69.4 Filter 204 (Full C.T. Orange) 179 174 67.5 68.2 Filter 204 (Full C.T. Orange) 179 174 67.5 68.2 Filter 204 (Full C.T. Orange) 179 174 67.5 68.2 Filter 204 (Full C.T. Orange) 179 174 67.5 68.2 Filter 204 (Full C.T. Orange) 179 174 67.5 68.2 Filter 204 (Full C.T. Orange) 181 183 71.0 71.8 Filter 205 (Glacier Blue) 184 186 72.2 72.9			, , ,						
Filter 136 (Pale Lavender) Filter 137 (Special Lovender) Filter 138 (Pale Green) Filter 138 (Pale Green) Filter 138 (Pale Green) Filter 140 (Summer Blue) Filter 141 (Bright Blue) Filter 143 (Pale Navy Blue) Filter 143 (Pale Navy Blue) Filter 144 (Apricot) Filter 145 (Pale Rose) Filter 146 (Bright Rose) Filter 154 (Pale Gold) Filter 154 (Pale Rose) Filter 154 (Pale Rose) Filter 154 (Pale Rose) Filter 164 (Flame Red) Filter 165 (Daylight Blue) Filter 167 (Deep Lovender) Filter 168 (Liac Tint) Filter 170 (Deep Lovender) Filter 170 (Deep Lovender) Filter 181 (Light Red) Filter 194 (Surprise Pink) Filter 197 (Alice Blue) Filter 197 (Alice Blue) Filter 201 (Full C.T. Blue) Filter 202 (Half C.T. Blue) Filter 204 (Filter C.T. Orange) Filter 204 (Filter C.T. Orange) Filter 204 (Filter Winnus Green) Filter 205 (Floaren) Filter 207 (Florence) Filter 207 (Florence) Filter 207 (Florence) Filter 207 (Florence) Filter 208 (Guarter C.T. Orange) Filter 209 (Florence) Filter 201 (Full C.T. Blue) Filter 201 (Flul C.T. Torange) Filter 202 (Fluif C.T. Blue) Filter 203 (Filter Winnus Green) Filter 204 (Fluir C.T. Orange) Filter 205 (Guarter C.T. Orange) Filter 206 (Fluir C.T. Blue) Filter 207 (Fluir C.T. Blue) Filter 208 (Fluir C.T. Orange) Filter 209 (Fluir C.T. Orange) F									
Filter 137 (Special Lavender) 94 96 36.9 37.6 Filter 138 (Pale Green) 97 99 38.0 38.8 Filter 140 (Summer Blue) 100 102 39.2 40.0 Filter 141 (Bright Blue) 103 105 40.4 41.2 Filter 143 (Pale Navy Blue) 106 108 41.6 42.4 Filter 147 (Apricot) 109 111 42.7 43.5 Filter 148 (Bright Rose) 112 114 43.9 44.7 Filter 152 (Pale Gold) 115 117 45.1 45.9 Filter 157 (Pink) 121 123 47.5 48.2 Filter 157 (Pink) 121 123 47.5 48.2 Filter 157 (Pink) 121 123 47.5 48.2 Filter 164 (Flame Red) 127 129 49.8 50.6 Filter 165 (Daylight Blue) 130 132 51.0 51.8 Filter 169 (Lilac Tint) 133 135 52.2 52.9 Filter 170 (Deep Lavender) 136 138 53.3 54.1 Filter 170 (Deep Lavender) 136 138 53.3 54.1 Filter 170 (Deep Lavender) 142 144 55.7 56.5 Filter 180 (Dark Lavender) 145 147 56.9 57.6 Filter 197 (Alice Blue) 151 153 59.2 60.0 Filter 201 (Full C.T. Blue) 151 153 59.2 60.0 Filter 201 (Full C.T. Blue) 151 153 59.2 60.0 Filter 201 (Full C.T. Blue) 150 58.0 58.8 Filter 201 (Full C.T. Blue) 157 159 61.6 62.4 Filter 201 (Full C.T. Blue) 150 160 162 62.7 63.5 Filter 204 (Full C.T. Blue) 160 162 62.7 63.5 Filter 204 (Full C.T. Blue) 160 162 62.7 63.5 Filter 204 (Full C.T. Orange) 163 165 63.9 64.7 Filter 204 (Full C.T. Orange) 166 168 65.1 65.9 Filter 204 (Full C.T. Orange) 167 168 65.3 67.1 Filter 204 (Full C.T. Orange) 167 172 174 67.5 68.2 Filter 204 (Full C.T. Orange) 169 171 66.3 67.1 Filter 248 (Half Minus Green) 172 174 67.5 68.2 Filter 248 (Half Minus Green) 175 177 68.6 69.4 Filter 281 (Three Quarter C.T. Blue) 178 188 069.8 70.6 Filter 281 (Three Quarter C.T. Blue) 178 188 069.8 70.6 Filter 281 (Three Quarter C.T. Blue) 179 171 68.3 71.0 71.8 Filter 352 (Glacier Blue) 184 186 72.2 72.9									
Filter 138 (Pale Green) 97 99 38.0 38.8 Filter 140 (Summer Blue) 100 102 39.2 40.0 Filter 141 (Bright Blue) 103 105 40.4 41.2 Filter 143 (Pale Navy Blue) 106 108 41.6 42.4 Filter 147 (Apricot) 109 111 42.7 43.5 Filter 148 (Bright Rose) 112 114 43.9 44.7 Filter 152 (Pale Gold) 115 117 45.1 45.9 Filter 152 (Pale Gold) 115 117 45.1 45.9 Filter 154 (Pale Rose) 118 120 46.3 47.1 Filter 157 (Pink) 121 123 47.5 48.2 Filter 157 (Pink) 121 123 47.5 48.2 Filter 165 (Daylight Blue) 130 132 51.0 51.8 Filter 165 (Daylight Blue) 130 132 51.0 51.8 Filter 170 (Deep Lavender) 136 138 53.3 54.1 Filter 171 (Deopon Blue) 139 141 54.5 55.3 Filter 180 (Dark Lavender) 142 144 55.7 56.5 Filter 182 (Light Red) 145 147 56.9 57.6 Filter 194 (Surprise Pink) 148 150 58.0 58.8 Filter 197 (Alice Blue) 151 153 59.2 60.0 Filter 201 (Full C.T. Blue) 154 156 60.4 61.2 Filter 202 (Half C.T. Blue) 157 159 61.6 62.4 Filter 203 (Quarter C.T. Blue) 160 162 62.7 63.5 Filter 204 (Full C.T. Orange) 166 168 65.1 65.9 Filter 204 (Full C.T. Orange) 166 168 65.1 65.9 Filter 204 (Full C.T. Orange) 166 168 65.1 65.9 Filter 204 (Full C.T. Orange) 166 168 65.1 65.9 Filter 204 (Full C.T. Orange) 166 168 65.1 65.9 Filter 204 (Full C.T. Orange) 169 171 66.3 67.1 Filter 205 (Glacier Bue) 175 177 68.6 69.4 Filter 285 (Three Qurcter C.T. Blue) 178 180 69.8 70.6 Filter 285 (Three Qurcter C.T. Orange) 181 183 71.0 71.8 Filter 285 (Three Qurcter C.T. Orange) 181 183 71.0 71.8 Filter 352 (Glacier Blue) 184 186 72.2 72.9				_					
Filter 140 (Summer Blue) 100 102 39.2 40.0 Filter 141 (Bright Blue) 103 105 40.4 41.2 Filter 143 (Pale Navy Blue) 106 108 41.6 42.4 Filter 147 (Apricot) 109 111 42.7 43.5 Filter 148 (Bright Rose) 112 114 43.9 44.7 Filter 152 (Pale Gold) 115 117 45.1 45.9 Filter 157 (Pink) 121 123 47.5 48.2 Filter 162 (Bastard Amber) 124 126 48.6 49.4 Filter 165 (Daylight Blue) 130 132 51.0 51.8 Filter 169 (Lilac Tint) 133 135 52.2 52.9 Filter 170 (Deep Lavender) 136 138 53.3 54.1 Filter 180 (Dark Lavender) 142 144 55.5 55.3 Filter 180 (Dark Lavender) 142 144 55.5 56.5 Filter 194 (Surprise Pink) 148 150 58.0 58.8 Filter 201 (Full C.T. Blue) 157 159 61.6 62.4 Filter 202 (Half C.T. Blue) 157 159 61.6 62.4 Filter 203 (Quarter C.T. Blue) 160 162 62.7 63.5 Filter 204 (Full C.T. Orange) 166 168 65.1 Filter 205 (Filter Minus Green) 172 174 67.5 68.2 Filter 285 (Three Qurcher C.T. Blue) 178 180 69.8 70.6 Filter 285 (Three Qurcher C.T. Grange) 181 183 71.0 71.8 Filter 285 (Three Qurcher C.T. Grange) 184 186 72.2 72.9			Filter 137 (Special Lavender)						
Filter 141 (Bright Blue) 103 105 40.4 41.2 Filter 143 (Pale Navy Blue) 106 108 41.6 42.4 Filter 147 (Apricot) 109 111 42.7 43.5 Filter 148 (Bright Rose) 112 114 43.9 44.7 Filter 148 (Bright Rose) 112 114 43.9 44.7 Filter 152 (Pale Gold) 115 117 45.1 45.9 Filter 152 (Pale Rose) 118 120 46.3 47.1 Filter 154 (Pale Rose) 118 120 46.3 47.1 Filter 154 (Pale Rose) 124 126 48.6 49.4 Filter 165 (Daylight Blue) 130 132 51.0 51.8 Filter 165 (Daylight Blue) 130 132 51.0 51.8 Filter 169 (Lilac Tint) 133 135 52.2 52.9 Filter 172 (Lagoon Blue) 139 141 54.5 55.3 Filter 180 (Dark Lavender) 142 144 55.7 56.5 Filter 182 (Light Red) 145 147 56.9 57.6 Filter 197 (Alice Blue) 151 153 59.2 60.0 Filter 201 (Full C.T. Blue) 154 156 60.4 61.2 Filter 201 (Full C.T. Blue) 157 159 61.6 62.4 Filter 202 (Half C.T. Blue) 157 159 61.6 62.4 Filter 203 (Quarter C.T. Blue) 160 162 62.7 63.5 Filter 204 (Full C.T. Orange) 163 165 63.9 64.7 Filter 206 (Quarter C.T. Orange) 166 168 65.1 65.9 Filter 219 (Fluorescent Green) 172 174 67.5 68.2 Filter 248 (Half Minus Green) 175 177 68.6 69.4 Filter 281 (Three Qutract C.T. Orange) 181 83 70.0 70.6 Filter 285 (Three Qtr. C.T. Orange) 181 83 70.0 71.8 Filter 285 (Three Qtr. C.T. Orange) 181 83 70.0 71.8 Filter 285 (Three Qtr. C.T. Orange) 181 83 70.0 72.9									
Filter 143 (Pale Navy Blue) 106 108 41.6 42.4 Filter 147 (Apricot) 109 111 42.7 43.5 Filter 148 (Bright Rose) 112 114 43.9 44.7 Filter 152 (Pale Gold) 115 117 45.1 45.9 Filter 154 (Pale Rose) 118 120 46.3 47.1 Filter 157 (Pink) 121 123 47.5 48.2 Filter 157 (Pink) 121 123 47.5 48.2 Filter 162 (Bastard Amber) 124 126 48.6 49.4 Filter 165 (Daylight Blue) 130 132 51.0 51.8 Filter 169 (Lilac Tint) 133 135 52.2 52.9 Filter 170 (Deep Lavender) 136 138 53.3 54.1 Filter 170 (Deep Lavender) 136 138 53.3 54.1 Filter 180 (Dark Lavender) 142 144 55.7 56.5 Filter 194 (Surprise Pink) 148 150 58.0 58.8 Filter 197 (Alice Blue) 151 153 59.2 60.0 Filter 201 (Full C.T. Blue) 157 159 61.6 62.4 Filter 203 (Quarter C.T. Blue) 157 159 61.6 62.4 Filter 204 (Full C.T. Orange) 166 168 65.1 65.9 Filter 206 (Quarter C.T. Orange) 166 168 65.1 65.9 Filter 219 (Fluorescent Green) 172 174 67.5 68.2 Filter 248 (Half Minus Green) 172 174 67.5 68.2 Filter 285 (Three Qurter C.T. Orange) 181 183 71.0 71.8 Filter 285 (Three Qurter C.T. Orange) 181 183 71.0 71.8 Filter 285 (Three Qurter C.T. Orange) 181 183 71.0 71.8 Filter 285 (Glacier Blue) 184 186 72.2 72.9									
Filter 147 (Apricot) 109 111 42.7 43.5 Filter 148 (Bright Rose) 112 114 43.9 44.7 Filter 152 (Pale Gold) 115 117 45.1 45.9 44.7 Filter 152 (Pale Rose) 118 120 46.3 47.1 45.9 Filter 157 (Pink) 121 123 47.5 48.2 Filter 157 (Pink) 121 123 47.5 48.2 Filter 162 (Bastard Amber) 124 126 48.6 49.4 Filter 165 (Daylight Blue) 130 132 51.0 51.8 Filter 169 (Lilac Tint) 133 135 52.2 52.9 Filter 170 (Deep Lavender) 136 138 53.3 54.1 Filter 172 (Lagoon Blue) 139 141 54.5 55.3 Filter 180 (Dark Lavender) 142 144 55.7 56.5 Filter 180 (Dark Lavender) 141 145 147 56.9 57.6 Filter 197 (Alice Blue) 151 153 59.2 60.0 Filter 197 (Alice Blue) 151 153 59.2 60.0 Filter 201 (Full C.T. Blue) 154 156 60.4 61.2 Filter 202 (Half C.T. Blue) 157 159 61.6 62.4 Filter 203 (Quarter C.T. Blue) 160 162 62.7 63.5 Filter 204 (Full C.T. Orange) 163 165 63.9 64.7 Filter 204 (Full C.T. Orange) 166 168 65.1 65.9 Filter 207 (Filter Minus Green) 172 174 67.5 68.2 Filter 248 (Half Minus Green) 175 177 68.6 69.4 Filter 248 (Half Minus Green) 178 180 69.8 70.6 Filter 285 (Three Qtr. C.T. Orange) 181 183 71.0 71.8 Filter 285 (Glacier Blue) 184 186 72.2 72.9 Filter 352 (Filter 180 180 180 180 180 180 180 180 180 180 180 180 180 180 180 180 180 18									
Filter 148 (Bright Rose)					108	41.6	42.4		
Filter 152 (Pale Gold)			, , ,						
Filter 154 (Pale Rose) 118 120 46.3 47.1 7.5 48.2 7.5					114				
ctd. (continued) Filter 154 (Fale Rose) 118 120 46.3 47.1 0 Snap Filter 157 (Pink) 121 123 47.5 48.2 Filter 157 (Pink) 124 126 48.6 49.4 Filter 164 (Flame Red) 127 129 49.8 50.6 Filter 165 (Daylight Blue) 130 132 51.0 51.8 Filter 170 (Deep Lavender) 136 138 53.3 54.1 Filter 172 (Lagoon Blue) 139 141 54.5 55.3 Filter 182 (Light Red) 145 147 56.9 57.6 Filter 182 (Light Red) 148 150 58.0 58.8 Filter 194 (Surprise Pink) 148 150 58.0 58.8 Filter 197 (Alice Blue) 151 153 59.2 60.0 Filter 201 (Full C.T. Blue) 154 156 60.4 61.2 Filter 203 (Quarter C.T. Blue) 160 162 62.7	16	Color wheel							
Filter 162 (Bastard Amber) Filter 164 (Flame Red) Filter 165 (Daylight Blue) Filter 170 (Deep Lavender) Filter 170 (Deep Lavender) Filter 180 (Dark Lavender) Filter 181 (Light Red) Filter 197 (Alice Blue) Filter 197 (Alice Blue) Filter 201 (Full C.T. Blue) Filter 202 (Half C.T. Blue) Filter 204 (Full C.T. Orange) Filter 248 (Half Minus Green) Filter 248 (Half Minus Green) Filter 248 (Filter Quarter C.T. Blue) Filter 248 (Half Minus Green) Filter 248 (Filter Quarter C.T. Blue) Filter 285 (Three Qtr. C.T. Orange) Filter 286 (Filter Qtr. C.T. Orange) Filter 285 (Three Qtr. C.T. Orange) Filter 286 (Filter Qtr. C.T. Orange) Filter 285 (Three Qtr. C.T. Orange) Filter 285 (Three Qtr. C.T. Orange) Filter 286 (Filter Qtr. C.T. Orange) Filter 286 (Filter Qtr. C.T. Orange) Filter 285 (Three Qtr. C.T. Orange) Filter 352 (Glacier Blue) Filter 386 (Filter Str. C.T. Orange) Filter 386 (Filter Str. C.T. Orange) Filter 386 (Filter Qtr. C.T. Orange) Filter 386 (Filter Qtr. C.T. Orange) Filter 387 (Glacier Blue) Filter 387 (Filter Str. C.T. Orange) Filter 387 (Glacier Blue) Filter 387 (Glacier Blue) Filter 388 (Filter Str. C.T. Orange) Filter 387 (Glacier Blue) Filter 388 (Filter Str. C.T. Orange) Filter 389 (Glacier Blue) Filter 380 (Glacier Blue) Filter 380 (Glacier Blue) Filter 380 (Glacier Blue) Filter 380 (Glacier Blue) Filter 381 (Filter Str. C.T. Orange) Filter 382 (Glacier Str			, ,					0	Snap
Filter 164 (Flame Red) Filter 165 (Daylight Blue) Filter 169 (Lilac Tint) Filter 170 (Deep Lavender) Filter 170 (Deep Lavender) Filter 172 (Lagoon Blue) Filter 180 (Dark Lavender) Filter 182 (Light Red) Filter 194 (Surprise Pink) Filter 197 (Alice Blue) Filter 201 (Full C.T. Blue) Filter 202 (Half C.T. Blue) Filter 204 (Full C.T. Orange) Filter 247 (Filter Minus Green) Filter 248 (Half Minus Green) Filter 285 (Three Qtr. C.T. Orange) Filter 285 (Three Qtr. C.T. Orange) Filter 285 (Three Qtr. C.T. Orange) Filter 285 (Flare Qtr. C.T. Crange) Filter 285 (Flare Qtr. C.T. Blue) Filter 285 (Three Qtr. C.T. Orange) Filter 285 (Flare Qtr. C.T. Crange) Filter 285 (Flare Qtr. C.T. Crange) Filter 285 (Flare Qtr. C.T. Crange) Filter 285 (Flare Qtr. C.T. Orange) Filter 285 (Flare Qtr. C.T. Orange) Filter 285 (Glacier Blue) Filter 352 (Glacier Blue) Filter 352 (Glacier Blue) Filter 364 (Filter C.T. Crange) Filter 352 (Glacier Blue) Filter 352 (Glacier Blue) Filter 364 (Filter Minus Green) Filter 352 (Glacier Blue) Filter 352 (Glacier Blue) Filter 352 (Flare Minus Crange) Filter 352 (Flare Minus Crange) Filter 352 (Glacier Blue) Filter 352 (Flare Minus Crange) Filter 352 (Glacier Blue) Filter 352 (Flare Minus Crange) Filter 352 (Flare Minus	C.G.	(commocu)	, ,						
Filter 165 (Daylight Blue) 130 132 51.0 51.8 Filter 169 (Lilac Tint) 133 135 52.2 52.9 Filter 170 (Deep Lavender) 136 138 53.3 54.1 Filter 172 (Lagoon Blue) 139 141 54.5 55.3 Filter 180 (Dark Lavender) 142 144 55.7 56.5 Filter 182 (Light Red) 145 147 56.9 57.6 Filter 194 (Surprise Pink) 148 150 58.0 58.8 Filter 197 (Alice Blue) 151 153 59.2 60.0 Filter 201 (Full C.T. Blue) 154 156 60.4 61.2 Filter 202 (Half C.T. Blue) 157 159 61.6 62.4 Filter 203 (Quarter C.T. Blue) 160 162 62.7 63.5 Filter 204 (Full C.T. Orange) 163 165 63.9 64.7 Filter 205 (Quarter C.T. Orange) 166 168 65.1 65.9 Filter 219 (Fluorescent Green) 169 171 66.3 67.1 Filter 247 (Filter Minus Green) 172 174 67.5 68.2 Filter 281 (Three Quarter C.T. Blue) 178 180 69.8 70.6 Filter 285 (Three Qtr. C.T. Orange) 181 183 71.0 71.8 Filter 285 (Glacier Blue) 184 186 72.2 72.9									
Filter 169 (Lilac Tint) 133 135 52.2 52.9 Filter 170 (Deep Lavender) 136 138 53.3 54.1 Filter 172 (Lagoon Blue) 139 141 54.5 55.3 Filter 180 (Dark Lavender) 142 144 55.7 56.5 Filter 182 (Light Red) 145 147 56.9 57.6 Filter 194 (Surprise Pink) 148 150 58.0 58.8 Filter 197 (Alice Blue) 151 153 59.2 60.0 Filter 201 (Full C.T. Blue) 154 156 60.4 61.2 Filter 202 (Half C.T. Blue) 157 159 61.6 62.4 Filter 203 (Quarter C.T. Blue) 160 162 62.7 63.5 Filter 204 (Full C.T. Orange) 163 165 63.9 64.7 Filter 206 (Quarter C.T. Orange) 166 168 65.1 65.9 Filter 247 (Filter Minus Green) 172 174 67.5 68.2 Filter 281 (Three Quarter C.T. Blue) 178 180 69.8 70.6 Filter 285 (Three Qtr. C.T. Orange)			, ,		1				
Filter 170 (Deep Lavender) Filter 172 (Lagoon Blue) Filter 180 (Dark Lavender) Filter 182 (Light Red) Filter 194 (Surprise Pink) Filter 197 (Alice Blue) Filter 201 (Full C.T. Blue) Filter 203 (Quarter C.T. Blue) Filter 204 (Full C.T. Orange) Filter 204 (Full C.T. Orange) Filter 207 (Fluorescent Green) Filter 248 (Half Minus Green) Filter 285 (Three Qtr. C.T. Orange) Filter 285 (Glacier Blue) Filter 285 (Flare Red) Filter 285 (Glacier Blue) Filter 308 (Sas State Stat									
Filter 172 (Lagoon Blue) 139 141 54.5 55.3 Filter 180 (Dark Lavender) 142 144 55.7 56.5 Filter 182 (Light Red) 145 147 56.9 57.6 Filter 194 (Surprise Pink) 148 150 58.0 58.8 Filter 197 (Alice Blue) 151 153 59.2 60.0 Filter 201 (Full C.T. Blue) 154 156 60.4 61.2 Filter 202 (Half C.T. Blue) 157 159 61.6 62.4 Filter 203 (Quarter C.T. Blue) 160 162 62.7 63.5 Filter 204 (Full C.T. Orange) 163 165 63.9 64.7 Filter 206 (Quarter C.T. Orange) 166 168 65.1 65.9 Filter 219 (Fluorescent Green) 169 171 66.3 67.1 Filter 248 (Half Minus Green) 172 174 67.5 68.2 Filter 281 (Three Quarter C.T. Blue) 178 180 69.8 70.6 Filter 352 (Glacier Blue) 184 186 72.2 72.9									
Filter 180 (Dark Lavender) Filter 182 (Light Red) Filter 194 (Surprise Pink) Filter 197 (Alice Blue) Filter 201 (Full C.T. Blue) Filter 202 (Half C.T. Blue) Filter 203 (Quarter C.T. Blue) Filter 204 (Full C.T. Orange) Filter 206 (Quarter C.T. Orange) Filter 219 (Fluorescent Green) Filter 248 (Half Minus Green) Filter 285 (Three Qtr. C.T. Orange) Filter 285 (Glacier Blue) Filter 352 (Glacier Blue) Filter 352 (Glacier Blue) Filter 36.5 Filter 36.7 Filter 36.7 Filter 36.7 Filter 36.7 Filter 36.7 Filter 37.7 Filter				_	1				
Filter 182 (Light Red) Filter 194 (Surprise Pink) Filter 197 (Alice Blue) Filter 197 (Alice Blue) Filter 201 (Full C.T. Blue) Filter 202 (Half C.T. Blue) Filter 203 (Quarter C.T. Blue) Filter 204 (Full C.T. Orange) Filter 204 (Full C.T. Orange) Filter 205 (Quarter C.T. Orange) Filter 206 (Quarter C.T. Orange) Filter 219 (Fluorescent Green) Filter 247 (Filter Minus Green) Filter 248 (Half Minus Green) Filter 281 (Three Quarter C.T. Blue) Filter 285 (Three Qtr. C.T. Orange) Filter 285 (Glacier Blue) Filter 352 (Glacier Blue) Filter 352 (Glacier Blue) Filter 360 Filter 352 (Glacier Blue) Filter 360 Fi					1				
Filter 194 (Surprise Pink) 148 150 58.0 58.8 Filter 197 (Alice Blue) 151 153 59.2 60.0 Filter 201 (Full C.T. Blue) 154 156 60.4 61.2 Filter 202 (Half C.T. Blue) 157 159 61.6 62.4 Filter 203 (Quarter C.T. Blue) 160 162 62.7 63.5 Filter 204 (Full C.T. Orange) 163 165 63.9 64.7 Filter 206 (Quarter C.T. Orange) 166 168 65.1 65.9 Filter 219 (Fluorescent Green) 169 171 66.3 67.1 Filter 247 (Filter Minus Green) 172 174 67.5 68.2 Filter 248 (Half Minus Green) 175 177 68.6 69.4 Filter 281 (Three Quarter C.T. Blue) 178 180 69.8 70.6 Filter 352 (Glacier Blue) 184 186 72.2 72.9					1				
Filter 197 (Alice Blue) 151 153 59.2 60.0 Filter 201 (Full C.T. Blue) 154 156 60.4 61.2 Filter 202 (Half C.T. Blue) 157 159 61.6 62.4 Filter 203 (Quarter C.T. Blue) 160 162 62.7 63.5 Filter 204 (Full C.T. Orange) 163 165 63.9 64.7 Filter 206 (Quarter C.T. Orange) 166 168 65.1 65.9 Filter 219 (Fluorescent Green) 169 171 66.3 67.1 Filter 247 (Filter Minus Green) 172 174 67.5 68.2 Filter 248 (Half Minus Green) 175 177 68.6 69.4 Filter 281 (Three Quarter C.T. Blue) 178 180 69.8 70.6 Filter 352 (Glacier Blue) 181 183 71.0 71.8 Filter 352 (Glacier Blue) 184 186 72.2 72.9				145					
Filter 201 (Full C.T. Blue) 154 156 60.4 61.2 Filter 202 (Half C.T. Blue) 157 159 61.6 62.4 Filter 203 (Quarter C.T. Blue) 160 162 62.7 63.5 Filter 204 (Full C.T. Orange) 163 165 63.9 64.7 Filter 206 (Quarter C.T. Orange) 166 168 65.1 65.9 Filter 219 (Fluorescent Green) 169 171 66.3 67.1 Filter 247 (Filter Minus Green) 172 174 67.5 68.2 Filter 248 (Half Minus Green) 175 177 68.6 69.4 Filter 281 (Three Quarter C.T. Blue) 178 180 69.8 70.6 Filter 352 (Glacier Blue) 184 186 72.2 72.9			, , ,	148	150	58.0	58.8		
Filter 202 (Half C.T. Blue) 157 159 61.6 62.4 Filter 203 (Quarter C.T. Blue) 160 162 62.7 63.5 Filter 204 (Full C.T. Orange) 163 165 63.9 64.7 Filter 206 (Quarter C.T. Orange) 166 168 65.1 65.9 Filter 219 (Fluorescent Green) 169 171 66.3 67.1 Filter 247 (Filter Minus Green) 172 174 67.5 68.2 Filter 248 (Half Minus Green) 175 177 68.6 69.4 Filter 281 (Three Quarter C.T. Blue) 178 180 69.8 70.6 Filter 352 (Glacier Blue) 184 186 72.2 72.9				151		59.2			
Filter 203 (Quarter C.T. Blue) 160 162 62.7 63.5 Filter 204 (Full C.T. Orange) 163 165 63.9 64.7 Filter 206 (Quarter C.T. Orange) 166 168 65.1 65.9 Filter 219 (Fluorescent Green) 169 171 66.3 67.1 Filter 247 (Filter Minus Green) 172 174 67.5 68.2 Filter 248 (Half Minus Green) 175 177 68.6 69.4 Filter 281 (Three Quarter C.T. Blue) 178 180 69.8 70.6 Filter 352 (Glacier Blue) 181 183 71.0 71.8 Filter 352 (Glacier Blue) 184 186 72.2 72.9						60.4			
Filter 204 (Full C.T. Orange) 163 165 63.9 64.7 Filter 206 (Quarter C.T. Orange) 166 168 65.1 65.9 Filter 219 (Fluorescent Green) 169 171 66.3 67.1 Filter 247 (Filter Minus Green) 172 174 67.5 68.2 Filter 248 (Half Minus Green) 175 177 68.6 69.4 Filter 281 (Three Quarter C.T. Blue) 178 180 69.8 70.6 Filter 285 (Three Qtr. C.T. Orange) 181 183 71.0 71.8 Filter 352 (Glacier Blue) 184 186 72.2 72.9				157			62.4		
Filter 206 (Quarter C.T. Orange) 166 168 65.1 65.9 Filter 219 (Fluorescent Green) 169 171 66.3 67.1 Filter 247 (Filter Minus Green) 172 174 67.5 68.2 Filter 248 (Half Minus Green) 175 177 68.6 69.4 Filter 281 (Three Quarter C.T. Blue) 178 180 69.8 70.6 Filter 285 (Three Qtr. C.T. Orange) 181 183 71.0 71.8 Filter 352 (Glacier Blue) 184 186 72.2 72.9				160	162	62.7	63.5		
Filter 219 (Fluorescent Green) 169 171 66.3 67.1 Filter 247 (Filter Minus Green) 172 174 67.5 68.2 Filter 248 (Half Minus Green) 175 177 68.6 69.4 Filter 281 (Three Quarter C.T. Blue) 178 180 69.8 70.6 Filter 285 (Three Qtr. C.T. Orange) 181 183 71.0 71.8 Filter 352 (Glacier Blue) 184 186 72.2 72.9			Filter 204 (Full C.T. Orange)	163	165	63.9	64.7		
Filter 247 (Filter Minus Green) 172 174 67.5 68.2 Filter 248 (Half Minus Green) 175 177 68.6 69.4 Filter 281 (Three Quarter C.T. Blue) 178 180 69.8 70.6 Filter 285 (Three Qtr. C.T. Orange) 181 183 71.0 71.8 Filter 352 (Glacier Blue) 184 186 72.2 72.9			Filter 206 (Quarter C.T. Orange)	166	168	65.1	65.9		
Filter 248 (Half Minus Green) 175 177 68.6 69.4 Filter 281 (Three Quarter C.T. Blue) 178 180 69.8 70.6 Filter 285 (Three Qtr. C.T. Orange) 181 183 71.0 71.8 Filter 352 (Glacier Blue) 184 186 72.2 72.9				169	171	66.3	67.1		
Filter 281 (Three Quarter C.T. Blue) 178 180 69.8 70.6 Filter 285 (Three Qtr. C.T. Orange) 181 183 71.0 71.8 Filter 352 (Glacier Blue) 184 186 72.2 72.9				172	174	67.5	68.2		
Filter 285 (Three Qtr. C.T. Orange) 181 183 71.0 71.8 Filter 352 (Glacier Blue) 184 186 72.2 72.9			Filter 248 (Half Minus Green)	175	177	68.6	69.4		
Filter 352 (Glacier Blue) 184 186 72.2 72.9				178	180				
			1 0 1	181	183				
Filter 353 (Lighter Rlue) 187 189 73 3 74 1			Filter 352 (Glacier Blue)	184	186	72.2	72.9		
			Filter 353 (Lighter Blue)	187	189	73.3	74.1		
Filter 507 (Madge) 190 192 74.5 75.3			F11 507 () 4 1 3	190	192	74.5	75.3		
Filter 778 (Millennium Gold) 193 195 75.7 76.5			Filter 507 (Madge)	170	1,72				
Filter 793 (Vanity Fair) 196 198 76.9 77.6							76.5		
Filter 798 (Chrysalis Pink) 199 201 78.0 78.8			Filter 778 (Millennium Gold)	193	195	75.7			

	Ī	HSI scroll, stop at first color	202	204	79.2	80.0		Snap
16	Color wheel	HSI scroll slow → fast	205	252	80.4	98.8	0	Fade
ctd.	(continued)	HSI scroll, stop at current color	253	255	99.2	100		Snap
	Color	Open	0	9	0	3.5		Snap
17	Temperature Control	Fade through color temperatures of 10 000 K to 2 500 K stepless (interpolation)	10	255	4.3	100	0	Fade
		HQ (high quality), saturated color	0	9	0	3.5		Snap
	CQC (Color	Crossfade, saturated to unsaturated color	10	117	3.9	45.9		Fade
18	Quality	HQ (high quality), unsaturated color	118	127	46.3	49.8	0	Cn an
10	Control) /	HO (high output), unsaturated color	128	137	50.2	53.7	U	Snap
	Saturation	Crossfade, unsaturated to saturated color	138	245	54.1	96.1		Fade
		HO (high output), saturated color	246	255	96.5	100		Snap
		Off (no correction)	0	9	0	3.5		Snap
		Full plus magenta +100%	10	10	3.9	3.9		зпар
19	M/G shift	Plus magenta +99% → +1%	11	124	4.3	48.6	0	Fade
''	741/ 5 311111	Neutral / no correction	125	140	49.0	54.9	0	Snap
		Plus green +1% → +99%	141	254	55.3	99.6		Fade
		Full plus green +100%	255	255	100	100		Snap
		Off	0	9	0	3.5		
		Tungsten ACL 250W/28V	10	19	3.9	7.5		
		Tungsten Blinder 650W/120V	20	29	7.8	11.4		
		Tungsten 750W/80V	30	39	11.8	15.3		
		Tungsten 1000W/240V	40	49	15.7	19.2		
		Tungsten 1200W/240V	50	59	19.6	23.1		
		Tungsten 2000W/230V	60	69	23.5	27.1		
		Tungsten 2500W/230V	70	79	27.5	31.0		
		Tungsten 5000W/230V	80	89	31.4	34.9		
20	Tungsten	No function (off)	90	120	35.3	47.1	0	Snap
	effect	Off	120	139	47.1	54.5	Ü	onap
		FX Tungsten ACL 250W/28V	140	149	54.9	58.4		
		FX Tungsten Blinder 650W/120V	150	159	58.8	62.4		
		FX Tungsten 750W/80V	160	169	62.7	66.3		
		FX Tungsten 1000W/240V	170	179	66.7	70.2		
		FX Tungsten 1200W/240V	180	189	70.6	74.1		
		FX Tungsten 2000W/230V	190	199	74.5	78.0		
		FX Tungsten 2500W/230V	200	209	78.4	82.0		
		FX Tungsten 5000W/230V	210	219	82.4	85.9		
		No function (off)	220	255	86.3	100		

		Main Module and Sub Module HTP (highest value takes priority)	0	9	0	3.5		
		Main only (Main Module color takes priority)	10	19	3.9	7.5		
		Sub only (Sub Module color takes priority)	20	29	7.8	11.4		
		Main and Sub additive (Sub Module color value added to Main Module color value)	30	39	11.8	15.3		Snap
		Main minus Sub Module subtractive (Sub Module color value subtracted from Main)	40	49	15.7	19.2		
21	Mix priority	Sub Module minus main subtractive (Main Module color value subtracted from Sub Module)	50	59	19.6	23.1	0	
		TrueColor 1: Main over Sub – snap	60	69	23.5	27.1		Spap
		TrueColor 2: Sub over Main – snap	70	79	27.5	31.0		Snap
		TrueColor 3: Main over Sub – crossfade	80	89	31.4	34.9		Fade
		TrueColor 4: Sub over Main – crossfade	90	99	35.3	38.8		Fade
		No function	100	127	39.2	49.8		
		Main Module only	128	130	50.2	51.0		Snap
		Crossfading Main → HTP	131	190	51.4	74.5		Fade
		Main and Sub Modules (HTP)	191	192	74.9	75.3		Snap
		Crossfading HTP → Sub	193	252	75.7	98.8		Fade
		Sub Module only	253	255	99.2	100		Snap

Sub Module: second layer control

22	Intensity coarse	Intensity 0 → 100%	0	65535	0	100	0	Fade
23	Intensity fine		O	00000	O	100	O	rade
	,	Closed	0	4	0	1.6		Snap
		Single flash if value changed within the range $005 \rightarrow 009$	5	9	2.0	3.5		Fade
		Pulse slow \rightarrow fast	10	39	3.9	15.3	0	Fade
		Pulse opening slow → fast	40	69	15.7	27.1		Fade
24	Shutter	Pulse closing slow → fast	70	99	27.5	38.8	0	Fade
		Double flash slow → fast	100	129	39.2	50.6		Fade
		Strobe random pixel slow → fast	130	159	51.0	62.4		Fade
		Strobe random all slow → fast	160	199	62.7	78.0		Fade
		Strobe sync all pixel slow → fast	200	250	78.4	98.0		Fade
		Open	251	255	98.4	100		Snap
		Off (all pixels active)	0	9	0	3.5		
		Static Pattern 01	10	11	3.9	4.3		
		Static Pattern 02	12	13	4.7	5.1		
		Static Pattern 03	14	15	5.5	5.9		
		Static Pattern 04	16	17	6.3	6.7		
25	Pattern	Static Pattern 05	18	19	7.1	7.5	0	Snan
25	selection	Static Pattern 06	20	21	7.8	8.2	U	Snap
		Static Pattern 07	22	23	8.6	9.0		
		Static Pattern 08	24	25	9.4	9.8		
		Static Pattern 09	26	27	10.2	10.6		
		Static Pattern 10	28	29	11.0	11.4		
		Static Pattern 11	30	31	11.8	12.2		

Sub I	Module: sec	ond layer control (continued)						
		Static Pattern 12	32	33	12.5	12.9		
		Static Pattern 13	34	35	13.3	13.7		
		Static Pattern 14	36	37	14.1	14.5		
		Static Pattern 15	38	39	14.9	15.3		
		Static Pattern 16	40	41	15.7	16.1		
		Static Pattern 17	52	43	20.4	16.9		
		Static Pattern 18	44	45	17.3	17.6		
		Static Pattern 19	46	47	18.0	18.4		
		Static Pattern 20	48	49	18.8	19.2		
		Static Pattern 21	50	51	19.6	20.0		
		Static Pattern 22	52	53	20.4	20.8		
		Static Pattern 23	54	55	21.2	21.6		
		Static Pattern 24	56	57	22.0	22.4		
		Static Pattern 25	58	59	22.7	23.1		
		Static Pattern 26	60	61	23.5	23.9		
		Static Pattern 27	62	63	24.3	24.7		
		Static Pattern 28	64	65	25.1	25.5		
		Static Pattern 29	66	67	25.9	26.3		
		Static Pattern 30	68	69	26.7	27.1		
		Static Pattern 31	70	71	27.5	27.8		
		Static Pattern 32	72	73	28.2	28.6		
		Static Pattern 33	74	75	29.0	29.4		
		Static Pattern 34	76	77	29.8	30.2		
		Static Pattern 35	78	79	30.6	31.0		
		Static Pattern 36	80	81	31.4	31.8		
		Static Pattern 37	82	83	32.2	32.5		
25	Pattern	Static Pattern 38	84	85	32.9	33.3		
ctd.	selection	Static Pattern 39	86	87	33.7	34.1	0	Snap
	continued	Static Pattern 40	88	89	34.5	34.9		
		Static Pattern 41	90	91	35.3	35.7		
		Static Pattern 42	92	93	36.1	36.5		
		Static Pattern 43 Static Pattern 44	94 96	95 97	36.9 37.6	37.3 38.0		
		Static Pattern 45	98	99	38.4	38.8		
		Static Pattern 46	100	101	39.2	39.6		
		Static Pattern 47	100	103	40.0	40.4		
		Static Pattern 48	104	105	40.8	41.2		
		Static Pattern 49	104	103	41.6	42.0		
		Static Pattern 50	108	109	42.4	42.7		
		Static Pattern 51	110	111	43.1	43.5		
		Static Pattern 52	112	113	43.9	44.3		
			114	115	44.7	45.1		
		ISIGUE POHEM 53						
		Static Pattern 53 Static Pattern 54				45 9		
		Static Pattern 54	116	117	45.5	45.9 46.7		
		Static Pattern 54 Static Pattern 55	116 118	117 119	45.5 46.3	46.7		
		Static Pattern 54 Static Pattern 55 Static Pattern 56	116 118 120	117 119 121	45.5 46.3 47.1	46.7 47.5		
		Static Pattern 54 Static Pattern 55 Static Pattern 56 Static Pattern 57	116 118 120 122	117 119 121 123	45.5 46.3 47.1 47.8	46.7 47.5 48.2		
		Static Pattern 54 Static Pattern 55 Static Pattern 56 Static Pattern 57 Static Pattern 58	116 118 120 122 124	117 119 121 123 125	45.5 46.3 47.1 47.8 48.6	46.7 47.5 48.2 49.0		
		Static Pattern 54 Static Pattern 55 Static Pattern 56 Static Pattern 57 Static Pattern 58 Static Pattern 59	116 118 120 122 124 126	117 119 121 123 125 127	45.5 46.3 47.1 47.8 48.6 49.4	46.7 47.5 48.2 49.0 49.8		
		Static Pattern 54 Static Pattern 55 Static Pattern 56 Static Pattern 57 Static Pattern 58 Static Pattern 59 Dynamic Pattern 01	116 118 120 122 124 126 128	117 119 121 123 125 127 129	45.5 46.3 47.1 47.8 48.6 49.4 50.2	46.7 47.5 48.2 49.0 49.8 50.6		
		Static Pattern 54 Static Pattern 55 Static Pattern 56 Static Pattern 57 Static Pattern 58 Static Pattern 59 Dynamic Pattern 01 Dynamic Pattern 02	116 118 120 122 124 126 128 130	117 119 121 123 125 127 129 131	45.5 46.3 47.1 47.8 48.6 49.4 50.2 51.0	46.7 47.5 48.2 49.0 49.8 50.6 51.4		
		Static Pattern 54 Static Pattern 55 Static Pattern 56 Static Pattern 57 Static Pattern 58 Static Pattern 59 Dynamic Pattern 01 Dynamic Pattern 02 Dynamic Pattern 03	116 118 120 122 124 126 128 130 132	117 119 121 123 125 127 129 131 133	45.5 46.3 47.1 47.8 48.6 49.4 50.2 51.0 51.8	46.7 47.5 48.2 49.0 49.8 50.6 51.4 52.2		
		Static Pattern 54 Static Pattern 55 Static Pattern 56 Static Pattern 57 Static Pattern 58 Static Pattern 59 Dynamic Pattern 01 Dynamic Pattern 02 Dynamic Pattern 03 Dynamic Pattern 04	116 118 120 122 124 126 128 130 132	117 119 121 123 125 127 129 131 133 135	45.5 46.3 47.1 47.8 48.6 49.4 50.2 51.0 51.8 52.5	46.7 47.5 48.2 49.0 49.8 50.6 51.4 52.2 52.9		
		Static Pattern 54 Static Pattern 55 Static Pattern 56 Static Pattern 57 Static Pattern 58 Static Pattern 59 Dynamic Pattern 01 Dynamic Pattern 02 Dynamic Pattern 03 Dynamic Pattern 04 Dynamic Pattern 05	116 118 120 122 124 126 128 130 132 134	117 119 121 123 125 127 129 131 133 135	45.5 46.3 47.1 47.8 48.6 49.4 50.2 51.0 51.8 52.5 53.3	46.7 47.5 48.2 49.0 49.8 50.6 51.4 52.2 52.9 53.7		
		Static Pattern 54 Static Pattern 55 Static Pattern 56 Static Pattern 57 Static Pattern 58 Static Pattern 59 Dynamic Pattern 01 Dynamic Pattern 02 Dynamic Pattern 03 Dynamic Pattern 04	116 118 120 122 124 126 128 130 132	117 119 121 123 125 127 129 131 133 135	45.5 46.3 47.1 47.8 48.6 49.4 50.2 51.0 51.8 52.5	46.7 47.5 48.2 49.0 49.8 50.6 51.4 52.2 52.9		

	1	gyer control (continued)		1.40		-		1
		Dynamic Pattern 08	142	143	55.7	56.1		
		Dynamic Pattern 09	144	145	56.5	56.9		
		Dynamic Pattern 10	146	147	57.3	57.6		
		Dynamic Pattern 11	148	149	58.0	58.4		
		Dynamic Pattern 12	150	151	58.8	59.2		
		Dynamic Pattern 13	152	153	59.6	60.0		
		Dynamic Pattern 14	154	155	60.4	60.8		
		Dynamic Pattern 15	156	157	61.2	61.6		
		Dynamic Pattern 16	158	159	62.0	62.4		
		Dynamic Pattern 17	160	161	62.7	63.1		
		Dynamic Pattern 18	162	163	63.5	63.9		
		Dynamic Pattern 19	164	165	64.3	64.7		
		Dynamic Pattern 20	166	167	65.1	65.5		
		Dynamic Pattern 21	168	169	65.9	66.3		
		Dynamic Pattern 22	170	171	66.7	67.1		
		Dynamic Pattern 23	172	173	67.5	67.8		
		Dynamic Pattern 24	174	175	68.2	68.6		
		Dynamic Pattern 25	176	177	69.0	69.4		
		Dynamic Pattern 26	178	179	69.8	70.2		
		Dynamic Pattern 27	180	181	70.6	71.0		
		Dynamic Pattern 28	182	183	71.4	71.8		
		Dynamic Pattern 29	184	185	72.2	72.5		
		Dynamic Pattern 30	186	187	72.9	73.3		
		Dynamic Pattern 31	188	189	73.7	74.1		
		Dynamic Pattern 32	190	191	74.5	74.9		
		Dynamic Pattern 33	192	193	75.3	75.7		
	Dallaria sala alian	Dynamic Pattern 34	194	195	76.1	76.5		
5	Pattern selection	Dynamic Pattern 35	196	197	76.9	77.3	0	Snap
	(continued)	Dynamic Pattern 36	198	199	77.6	78.0		·
		Dynamic Pattern 37	200	201	78.4	78.8		
		Dynamic Pattern 38	202	203	79.2	79.6		
		Dynamic Pattern 39	204	205	80.0	80.4		
		Dynamic Pattern 40	206	207	80.8	81.2		
		Dynamic Pattern 41	208	209	81.6	82.0		
		Dynamic Pattern 42	210	211	82.4	82.7		
		Dynamic Pattern 43	212	213	83.1	83.5		
		Dynamic Pattern 44	214	215	83.9	84.3		
		Dynamic Pattern 45	216	217	84.7	85.1		
		Dynamic Pattern 46	218	219	85.5	85.9		
		Dynamic Pattern 47	220	221	86.3	86.7		
		Dynamic Pattern 48	222	223	87.1	87.5		
		Dynamic Pattern 49	224	225	87.8	88.2		
		Dynamic Pattern 50	226	227	88.6	89.0		
		Special Pattern 01	228	229	89.4	89.8		
		Special Pattern 02	230	231	90.2	90.6		
		Special Pattern 03	232	233	91.0	91.4		
		Special Pattern 04	234	235	91.8	92.2		
		Special Pattern 05	236	237	92.5	92.9		
		Special Pattern 06	238	239	93.3	93.7		
		Special Pattern 07	240	241	94.1	94.5		
		Special Pattern 08	242	243	94.9	95.3		
	I	Special Pattern 09	244	245	95.7	96.1		
		C	041	0.47	015	0/0		
		Special Pattern 10 Special Pattern 11	246 248	247 249	96.5 97.3	96.9 97.6		

Random Pixel

250

255 98.0

100

		ayer commor (commoca)						
		Stop (first pattern step)	0	2	0.0	0.8		
		CW fast \rightarrow slow (run pattern step 1 \rightarrow n)	3	63	1.2	24.7		
		Stop at current position	64	66	25.1	25.9		
		CCW slow → fast	67	127	26.3	49.8		
		(run pattern step $n \rightarrow 1$)						
		Pattern Step 01	128	129	50.2	50.6		
		Pattern Step 02	130	131	51.0	51.4		
		Pattern Step 03	132	133	51.8	52.2		
		Pattern Step 04	134	135	52.5	52.9		
		Pattern Step 05	136	137	53.3	53.7		
		Pattern Step 06	138	139	54.1	54.5		
		Pattern Step 07	140	141	54.9	55.3		
		Pattern Step 08	142	143	55.7	56.1		
		Pattern Step 09	144	145	56.5	56.9		
		Pattern Step 10	146	147	57.3	57.6		
		Pattern Step 11	148	149	58.0	58.4		
		Pattern Step 12	150	151	58.8	59.2		
		Pattern Step 13	152	153	59.6	60.0		
		Pattern Step 14	154	155	60.4	8.06		
		Pattern Sep 15	156	157	61.2	61.6		
		Pattern Step 16	158	159	62.0	62.4		
		Pattern Step 17	160	161	62.7	63.1		
		Pattern Step 18	162	163	63.5	63.9		
		Pattern Step 19	164	165	64.3	64.7		
		Pattern Step 20	166	167	65.1	65.5		
26	Pattern step /	Pattern Step 21	168	169	65.9	66.3	0	C 10 0110
ctd.	speed continued	Pattern Step 22	170	171	66.7	67.1	0	Snap
		Pattern Step 23	172	173	67.5	67.8		
		Pattern Step 24	174	175	68.2	68.6		
		Pattern Step 25	176	177	69.0	69.4		
		Pattern Step 26	178	179	69.8	70.2		
		Pattern Step 27	180	181	70.6	71.0		
		Pattern Step 28	182	183	71.4	71.8		
		Pattern Step 29	184	185	72.2	72.5		
		Pattern Step 30	186	187	72.9	73.3		
		Pattern Step 31	188	189	73.7	74.1		
		Pattern Step 32	190	191	74.5	74.9		
		Pattern Step 33	192	193	75.3	75.7		
		Pattern Step 34	194	195	76.1	76.5		
		Pattern Step 35	196	197	76.9	77.3		
		Pattern Step 36	198	199	77.6	78.0		
		Pattern Step 37	200	201	78.4	78.8		
		Pattern Step 41	208	209	81.6	82.0		
		Pattern Step 42	210	211	82.4	82.7		
		Pattern Step 43	212	213	83.1	83.5		
		Pattern Step 41	208	209	81.6	82.0		
		Pattern Step 42	210	211	82.4	82.7		
		Pattern Step 43	212	213	83.1	83.5		
		Pattern Step 44	214	215	83.9	84.3		
		Pattern Step 45	216	217	84.7	85.1		
		Pattern Step 46	218	219	85.5	85.9		
		Pattern Step 47	220	221	86.3	86.7		
		Pattern Step 48	222	223	87.1	87.5		
	l .							

		Pattern Step 49 Pattern Step 50 Pattern Step 51	224 226 228	225 227 229	87.8 88.6 89.4	88.2 89.0 89.8		
		Pattern Step 51	228	229	89 4	2Q Q		
					07.1	07.0		
		Pattern Step 52	230	231	90.2	90.6		
		Pattern Step 53	232	233	91.0	91.4		
		Pattern Step 54	234	235	91.8	92.2		
		Pattern Step 55	236	237	92.5	92.9		
26 I	Pattern step /	Pattern Step 56	238	239	93.3	93.7	0	C to cuto
ctd.	speed continued	Pattern Step 57	240	241	94.1	94.5	0	Snap
		Pattern Step 58	242	243	94.9	95.3		
		Pattern Step 59	244	245	95.7	96.1		
		Pattern Step 60	246	247	96.5	96.9		
		Pattern Step 61	248	249	97.3	97.6		
		Pattern Step 62	250	251	98.0	98.4		
		Pattern Step 63	252	253	98.8	99.2		
		Pattern Step 64	254	255	99.6	100.0		
		Off (no crossfading, Snap)	0	9	0	3.5		Snap
		Crossfading:						
		Snap → min. Xfade → max. Xfade			0.0	40.0		l
		(fade in and fade out times are	10	127	3.9	49.8		Fade
	Pattern step	identical)						
	crossfading	Off (no crossfading, Snap)	128	137	50.2	53.7	0	Snap
	(from one step to	Crossfading with tail:						
- '	next)	Snap \rightarrow min. Xfade with tail \rightarrow max.						
		Xfade with tail	138	255	54.1	100		Fade
		(fade in time is shorter than fade						
		out time)						
		Off (snap from one pattern to next)	0	9	0	3.5		Snap
		Normal transition (snap → fade 5s)	10	63	3.9	24.7		Fade
		Off (snap from one pattern to next)	64	73	25.1	28.6		Snap
l l	Pattern transition	FOB (Fade Over Blackout) transition	7.4	107	00.0	40.0		
28 ((from one pattern	$(snap \rightarrow fade 5s)$	74	127	29.0	49.8	0	Fade
i	to next)	Off (snap from one pattern to next)	128	137	50.2	53.7		Snap
		FOF (Fade Over Full) transition	138	101	E 4 1	74.9		
		$(snap \rightarrow fade 5s)$	130	191	54.1	74.9		Fade
		No function	192	255	75.3	100.0		
		Off	0	0	0	0		
١.	Fixture total	1 fixture in total	1	1	0.4	0.4		
79		2 fixtures in total	2	2	0.8	0.8	0	Snap
- '	number	3254 fixtures in total	3	254	1.2	99.6		
		255 fixtures in total	255	255	100	100		
		Off	0	0	0	0		
		Fixture in position 1	1	1	0.4	0.4		
30 I	Fixture position	Fixture in position 2	2	2	0.8	0.8	0	Snap
	•	Fixture in position 3 254	3	254	1.2	99.6		
		Fixture in position 255	255	255	100	100		
21	Red,	·					^	FI
	pixel 01-18	Intensity 0 → 100%	0	255	0	100	0	Fade
	Green,	1.1		055	_	100		Fade
- 1	Olccii,			166	. ()	100	0	I FAMA
32	pixel 01-18	Intensity 0 → 100%	0	255	0	100	O	raac
32		Intensity $0 \rightarrow 100\%$ Intensity $0 \rightarrow 100\%$	0	255	0	100	0	Fade

DMX Mode 3: Segments

48 DMX Channels

Cho	DMX annel Command range Percent		Default DMX	Fade				
Ма	in Module: basic	control						
1 2	Tilt coarse Tilt fine	Tilt back → front	0	65535	0	100	32768	Fade
3	Intensity coarse Intensity fine	Intensity 0 → 100%	0	65535	0	100	32768	Fade
	,	Closed	0	4	0	1.6		Snap
		Single flash each time value is changed within range $005 \rightarrow 009$	5	9	2.0	3.5		Snap
		Pulse slow \rightarrow fast	10	39	3.9	15.3		Fade
		Opening pulse slow → fast	40	69	15.7	27.1		Fade
5	Shutter	Closing pulse slow → fast	70	99	27.5	38.8	255	Fade
		Double flash slow → fast	100	129	39.2	50.6		Fade
		Random pixel strobe slow \rightarrow fast	130	159	51.0	62.4		Fade
		Random all strobe slow → fast	160	199	62.7	78.0		Fade
		Strobe sync all pixels slow → fast	200	250	78.4	98.0		Fade
		Open	251	255	98.4	100		Snap
6	Zoom	Zoom narrow → wide	0	255	0	100	0	Fade
7	Control/Settings	See 'Control /	Settings	channel [®]	on pag	e 79		
9		[1] RGB - Red coarse [2] RGBL - Red coarse [3] x;y - x coarse [1] RGB - Red fine [2] RGBL - Red fine [3] x;y - x fine	0	65535	0	100	65535	Fade
10	RGB / RGBL / x,y color control (see also 'Key to	[1] RGB - Green coarse [2] RGBL - Green coarse [3] x;y - y coarse [1] RGB - Green fine [2] RGBL - Green fine [3] x;y - y fine	0	65535	0	100	65535	Fade
12	conversion of x and y coordinates' on page 8181)	[1] RGB – Blue coarse[2] RGBL - Blue coarse[3] x;y – not used	0	65535	0	100	65535	Fade
13	page 8181)	[1] RGB - Blue fine [2] RGBL - Blue fine [3] x;y - not used	Ĵ	3333		. 30	3330	. 2.40
14		[1] RGB - not used [2] RGBL - Lime coarse [3] x;y - not used	0	65535	0	100	65535	Fade
15		[1] RGB - not used [2] RGBL - Lime fine [3] x;y - not used						

		Common (Comminuea)						1
		Open	0	9	0	3.5		
		Filter 004 (Medium Bastard Amber)	10	12	3.9	4.7		
		Filter 019 (Fire)	13	15	5.1	5.9		
		Filter 025 (Sunset Red)	16	18	6.3	7.1		
		Filter 026 (Bright Red)	19	21	7.5	8.2		
		Filter 036 (Medium Pink)	22	24	8.6	9.4		
		Filter 049 (Medium Purple)	25	27	9.8	10.6		
		Filter 058 (Lavender)	28	30	11.0	11.8		
		Filter 068 (Sky Blue)	31	33	12.2	12.9		
		Filter 088 (Lime Green)	34	36	13.3	14.1		
		Filter 089 (Moss Green)	37	39	14.5	15.3		
		Filter 090 (Dark Yellow Green)	40	42	15.7	16.5		
		Filter 102 (Light Amber)	43	45	16.9	17.6		
		Filter 103 (Straw)	46	48	18.0	18.8		
		Filter 106 (Primary Red)	49	51	19.2	20.0		
		Filter 111 (Dark Pink)	52	54	20.4	21.2		
		Filter 115 (Peacock Blue)	55	57	21.6	22.4		
		Filter 117 (Steel Blue)	58	60	22.7	23.5		
		Filter 118 (Light Blue)	61	63	23.9	24.7		
		Filter 121 (Filter Green)	64	66	25.1	25.9		
		Filter 122 (Fern Green)	67	69	26.3	27.1		
		Filter 124 (Dark Green)	70	72	27.5	28.2		
		Filter 126 (Mauve)	73	75	28.6	29.4		
		Filter 128 (Bright Pink)	76	78	29.8	30.6		
	Color wheel	Filter 131 (Marine Blue)	79	81	31.0	31.8		
	(see also	Filter 132 (Medium Blue)	82	84	32.2	32.9		
16	'Color wheel	Filter 134 (Golden Amber)	85	87	33.3	34.1	0	Snap
10	specifications'	Filter 135 (Deep Golden Amber)	88	90	34.5	35.3	U	Silap
	on page 82)	Filter 136 (Pale Lavender)	91	93	35.7	36.5		
	011 page 62)	Filter 137 (Special Lavender)	94	96	36.9	37.6		
		Filter 138 (Pale Green)	97	99	38.0	38.8		
		Filter 140 (Summer Blue)	100	102	39.2	40.0		
		Filter 141 (Bright Blue)	103	105	40.4	41.2		
		, ,						
		l Filter 164 (Flame Red)						
				1.37)	51()	51.8		
		Filter 165 (Daylight Blue)	130					
		Filter 165 (Daylight Blue) Filter 169 (Lilac Tint)	133	135	52.2	52.9		
		Filter 165 (Daylight Blue) Filter 169 (Lilac Tint) Filter 170 (Deep Lavender)	133 136	135 138	52.2 53.3	52.9 54.1		
		Filter 165 (Daylight Blue) Filter 169 (Lilac Tint) Filter 170 (Deep Lavender) Filter 172 (Lagoon Blue)	133 136 139	135 138 141	52.2 53.3 54.5	52.9 54.1 55.3		
		Filter 165 (Daylight Blue) Filter 169 (Lilac Tint) Filter 170 (Deep Lavender) Filter 172 (Lagoon Blue) Filter 180 (Dark Lavender)	133 136 139 142	135 138	52.2 53.3 54.5 55.7	52.9 54.1 55.3 56.5		
		Filter 165 (Daylight Blue) Filter 169 (Lilac Tint) Filter 170 (Deep Lavender) Filter 172 (Lagoon Blue) Filter 180 (Dark Lavender) Filter 182 (Light Red)	133 136 139	135 138 141	52.2 53.3 54.5 55.7 56.9	52.9 54.1 55.3 56.5 57.6		
		Filter 165 (Daylight Blue) Filter 169 (Lilac Tint) Filter 170 (Deep Lavender) Filter 172 (Lagoon Blue) Filter 180 (Dark Lavender)	133 136 139 142	135 138 141 144	52.2 53.3 54.5 55.7	52.9 54.1 55.3 56.5		
		Filter 165 (Daylight Blue) Filter 169 (Lilac Tint) Filter 170 (Deep Lavender) Filter 172 (Lagoon Blue) Filter 180 (Dark Lavender) Filter 182 (Light Red)	133 136 139 142 145	135 138 141 144 147	52.2 53.3 54.5 55.7 56.9	52.9 54.1 55.3 56.5 57.6		
		Filter 165 (Daylight Blue) Filter 169 (Lilac Tint) Filter 170 (Deep Lavender) Filter 172 (Lagoon Blue) Filter 180 (Dark Lavender) Filter 182 (Light Red) Filter 194 (Surprise Pink) Filter 197 (Alice Blue) Filter 201 (Full C.T. Blue)	133 136 139 142 145 148	135 138 141 144 147 150	52.2 53.3 54.5 55.7 56.9 58.0	52.9 54.1 55.3 56.5 57.6 58.8		
		Filter 165 (Daylight Blue) Filter 169 (Lilac Tint) Filter 170 (Deep Lavender) Filter 172 (Lagoon Blue) Filter 180 (Dark Lavender) Filter 182 (Light Red) Filter 194 (Surprise Pink) Filter 197 (Alice Blue)	133 136 139 142 145 148 151	135 138 141 144 147 150 153	52.2 53.3 54.5 55.7 56.9 58.0 59.2	52.9 54.1 55.3 56.5 57.6 58.8 60.0		
		Filter 165 (Daylight Blue) Filter 169 (Lilac Tint) Filter 170 (Deep Lavender) Filter 172 (Lagoon Blue) Filter 180 (Dark Lavender) Filter 182 (Light Red) Filter 194 (Surprise Pink) Filter 197 (Alice Blue) Filter 201 (Full C.T. Blue)	133 136 139 142 145 148 151 154	135 138 141 144 147 150 153 156	52.2 53.3 54.5 55.7 56.9 58.0 59.2 60.4	52.9 54.1 55.3 56.5 57.6 58.8 60.0 61.2		
		Filter 143 (Pale Navy Blue) Filter 147 (Apricot) Filter 148 (Bright Rose) Filter 152 (Pale Gold) Filter 154 (Pale Rose) Filter 157 (Pink) Filter 162 (Bastard Amber) Filter 164 (Flame Red)	106 109 112 115 118 121 124 127	108 111 114 117 120 123 126 129 132	41.6 42.7 43.9 45.1 46.3 47.5 48.6 49.8 51.0	42.4 43.5 44.7 45.9 47.1 48.2 49.4 50.6 51.8		

Maii	Module. busi	c control (continued)						
		Filter 206 (Quarter C.T. Orange)	166	168	65.1	65.9		
		Filter 219 (Fluorescent Green)	169	171	66.3	67.1		
		Filter 247 (Filter Minus Green)	172	174	67.5	68.2		
		Filter 248 (Half Minus Green)	175	177	68.6	69.4		
		Filter 281 (Three Quarter C.T. Blue)	178	180	69.8	70.6		
		Filter 285 (Three Qtr. C.T. Orange)	181	183	71.0	71.8		6
		Filter 352 (Glacier Blue)	184	186	72.2	72.9		Snap
16	Color wheel	Filter 353 (Lighter Blue)	187	189	73.3	74.1	0	
ctd.	(continued)	Filter 507 (Madge)	190	192	74.5	75.3		
		Filter 778 (Millennium Gold)	193	195	75.7	76.5		
		Filter 793 (Vanity Fair)	196	198	76.9	77.6		
		Filter 798 (Chrysalis Pink)	199	201	78.0	78.8		
		HSI scroll, stop at first color	202	204	79.2	80.0		Snap
		HSI scroll slow → fast	205	252	80.4	98.8		Fade
		HSI scroll, stop at current color	253	255	99.2	100		Snap
	Calar	Open	0	9	0	3.5		Snap
17	Color Temperature	Fade through color temperatures					0	
''	Control	of 10 000 K to 2 500 K stepless	10	255	4.3	100	O	Fade
		(interpolation)				_		ļ _
		HQ (high quality), saturated color	0	9	0	3.5		Snap
		Crossfade, saturated to	10	117	3.9	45.9		Fade
	CQC (Color Quality Control) / Saturation	unsaturated color						
		HQ (high quality), unsaturated	118	127	46.3	49.8		
18		color					0	Snap
		HO (high output), unsaturated color	128 137	50.2	53.7			
		Crossfade, unsaturated to						
		saturated color	138	245	54.1	96.1		Fade
		HO (high output), saturated color	246	255	96.5	100		Snap
		Off (no correction)	0	9	0	3.5		
		Full plus magenta +100%	10	10	3.9	3.9		Snap
		Plus magenta +99% → +1%	11	124	4.3	48.6		Fade
19	M/G shift	Neutral / no correction	125	140	49.0	54.9	0	Snap
		Plus green +1% → +99%	141	254	55.3	99.6		Fade
		Full plus green +100%	255	255	100	100		Snap
		Off	0	9	0	3.5		
		Tungsten ACL 250W/28V	10	19	3.9	7.5		
		Tungsten Blinder 650W/120V	20	29	7.8	11.4		
		Tungsten 750W/80V	30	39	11.8	15.3		
		Tungsten 1000W/240V	40	49	15.7	19.2		
		Tungsten 1200W/240V	50	59	19.6	23.1		
	Tungston	Tungsten 2000W/230V	60	69	23.5	27.1		
20	Tungsten effect	Tungsten 2500W/230V	70	79	27.5	31.0	0	Snap
	elleci	Tungsten 5000W/230V	80	89	31.4	34.9		
		No function (off)	90	120	35.3	47.1		
		Off	120	139	47.1	54.5		
		FX Tungsten ACL 250W/28V	140	149	54.9	58.4		
	F	FX Tungsten Blinder 650W/120V	150	159	58.8	62.4		
		FX Tungsten 750W/80V	160	169	62.7	66.3		
		FX Tungsten 1000W/240V	170	179	66.7	70.2		

		FX Tungsten 1200W/240V	180	189	70.6	74.1		
20	Tungsten	FX Tungsten 2000W/230V	190	199	74.5	78.0		
ctd.	effect	FX Tungsten 2500W/230V	200	209	78.4	82.0	0	Snap
Ciu.	(continued)	FX Tungsten 5000W/230V	210	219	82.4	85.9		
		No function (off)	220	255	86.3	100		
		Main Module and Sub Module HTP (highest value takes priority)	0	9	0	3.5		
		Main only (Main Module color takes priority)	10	19	3.9	7.5		
		Sub only (Sub Module color takes priority)	olor takes 20 29 7	7.8	11.4			
		Main and Sub additive (Sub Module color value added to Main Module color value)	30	39	11.8	15.3		Snap
		Main minus Sub Module subtractive (Sub Module color value subtracted from Main)	40	49	15.7	19.2		
21	Mix priority	Sub Module minus main subtractive (Main Module color value subtracted from Sub Module)	50	59	19.6	23.1	0	
		TrueColor 1: Main over Sub – snap	60	69	23.5	27.1		Snap
		TrueColor 2: Sub over Main – snap	70	79	27.5	31.0		зпар
		TrueColor 3: Main over Sub – crossfade	80	89	31.4	34.9		Fade
		TrueColor 4: Sub over Main – crossfade	90	99	35.3	38.8		Fade
		No function	100	127	39.2	49.8		
		Main Module only	128	130	50.2	51.0		Snap
		Crossfading Main → HTP	131	190	51.4	74.5		Fade
		Main and Sub Modules (HTP)	191	192	74.9	75.3		Snap
		Crossfading HTP → Sub	193	252	75.7	98.8		Fade
		Sub Module only	253	255	99.2	100		Snap

Sub Module: second layer control

22	Intensity coarse	Intensity 0 → 100%	0	65535	0	100	0	Fade
23	Intensity fine							
		Closed	0	4	0	1.6		Snap
	Shutter	Single flash if value changed within the range $005 \rightarrow 009$	5	9	2.0	3.5		Fade
		Pulse slow → fast	10	39	3.9	15.3		Fade
		Pulse opening slow → fast	40	69	15.7	27.1		Fade
24		Pulse closing slow → fast	70	99	27.5	38.8	0	Fade
		Double flash slow → fast	100	129	39.2	50.6		Fade
		Strobe random pixel slow \rightarrow fast	130	159	51.0	62.4		Fade
		Strobe random all slow \rightarrow fast	160	199	62.7	78.0		Fade
		Strobe sync all pixel slow → fast	200	250	78.4	98.0	1	Fade
		Open	251	255	98.4	100		Snap

Sub Module: second layer	control (continued)
--------------------------	---------------------

			_		1 _		1	
		Off (all pixels active)	0	9	0	3.5		
		Static Pattern 01	10	11	3.9	4.3		
		Static Pattern 02	12	13	4.7	5.1		
		Static Pattern 03	14	15	5.5	5.9		
		Static Pattern 04	16	17	6.3	6.7		
		Static Pattern 05	18	19	7.1	7.5		
		Static Pattern 06	20	21	7.8	8.2		
		Static Pattern 07	22	23	8.6	9.0		
		Static Pattern 08	24	25	9.4	9.8		
		Static Pattern 09	26	27	10.2	10.6		
		Static Pattern 10	28	29	11.0	11.4		
		Static Pattern 11	30	31	11.8	12.2		
		Static Pattern 12	32	33	12.5	12.9		
		Static Pattern 13	34	35	13.3	13.7		
		Static Pattern 14	36	37	14.1	14.5		
		Static Pattern 15	38	39	14.9	15.3		
		Static Pattern 16	40	41	15.7	16.1		
		Static Pattern 17	52	43	20.4	16.9		
		Static Pattern 18	44	45	17.3	17.6		
		Static Pattern 19	46	47	18.0	18.4		
		Static Pattern 20	48	49	18.8	19.2		
		Static Pattern 21	50	51	19.6	20.0		
		Static Pattern 22	52	53	20.4	20.8		
		Static Pattern 23	54	55	21.2	21.6		
		Static Pattern 24	56	57	22.0	22.4		
25	Pattern	Static Pattern 25	58	59	22.7	23.1	0	Cio ciio
25	selection	Static Pattern 26 Static Pattern 27	60 62	61	23.5	23.9	0	Snap
		Static Pattern 28	64	63 65	24.3 25.1	24.7 25.5		
		Static Pattern 29	66	67	25.9	26.3		
		Static Pattern 30	68	69	26.7	27.1		
		Static Pattern 31	70	71	27.5	27.1		
		Static Pattern 32	72	73	28.2	28.6		
		Static Pattern 33	74	75	29.0	29.4		
		Static Pattern 34	76	77	29.8	30.2		
		Static Pattern 35	78	79	30.6	31.0		
		Static Pattern 36	80	81	31.4	31.8		
		Static Pattern 37	82	83	32.2	32.5		
		Static Pattern 38	84	85	32.9	33.3		
		Static Pattern 39	86	87	33.7	34.1		
		Static Pattern 40	88	89	34.5	34.9		
		Static Pattern 41	90	91	35.3	35.7		
		Static Pattern 42	92	93	36.1	36.5		
		Static Pattern 43	94	95	36.9	37.3		
		Static Pattern 44	96	97	37.6	38.0		
		Static Pattern 45	98	99	38.4	38.8		
		Static Pattern 46	100	101	39.2	39.6		
		Static Pattern 47	102	103	40.0	40.4		
		Static Pattern 48	104	105	40.8	41.2		
		Static Pattern 49	106	107	41.6	42.0		
		Static Pattern 50	108	109	42.4	42.7		
		Static Pattern 51	110	111	43.1	43.5		
		Static Pattern 52	112	113	43.9	44.3		
	l	orano i anomi oz	114	110	10.7	1 7.0	l	1

Sub	Module: second	layer control (continued)						
		Static Pattern 53	114	115	44.7	45.1		
		Static Pattern 54	116	117	45.5	45.9		
		Static Pattern 55	118	119	46.3	46.7		
		Static Pattern 56	120	121	47.1	47.5		
		Static Pattern 57	122	123	47.8	48.2		
		Static Pattern 58	124	125	48.6	49.0		
		Static Pattern 59	126	127	49.4	49.8		
		Dynamic Pattern 01	128	129	50.2	50.6		
		Dynamic Pattern 02	130	131	51.0	51.4		
		Dynamic Pattern 03	132	133	51.8	52.2		
		Dynamic Pattern 04	134	135	52.5	52.9		
		Dynamic Pattern 05	136	137	53.3	53.7		
		Dynamic Pattern 06	138	139	54.1	54.5		
		Dynamic Pattern 07	140	141	54.9	55.3		
		Dynamic Pattern 08	142	143	55.7	56.1		
		Dynamic Pattern 09	144	145	56.5	56.9		
		Dynamic Pattern 10	146	147	57.3	57.6		
		Dynamic Pattern 11	148	149	58.0	58.4		
		Dynamic Pattern 12	150	151	58.8	59.2		
		Dynamic Pattern 13	152	153	59.6	60.0		
		Dynamic Pattern 14	154	155	60.4	60.8		
		Dynamic Pattern 15	156	157	61.2	61.6		
		Dynamic Pattern 16	158	159	62.0	62.4		
		Dynamic Pattern 17	160	161	62.7	63.1		
		Dynamic Pattern 18	162	163	63.5	63.9		
		Dynamic Pattern 19	164	165	64.3	64.7		
25	Pattern selection	Dynamic Pattern 20	166	167	65.1	65.5	0	Snap
	(continued)	Dynamic Pattern 21	168	169	65.9	66.3		
		Dynamic Pattern 22	170	171	66.7	67.1		
		Dynamic Pattern 23	172	173	67.5	67.8		
		Dynamic Pattern 24	174	175	68.2	68.6		
		Dynamic Pattern 25	176	177	69.0	69.4		
		Dynamic Pattern 26	178	179	69.8	70.2		
		Dynamic Pattern 27	180	181	70.6	71.0		
		Dynamic Pattern 28	182	183	71.4	71.8		
		Dynamic Pattern 29	184	185	72.2	72.5		
		Dynamic Pattern 30	186	187	72.9	73.3		
		Dynamic Pattern 31	188	189	73.7	74.1		
		Dynamic Pattern 32	190	191	74.5	74.9		
		Dynamic Pattern 33	192	193	75.3	75.7		
		Dynamic Pattern 34	194 196	195 197	76.1 76.9	76.5		
		Dynamic Pattern 35 Dynamic Pattern 36	198	197	77.6	77.3 78.0		
		Dynamic Pattern 37	200	201	78.4	78.8		
		Dynamic Pattern 38	202	203	79.2	79.6		
		Dynamic Pattern 39	202	205	80.0	80.4		
		Dynamic Pattern 40	206	207	80.8	81.2		
		Dynamic Pattern 41	208	207	81.6	82.0		
		Dynamic Pattern 42	210	211	82.4	82.7		
		Dynamic Pattern 43	212	213	83.1	83.5		
		Dynamic Pattern 44	212	215	83.9	84.3		
		Dynamic Pattern 45	214	217	84.7	85.1		
		Dynamic Pattern 46	218	217	85.5	85.9		
		Dynamic Pattern 47	220	221	86.3	86.7		
	<u> </u>	Dynamic ranem 4/	220	ZZ I	00.3	00./		

		The common (common dea)			ı	1		1
		Dynamic Pattern 48	222	223	87.1	87.5		
		Dynamic Pattern 49	224	225	87.8	88.2		
		Dynamic Pattern 50	226	227	88.6	89.0		
		Special Pattern 01	228	229	89.4	89.8		
		Special Pattern 02	230	231	90.2	90.6		
		Special Pattern 03	232	233	91.0	91.4		
25	Pattern selection	Special Pattern 04	234	235	91.8	92.2		
ctd.	(continued)	Special Pattern 05	236	237	92.5	92.9	0	Snap
Ciu.	(commoea)	Special Pattern 06	238	239	93.3	93.7		
		Special Pattern 07	240	241	94.1	94.5		
		Special Pattern 08	242	243	94.9	95.3		
		Special Pattern 09	244	245	95.7	96.1		
		Special Pattern 10	246	247	96.5	96.9		
		Special Pattern 11	248	249	97.3	97.6		
		Random Pixel	250	255	98.0	100		
		Stop (first pattern step)	0	2	0.0	8.0		
		CW fast \rightarrow slow	3	/2	1.0	247		
		(run pattern step $1 \rightarrow n$)	3	63	1.2	24.7		
		Stop at current position	64	66	25.1	25.9		
		CCW slow \rightarrow fast	/7	107	2/2	40.0		
		(run pattern step $n \rightarrow 1$)	67	127	26.3	49.8		
		Pattern Step 01	128	129	50.2	50.6		
		Pattern Step 02	130	131	51.0	51.4		
		Pattern Step 03	132	133	51.8	52.2		
		Pattern Step 04	134	135	52.5	52.9		
		Pattern Step 05	136	137	53.3	53.7		
		Pattern Step 06	138	139	54.1	54.5		
		Pattern Step 07	140	141	54.9	55.3		
		Pattern Step 08	142	143	55.7	56.1		
		Pattern Step 09	144	145	56.5	56.9		
		Pattern Step 10	146	147	57.3	57.6		
		Pattern Step 11	148	149	58.0	58.4		
		Pattern Step 12	150	151	58.8	59.2		
		Pattern Step 13	152	153	59.6	60.0		
	Pattern step /	Pattern Step 14	154	155	60.4	60.8		
26	speed	Pattern Step 15	156	157	61.2	61.6	0	Snap
		Pattern Step 16	158	159	62.0	62.4		
		Pattern Step 17	160	161	62.7	63.1		
		Pattern Step 18	162	163	63.5	63.9		
		Pattern Step 19	164	165	64.3	64.7		
		Pattern Step 20	166	167	65.1	65.5		
		Pattern Step 21	168	169	65.9	66.3		
		Pattern Step 22	170	171	66.7	67.1		
		Pattern Step 23	172	173	67.5	67.8		
		Pattern Step 24	174	175	68.2	68.6		
		Pattern Step 25	176	177	69.0	69.4		
		Pattern Step 26	178	179	69.8	70.2		
		Pattern Step 27	180	181	70.6	71.0		
		Pattern Step 28	182	183	71.4	71.8		
		Pattern Step 29	184	185	72.2	72.5		
		Pattern Step 30	186	187	72.9	73.3		
		Pattern Step 31	188	189	73.7	74.1		
		Pattern Step 32	190	191	74.5	74.1		
		Pattern Step 33	192	193	75.3	75.7		
		Pattern Step 34	194	195	76.1	76.5		

					ı	1	ı	1
		Pattern Step 35	196	197	76.9	77.3		
		Pattern Step 36	198	199	77.6	78.0		
		Pattern Step 37	200	201	78.4	78.8		
		Pattern Step 41	208	209	81.6	82.0		
		Pattern Step 42	210	211	82.4	82.7		
		Pattern Step 43	212	213	83.1	83.5		
		Pattern Step 41	208	209	81.6	82.0		
		Pattern Step 42	210	211	82.4	82.7		
		Pattern Step 43	212	213	83.1	83.5		
		Pattern Step 44	214	215	83.9	84.3		
		Pattern Step 45	216	217	84.7	85.1		
		Pattern Step 46	218	219	85.5	85.9		
		Pattern Step 47	220	221	86.3	86.7		
		Pattern Step 48	222	223	87.1	87.5	0	
26	Pattern step /	Pattern Step 49	224	225	87.8	88.2		
ctd.	speed continued	Pattern Step 50	226	227	88.6	89.0		Snap
C.G.	speed commed	Pattern Step 51	228	229	89.4	89.8		
		Pattern Step 52	230	231	90.2	90.6		
		Pattern Step 53	232	233	91.0	91.4		
		Pattern Step 54	234	235	91.8	92.2		
		Pattern Step 55	236	237	92.5	92.9	-	
		Pattern Step 56	238	239	93.3	93.7		
		Pattern Step 57	240	241	94.1	94.5		
		Pattern Step 58	242	243	94.9	95.3		
		Pattern Step 59	244	245	95.7	96.1		
		Pattern Step 60	246	247	96.5	96.9		
		Pattern Step 61	248	249	97.3	97.6		
		Pattern Step 62	250	251	98.0	98.4		
		Pattern Step 63	252	253	98.8	99.2		
		Pattern Step 64	254	255	99.6	100.0		
		Off (no crossfading, Snap)	0	9	0	3.5		Snap
		Crossfading:	0		0	0.0		эпар
		Snap → min. Xfade → max.						
		Xfade	10 127 3.9	10 127 3.9	49.8		Fade	
	Pattern step	(fade in and fade out times are			47.0			
	crossfading	identical)					_	
27	(from one step to	Off (no crossfading, snap)	128	137	50.2	53.7	0	Snap
	next)	Crossfading with tail:						
	-	Snap \rightarrow min. Xfade with tail \rightarrow						
		max. Xfade with tail	138	255	54.1	100		Fade
		(fade in time is shorter than						
		fade out time)						
		Off (snap from one pattern to	0	9	0	3.5		Sn an
		next)	U	7	U	3.3		Snap
		Normal transition (snap → fade	10	63	3.9	24.7		Fade
		5s)	10	03	J.7	24./		rude
		Off (snap from one pattern to	64	73	25.1	28.6		Snan
	Pattern transition	next)	04	/3	۷۵.۱	20.0		Snap
28	(from one pattern	FOB (Fade Over Blackout)	74	127	29.0	49.8	0	Fade
	to next)	transition (snap \rightarrow fade 5s)	/ 4	12/	27.0	47.0		rade
		Off (snap from one pattern to	128	137	50.2	53.7		Snap
		next)	120	13/	50.2	55.7		Jilup
	F (s	FOF (Fade Over Full) transition	138	191	54.1	74.9		Fade
		(snap → fade 5s)						1 440
		No function	192	255	75.3	100.0		

		Off	0	0	0	0		
	Fixture total	1 fixture in total	1	1	0.4	0.4		
29	number	2 fixtures in total	2	2	0.8	0.8	0	Snap
	Hombei	3254 fixtures in total	3	254	1.2	99.6		
		255 fixtures in total	255	255	100	100		
		Off	0	0	0	0		
		Fixture in position 1	1	1	0.4	0.4		
30	Fixture position	Fixture in position 2	2	2	0.8	0.8	0	Snap
		Fixture in position 3 254	3	254	1.2	99.6		
		Fixture in position 255	255	255	100	100		
31	Red, pixel 01-03	Intensity 0 → 100%	0	255	0	100	0	Fade
32	Green, pixel 01-03	Intensity 0 → 100%	0	255	0	100	0	Fade
33	Blue, pixel 01-03	Intensity 0 → 100%	0	255	0	100	0	Fade
34	Red, pixel 04-06	Intensity 0 → 100%	0	255	0	100	0	Fade
35	Green, pixel 04-06	Intensity 0 → 100%	0	255	0	100	0	Fade
36	Blue, pixel 04-06	Intensity 0 → 100%	0	255	0	100	0	Fade
37	Red, pixel 07-09	Intensity 0 → 100%	0	255	0	100	0	Fade
38	Green, pixel 07-09	Intensity 0 → 100%	0	255	0	100	0	Fade
39	Blue, pixel 07-09	Intensity 0 → 100%	0	255	0	100	0	Fade
40	Red, pixel 10-12	Intensity 0 → 100%	0	255	0	100	0	Fade
41	Green, pixel 10-12	Intensity 0 → 100%	0	255	0	100	0	Fade
42	Blue, pixel 10-12	Intensity 0 → 100%	0	255	0	100	0	Fade
43	Red, pixel 13-15	Intensity 0 → 100%	0	255	0	100	0	Fade
44	Green, pixel 13-15	Intensity 0 → 100%	0	255	0	100	0	Fade
45	Blue, pixel 13-15	Intensity 0 → 100%	0	255	0	100	0	Fade
46	Red, pixel 16-18	Intensity 0 → 100%	0	255	0	100	0	Fade
47	Green, pixel 16-18	Intensity 0 → 100%	0	255	0	100	0	Fade
48	Blue, pixel 16-18	Intensity 0 → 100%	0	255	0	100	0	Fade

DMX Mode 4: MultiPix Advanced

84 DMX Channels

Cho	ınnel	Command	DA ran		Perd	ent	Default DMX	Fade
Ма	in Module: basic	control						
2	Tilt coarse Tilt fine	Tilt back → front	0	65535	0	100	32768	Fade
3	Intensity coarse Intensity fine	Intensity 0 → 100%	0	65535	0	100	32768	Fade
_	,	Closed	0	4	0	1.6		
		Single flash each time value is changed within range 005 → 009	5	9	2.0	3.5		Snap
		Pulse slow → fast	10	39	3.9	15.3		
		Opening pulse slow → fast	40	69	15.7	27.1		
5	Shutter	Closing pulse slow → fast	70	99	27.5	38.8	255	
		Double flash slow → fast	100	129	39.2	50.6		Fade
		Random pixel strobe slow → fast	130	159	51.0	62.4		
		Random all strobe slow → fast	160	199	62.7	78.0		
		Strobe sync all pixels slow → fast	200	250	78.4	98.0		
		Open	251	255	98.4	100		Snap
6	Zoom	Zoom narrow → wide	0	255	0	100	0	Fade
7	Control/Settings	See 'Control / S					Ŭ	1 440
•	Comor, semings	[1] RGB - Red coarse	Cilligae		on pag	C / /		
8		[2] RGBL - Red coarse [3] x;y - x coarse	0	65535	0	100	65535	Fade
9	RGB / RGBL / x,y	[1] RGB - Red fine [2] RGBL - Red fine [3] x;y - x fine						
10		[1] RGB - Green coarse [2] RGBL - Green coarse [3] x;y – y coarse [1] RGB - Green fine	0	65535	0	100	65535	Fade
11	color control (see also 'Key to conversion of x	[2] RGBL - Green fine [3] x;y - y fine						
12	and y coordinates' on page 8181)	[1] RGB – Blue coarse [2] RGBL - Blue coarse [3] x;y – not used	0	65535	0	100	65535	Fade
13	page citi	[1] RGB - Blue fine [2] RGBL - Blue fine [3] x;y - not used	O	00000	Ü	100	00000	rade
14		[1] RGB - not used [2] RGBL - Lime coarse [3] x;y - not used	0	65535	0	100	65535	Fade
15		[1] RGB - not used [2] RGBL - Lime fine [3] x;y - not used						
		Open	0	9	0	3.5		
		Filter 004 (Medium Bastard Amber)	10	12	3.9	4.7		
	Color wheel	Filter 019 (Fire)	13	15	5.1	5.9		
	Color wheel	Filter 025 (Sunset Red)	16	18	6.3	7.1		
1,	(see also 'Color	Filter 026 (Bright Red)	19	21	7.5	8.2		C 10 - 11 - 1
16	wheel	Filter 036 (Medium Pink)	22	24	8.6	9.4	0	Snap
	specifications'	Filter 049 (Medium Purple)	25	27	9.8	10.6		
	on page 82)	Filter 058 (Lavender)	28	30	11.0	11.8		
	<u> F</u>	Filter 068 (Sky Blue)	31	33	12.2	12.9		
		Filter 088 (Lime Green)	34	36	13.3	14.1		
L	l	Timos dod (Eirrid Ordori)	J-1	- 00	10.0	1 (.1	I l	

Filter 089 (Moss Green) 37 39 14.5 15.3 Filter 090 (Dark Yellow Green) 40 42 15.7 16.5 Filter 102 (Light Amber) 43 45 16.9 17.6 Filter 103 (Straw) 46 48 18.0 18.8 Filter 104 (Firmary Red) 49 51 19.2 20.0 Filter 115 (Peacock Blue) 55 57 21.6 22.4 Filter 117 (Steel Blue) 55 57 21.6 22.4 Filter 118 (Light Blue) 58 60 22.7 23.5 Filter 118 (Light Blue) 61 63 23.9 24.7 Filter 112 (Firm Green) 67 69 26.3 27.1 Filter 122 (Form Green) 70 72 27.5 28.2 Filter 128 (Bright Pink) 76 78 29.8 30.6 Filter 129 (Bright Pink) 76 78 29.8 30.6 Filter 131 (Marine Blue) 82 84 32.2 32.9 Filter 132 (Medium Blue) 82 84 32.2 32.9 Filter 133 (Pedium Blue) 82 84 32.2 32.9 Filter 134 (Golden Amber) 88 90 34.5 35.3 Filter 135 (Deep Golden Amber) 88 90 34.5 35.3 Filter 136 (Pale Lavender) 91 93 35.7 36.5 Filter 137 (Special Lavender) 91 93 35.7 36.5 Filter 138 (Pale Green) 97 99 38.0 38.8 Filter 139 (Pale Green) 100 102 39.2 40.0 Filter 141 (Bright Blue) 100 102 39.2 40.0 Filter 141 (Bright Blue) 106 108 41.6 42.4 Filter 142 (Fale Rose) 112 114 43.9 44.7 Filter 143 (Fale Novy Blue) 106 108 41.6 42.4 Filter 144 (Fale Rose) 112 114 43.9 44.7 Filter 152 (Pale Gold) 115 117 45.1 45.9 Filter 165 (Dovlight Blue) 130 132 51.0 51.8 Filter 172 (Lagoon Blue) 130 132 51.0 51.8 Filter 172 (Lagoon Blue) 130 132 51.0 51.8 Filter 174 (Apricot) 109 111 43.5 55.3 Filter 175 (Pink) 121 123 47.5 48.2 Filter 176 (Dovlight Blue) 130 132 51.0 51.8 Filter 177 (Deep Lavender) 136 138 53.3 54.1 Filter 178 (Light Red) 145 145 60.4 61.2 Filter 199 (Aluchader) 142 144 55.7 56.5 Filter 190 (Fult C.T. Blue) 154 156 60.4 61.2	Main	Module: bas	ic control (continued)						
Filter 102 (Light Amber)			Filter 089 (Moss Green)	37	39	14.5	15.3		
Filter 103 (Straw)			Filter 090 (Dark Yellow Green)	40	42	15.7	16.5		
Filter 10.6 (Primary Red)			Filter 102 (Light Amber)	43	45	16.9	17.6		
Filter 111 (Dork Pink) 52 54 20.4 21.2 Filter 115 (Peacock Blue) 55 57 21.6 22.4 Filter 117 (Steel Blue) 58 60 22.7 23.5 Filter 118 (Light Blue) 61 63 23.9 24.7 Filter 118 (Light Blue) 61 63 23.9 24.7 Filter 112 (Filter Green) 64 66 25.1 25.9 Filter 122 (Form Green) 67 69 26.3 27.1 Filter 124 (Dark Green) 70 72 27.5 28.2 Filter 128 (Majuve) 73 75 28.6 29.4 Filter 128 (Majure) 76 78 29.8 30.6 Filter 131 (Marine Blue) 79 81 31.0 31.8 Filter 132 (Medium Blue) 82 84 32.2 32.9 Filter 133 (Medium Blue) 85 87 33.3 34.1 Filter 135 (Deep Golden Amber) 88 90 34.5 35.3 Filter 136 (Pale Lavender) 91 93 35.7 36.5 Filter 137 (Special Lavender) 94 96 36.9 37.6 Filter 138 (Pale Green) 97 99 38.0 38.8 Filter 141 (Bright Blue) 100 102 39.2 40.0 Filter 141 (Bright Blue) 103 10.5 40.4 41.2 Filter 147 (Apricot) 109 111 42.7 43.5 Filter 148 (Bright Rose) 112 114 43.9 44.7 Filter 148 (Bright Rose) 112 114 43.9 44.7 Filter 152 (Pale Gold) 115 117 45.1 45.9 Filter 152 (Pale Rose) 118 120 46.3 47.1 Filter 152 (Pale Rose) 118 120 46.3 47.1 Filter 152 (Bastard Amber) 124 126 48.6 49.4 Filter 154 (Deep Lavender) 136 138 53.3 54.1 Filter 157 (Pink) 121 123 47.5 48.2 Filter 165 (Doylight Blue) 130 132 51.0 51.8 Filter 170 (Deep Lavender) 136 138 53.3 54.1 Filter 180 (Dark Lavender) 142 144 55.7 56.5 Filter 182 (Light Red) 145 147 56.9 57.6 Filter 197 (Alice Blue) 151 153 59.2 60.0 Filter 197 (Alice Blue) 151 153 59.2 60.0 Filter 203 (Quarter C.T. Blue) 157 159 61.6 62.4 Filter 204 (Full C.T. Orange) 163 165 63.9 64.7				46	48	18.0	18.8		
Filter 115 [Peacock Blue] 55 57 21.6 22.4 Filter 117 (Steel Blue) 58 60 22.7 23.5 Filter 118 [Light Blue] 61 63 23.9 24.7 Filter 121 [Filter Green) 64 66 25.1 25.9 Filter 122 [Fern Green) 67 69 26.3 27.1 Filter 124 [Dork Green) 70 72 27.5 28.2 Filter 126 [Mauve] 73 75 28.6 29.4 Filter 126 [Right Pink) 76 78 29.8 30.6 Filter 131 [Mainne Blue] 79 81 31.0 31.8 Filter 132 [Medium Blue] 82 84 32.2 32.9 Filter 134 [Golden Amber] 85 87 33.3 34.1 Filter 136 [Pale Lavender] 91 93 35.7 36.5 Filter 136 [Pale Lavender] 91 93 35.7 36.5 Filter 137 [Special Lovender] 94 96 36.9 37.6 Filter 138 [Pale Green] 97 79 38.0 38.8 Filter 141 [Right Blue] 100 102 39.2 40.0 Filter 142 [Role Green] 97 79 38.0 38.8 Filter 147 [Apricot] 109 111 42.7 43.5 Filter 148 [Right Rose] 112 114 43.9 44.7 Filter 149 [Cold] 115 117 45.1 45.9 Filter 154 [Pale Rose] 118 120 46.3 47.1 Filter 157 [Pink] 121 123 47.5 48.2 Filter 158 [Daylight Blue] 130 132 51.0 51.8 Filter 149 [Liac Tint] 133 35 52.2 52.9 Filter 159 [Liac Tint] 133 35 52.2 52.9 Filter 180 [Dark Lavender] 142 144 55.7 56.5 Filter 197 [Alace Blue] 157 159 61.6 62.4 Filter 197 [Alace Blue] 151 153 59.2 60.0 Filter 190 [Full C.T. Blue] 157 159 61.6 62.4 Filter 201 [Full C.T. Blue] 157 159 61.6 62.7 Filter 204 [Full C.T. Cronge] 163 165 63.9 64.7			Filter 106 (Primary Red)		51	19.2			
Filter 117 (Steel Blue)									
Filter 118 (Light Blue)					57				
Filter 121 (Filter Green)									
Filter 122 (Fern Green)				61	63				
Filter 124 (Dark Green) 70 72 27.5 28.2 Filter 126 (Mauve) 73 75 28.6 29.4 Filter 128 (Bright Pink) 76 78 29.8 30.6 Filter 131 (Marine Blue) 79 81 31.0 31.8 Filter 132 (Medium Blue) 82 84 32.2 32.9 Filter 134 (Golden Amber) 85 87 33.3 34.1 Filter 135 (Deep Golden Amber) 88 90 34.5 35.3 Filter 136 (Pale Lavender) 91 93 35.7 36.5 Filter 137 (Special Lavender) 94 96 36.9 37.6 Filter 138 (Pale Lavender) 97 99 38.0 38.8 Filter 140 (Summer Blue) 100 102 39.2 40.0 Filter 141 (Bright Blue) 103 105 40.4 41.2 Filter 143 (Pale Navy Blue) 106 108 41.6 42.4 Filter 144 (Bright Rose) 112 114 43.9 44.7 Filter 148 (Bright Rose) 112 114 43.9 44.7 Filter 152 (Pale Gold) 115 117 45.1 45.9 Filter 152 (Pale Gold) 115 117 45.1 45.9 Filter 164 (Bastard Amber) 124 126 48.6 49.4 Filter 165 (Daylight Blue) 130 132 51.0 51.8 Filter 167 (Lilac Tint) 133 135 52.2 52.9 Filter 169 (Lilac Tint) 133 135 52.2 52.9 Filter 170 (Deep Lavender) 136 138 53.3 54.1 Filter 172 (Lagoon Blue) 139 141 54.5 55.3 Filter 182 (Light Red) 145 147 56.9 57.6 Filter 194 (Surprise Pink) 148 150 58.0 58.0 58.8 Filter 197 (Alice Blue) 151 153 59.2 60.0 Filter 203 (Quardre C.T. Blue) 154 156 60.4 61.2 Filter 203 (Quardre C.T. Blue) 157 159 61.6 62.4 Filter 203 (Guardre C.T. Blue) 160 162 62.7 33.5 Filter 204 (Full C.T. Blue) 160 162 62.7 33.5 Filter 204 (Full C.T. Blue) 160 162 62.7 33.5 Filter 204 (Full C.T. Blue) 160 162 62.7 33.5 Filter 204 (Full C.T. Blue) 160 162 62.7 33.5 Filter 204 (Full C.T. Blue) 160 162 62.7 33.5 Filter 204 (Full C.T. Blue) 160 162 62.7 33.5 Filter 204 (Full C.T. Blue) 160 162 62.7 33.5 Filter 204 (Full C.T. Blue) 160 162 62.7 33.5 Filter 204 (Full C.T. Blue) 160 162 62.7 33.5 Filter 204 (Full C.T. Blue) 160 162 62.7 33.5 Filter 204 (Full C.T. Blue) 160 162 62.7 33.5 Filter 204 (Full C.T. Blue) 160 162 62.7 33.5 Filter 204 (Full C.T. Blue) 160 162 63.9 64.7									
Filter 126 (Mauve)			,						
Filter 128 (Bright Pink) 76									
Filter 131 (Marine Blue)									
Filter 132 (Medium Blue) 82 84 32.2 32.9 Filter 134 (Golden Amber) 85 87 33.3 34.1 Filter 135 (Deep Golden Amber) 88 90 34.5 35.3 Filter 136 (Pale Lavender) 91 93 35.7 36.5 Filter 138 (Pale Green) 97 99 38.0 38.8 Filter 138 (Pale Green) 97 99 38.0 38.8 Filter 140 (Summer Blue) 100 102 39.2 40.0 Filter 141 (Bright Blue) 103 105 40.4 41.2 Filter 143 (Pale Navy Blue) 106 108 41.6 42.4 Filter 147 (Apricot) 109 111 42.7 43.5 Filter 148 (Bright Rose) 112 114 43.9 44.7 Filter 149 (Bright Rose) 112 114 43.9 44.7 Filter 152 (Pale Gold) 115 117 45.1 45.9 Filter 157 (Pink) 121 123 47.5 48.2 Filter 157 (Pink) 121 123 47.5 48.2 Filter 164 (Flame Red) 127 129 49.8 50.6 Filter 165 (Daylight Blue) 130 132 51.0 51.8 Filter 169 (Lilac Tint) 133 135 52.2 52.9 Filter 170 (Deep Lavender) 136 138 53.3 54.1 Filter 171 (Lagoon Blue) 139 141 54.5 55.3 Filter 180 (Dark Lavender) 142 144 55.7 56.5 Filter 181 (Light Red) 145 147 56.9 57.6 Filter 197 (Alice Blue) 151 153 59.2 60.0 Filter 201 (Full C.T. Blue) 154 156 60.4 61.2 Filter 202 (Half C.T. Blue) 157 159 61.6 62.4 Filter 203 (Quarter C.T. Blue) 160 162 62.7 63.5 Filter 204 (Full C.T. Crange) 163 165 63.9 64.7									
Filter 134 (Golden Amber) 85 87 33.3 34.1 Filter 135 (Deep Golden Amber) 88 90 34.5 35.3 Filter 136 (Pale Lavender) 91 93 35.7 36.5 Filter 137 (Special Lavender) 94 96 36.9 37.6 Filter 138 (Pale Green) 97 99 38.0 38.8 Filter 140 (Summer Blue) 100 102 39.2 40.0 Filter 141 (Bright Blue) 103 105 40.4 41.2 Filter 143 (Pale Nary Blue) 106 108 41.6 42.4 Filter 147 (Apricot) 109 111 42.7 43.5 Filter 148 (Bright Rose) 112 114 43.9 44.7 Filter 152 (Pale Gold) 115 117 45.1 45.9 Filter 154 (Pale Rose) 118 120 46.3 47.1 Filter 157 (Pink) 121 123 47.5 48.2 Filter 168 (Bastard Amber) 124 126 48.6 49.4 Filter 169 (Lilac Tint) 133 135 52.2 52.9 Filter 169 (Lilac Tint) 133 135 52.2 52.9 Filter 170 (Deep Lavender) 136 138 53.3 54.1 Filter 170 (Deep Lavender) 136 138 53.3 54.1 Filter 180 (Dark Lavender) 142 144 55.7 56.5 Filter 1812 (Light Red) 145 147 56.9 57.6 Filter 194 (Surprise Pink) 148 150 58.0 58.8 Filter 197 (Alice Blue) 151 153 59.2 60.0 Filter 201 (Full C.T. Blue) 154 156 60.4 61.2 Filter 203 (Quarter C.T. Blue) 150 162 62.7 63.5 Filter 203 (Quarter C.T. Blue) 160 162 62.7 63.5 Filter 204 (Full C.T. Drange) 163 165 63.9 64.7									
Filter 135 (Deep Golden Amber) 88 90 34.5 35.3 Filter 136 (Pale Lavender) 91 93 35.7 36.5 Filter 137 (Special Lavender) 94 96 36.9 37.6 Filter 138 (Pale Green) 97 99 38.0 38.8 Filter 140 (Summer Blue) 100 102 39.2 40.0 Filter 141 (Bright Blue) 103 105 40.4 41.2 Filter 143 (Pale Navy Blue) 106 108 41.6 42.4 Filter 147 (Apricot) 109 111 42.7 43.5 Filter 148 (Bright Rose) 112 114 43.9 44.7 Filter 152 (Pale Gold) 115 117 45.1 45.9 Filter 154 (Pale Rose) 118 120 46.3 47.1 Filter 157 (Pink) 121 123 47.5 48.2 Filter 164 (Elame Red) 127 129 49.8 50.6 Filter 165 (Daylight Blue) 130 132 51.0 51.8 Filter 165 (Daylight Blue) 130 132 51.0 51.8 Filter 170 (Deep Lavender) 136 138 53.3 54.1 Filter 180 (Dark Lavender) 142 144 55.7 56.5 Filter 180 (Dark Lavender) 142 144 55.7 56.5 Filter 181 (Light Red) 145 147 56.9 57.6 Filter 197 (Alice Blue) 151 153 59.2 60.0 Filter 201 (Half C.T. Blue) 154 156 60.4 61.2 Filter 203 (Quarter C.T. Blue) 150 160 62 62.7 63.5 Filter 204 (Full C.T. Orange) 163 165 63.9 64.7									
Filter 136 (Pale Lavender) 91 93 35.7 36.5 Filter 137 (Special Lavender) 94 96 36.9 37.6 Filter 138 (Pale Green) 97 99 38.0 38.8 Filter 140 (Summer Blue) 100 102 39.2 40.0 Filter 141 (Bright Blue) 103 105 40.4 41.2 Filter 143 (Pale Navy Blue) 106 108 41.6 42.4 Filter 144 (Bright Rose) 112 114 43.9 44.7 Filter 148 (Bright Rose) 112 114 43.9 44.7 Filter 152 (Pale Gold) 115 117 45.1 45.9 Filter 157 (Pink) 121 123 47.5 48.2 Filter 162 (Bastard Amber) 124 126 48.6 49.4 Filter 163 (Bastard Amber) 124 126 48.6 49.4 Filter 164 (Flame Red) 127 129 49.8 50.6 Filter 165 (Daylight Blue) 130 132 51.0 51.8 Filter 170 (Deep Lavender) 136 138 53.3 54.1 Filter 172 (Lagoon Blue) 139 141 54.5 55.3 Filter 180 (Dark Lavender) 142 144 55.7 56.5 Filter 180 (Dark Lavender) 142 144 55.7 56.5 Filter 194 (Surprise Pink) 148 150 58.0 58.8 Filter 197 (Alice Blue) 151 153 59.2 60.0 Filter 201 (Full C.T. Blue) 157 159 61.6 62.4 Filter 202 (Half C.T. Blue) 157 159 61.6 62.4 Filter 203 (Quarter C.T. Blue) 160 162 62.7 63.5 Filter 204 (Full C.T. Orange) 163 165 63.9 64.7									
Filter 137 (Special Lavender) 94 96 36.9 37.6 Filter 138 (Pale Green) 97 99 38.0 38.8 Filter 140 (Summer Blue) 100 102 39.2 40.0 Filter 143 (Pale Navy Blue) 103 105 40.4 41.2 Filter 143 (Pale Navy Blue) 106 108 41.6 42.4 Filter 148 (Bright Rose) 112 114 43.9 44.7 Filter 152 (Pale Gold) 115 117 45.1 45.9 Filter 152 (Pale Gold) 115 117 45.1 45.9 Filter 152 (Pale Rose) 118 120 46.3 47.1 Filter 162 (Bastard Amber) 124 126 48.6 49.4 Filter 164 (Flame Red) 127 129 49.8 50.6 Filter 165 (Daylight Blue) 130 132 51.0 51.8 Filter 169 (Lilac Tint) 133 135 52.2 52.9 Filter 170 (Deep Lavender) 136 138 53.3 54.1 Filter 180 (Dark Lavender) 142 144 55.7 56.5 Filter 180 (Dark Lavender) 142 144 55.7 56.5 Filter 194 (Surprise Pink) 148 150 58.0 58.8 Filter 202 (Half C.T. Blue) 151 153 59.2 60.0 Filter 202 (Half C.T. Blue) 154 156 60.4 61.2 Filter 203 (Quarter C.T. Blue) 160 162 62.7 63.5 Filter 204 (Full C.T. Orange) 163 165 63.9 64.7									
Filter 138 (Pale Green) 97 99 38.0 38.8 Filter 140 (Summer Blue) 100 102 39.2 40.0 Filter 141 (Bright Blue) 103 105 40.4 41.2 Filter 143 (Pale Navy Blue) 106 108 41.6 42.4 Filter 144 (Bright Rose) 119 111 42.7 43.5 Filter 148 (Bright Rose) 112 114 43.9 44.7 Filter 152 (Pale Gold) 115 117 45.1 45.9 Filter 157 (Pink) 121 123 47.5 48.2 Filter 157 (Pink) 121 123 47.5 48.2 Filter 162 (Bastard Amber) 124 126 48.6 49.4 Filter 164 (Flame Red) 127 129 49.8 50.6 Filter 165 (Daylight Blue) 130 132 51.0 51.8 Filter 170 (Deep Lavender) 136 138 53.3 54.1 Filter 171 (Lagoon Blue) 139 141 54.5 55.3 Filter 180 (Dark Lavender) 142 144 55.7 56.5 Filter 181 (Surprise Pink) 148 150 58.0 58.8 Filter 197 (Alice Blue) 151 153 59.2 60.0 Filter 202 (Holf C.T. Blue) 154 156 60.4 61.2 Filter 203 (Quarter C.T. Blue) 160 162 62.7 63.5 Filter 204 (Full C.T. Orange) 163 165 63.9 64.7									
Filter 140 (Summer Blue) 100 102 39.2 40.0 Filter 141 (Bright Blue) 103 105 40.4 41.2 Filter 143 (Pale Navy Blue) 106 108 41.6 42.4 Filter 147 (Apricot) 109 111 42.7 43.5 Filter 148 (Bright Rose) 112 114 43.9 44.7 Filter 152 (Pale Gold) 115 117 45.1 45.9 Filter 157 (Pink) 121 123 47.5 48.2 Filter 162 (Bastard Amber) 124 126 48.6 49.4 Filter 164 (Flame Red) 127 129 49.8 50.6 Filter 165 (Daylight Blue) 130 132 51.0 51.8 Filter 169 (Lilac Tint) 133 135 52.2 52.9 Filter 170 (Deep Lavender) 136 138 53.3 54.1 Filter 180 (Dark Lavender) 142 144 55.7 56.5 Filter 1812 (Light Red) 145 147 56.9 57.6 Filter 197 (Alice Blue) 151 153 59.2 60.0 Filter 201 (Full C.T. Blue) 154 156 60.4 61.2 Filter 203 (Quarter C.T. Blue) 160 162 62.7 63.5 Filter 204 (Full C.T. Orange) 163 165 63.9 64.7									
Filter 141 (Bright Blue) Filter 143 (Pale Navy Blue) Filter 147 (Apricot) Filter 148 (Bright Rose) Filter 149 (Bright Rose) Filter 152 (Pale Gold) Filter 152 (Pale Gold) Filter 157 (Pink) Filter 162 (Bastard Amber) Filter 165 (Daylight Blue) Filter 169 (Lilac Tint) Filter 170 (Deep Lavender) Filter 170 (Deep Lavender) Filter 180 (Dark Lavender) Filter 1818 (Light Red) Filter 194 (Surprise Pink) Filter 197 (Alice Blue) Filter 197 (Alice Blue) Filter 197 (Alice Blue) Filter 203 (Quarter C.T. Blue) Filter 204 (Full C.T. Orange) Filter 204 (Full C.T. Orange) Filter 205 (Aug. 40.4 41.2 42.4 42.4 42.4 42.4 42.4 42.4 42									
Filter 143 (Pale Navy Blue) Filter 147 (Apricot) Filter 148 (Bright Rose) Filter 152 (Pale Gold) Filter 154 (Pale Rose) Filter 157 (Pink) Filter 162 (Bastard Amber) Filter 165 (Daylight Blue) Filter 169 (Lilac Tint) Filter 170 (Deep Lavender) Filter 180 (Dark Lavender) Filter 181 (Light Red) Filter 194 (Surprise Pink) Filter 197 (Alice Blue) Filter 202 (Half C.T. Blue) Filter 203 (Quarter C.T. Blue) Filter 204 (Full C.T. Orange) Filter 204 (Full C.T. Orange) Filter 160 (108 41.6 42.4 Filter 42.7 43.5 Filter 43.5 Filter 114 43.9 44.7 Filter 115 (Pale Rose) Filter 120 (Add. 46.3 47.1 Filter 162 (Bastard Amber) Filter 162 (Bastard Amber) Filter 163 (Bastard Amber) Filter 164 (Flame Red) Filter 165 (Daylight Blue) Filter 167 (Deep Lavender) Filter 170 (Deep Lavender) Filter 170 (Deep Lavender) Filter 170 (Deep Lavender) Filter 170 (Deep Lavender) Filter 180 (Dark La									
Color wheel continued Filter 147 (Apricot) 109 111 42.7 43.5 Filter 148 (Bright Rose) 112 114 43.9 44.7 Filter 152 (Pale Gold) 115 117 45.1 45.9 Filter 157 (Pink) 121 123 47.5 48.2 Filter 162 (Bastard Amber) 124 126 48.6 49.4 Filter 164 (Flame Red) 127 129 49.8 50.6 Filter 169 (Lilac Tint) 130 132 51.0 51.8 Filter 170 (Deep Lavender) 136 138 53.3 54.1 Filter 172 (Lagoon Blue) 139 141 54.5 55.3 Filter 180 (Dark Lavender) 142 144 55.7 56.5 Filter 182 (Light Red) 145 147 56.9 57.6 Filter 194 (Surprise Pink) 148 150 58.0 58.8 Filter 197 (Alice Blue) 151 153 59.2 60.0 Filter 201 (Full C.T. Blue) 157 159 61.6 62.4 Filter 203 (Quarter C.T. Blue) 160 162 62.7 63.5 Filter 204 (Full C.T. Orange) 163 165 63.9 64.7									
Filter 148 (Bright Rose)				1					
Filter 152 (Pale Gold) Filter 154 (Pale Rose) Filter 157 (Pink) Filter 162 (Bastard Amber) Filter 165 (Daylight Blue) Filter 170 (Deep Lavender) Filter 170 (Deep Lavender) Filter 180 (Dark Lavender) Filter 182 (Light Red) Filter 194 (Surprise Pink) Filter 197 (Alice Blue) Filter 201 (Full C.T. Blue) Filter 203 (Quarter C.T. Blue) Filter 204 (Full C.T. Orange) Filter 204 (Full C.T. Orange) Filter 104 (Fall C.S. 48.6 Filter 194 (Surprise) Filter 195 (Ads. 49.4 Filter 196 (Liac Tint) Filter 197 (Alice Blue) Filter 197 (Alice Blue) Filter 197 (Alice Blue) Filter 203 (Quarter C.T. Blue) Filter 204 (Full C.T. Orange)				1					
Filter 154 (Pale Rose) filter 157 (Pink) filter 162 (Bastard Amber) filter 164 (Flame Red) filter 165 (Daylight Blue) filter 170 (Deep Lavender) filter 170 (Lagoon Blue) filter 180 (Dark Lavender) filter 182 (Light Red) filter 194 (Surprise Pink) filter 201 (Full C.T. Blue) filter 203 (Quarter C.T. Blue) filter 204 (Full C.T. Orange) filter 163 (Flame Rose) filter 164 (Flame Rose) filter 120 (Full C.T. Orange) filter 204 (Full C.T. Orange)									
Filter 157 (Pink) Filter 162 (Bastard Amber) Filter 164 (Flame Red) Filter 165 (Daylight Blue) Filter 169 (Lilac Tint) Filter 170 (Deep Lavender) Filter 170 (Daylight Blue) Filter 170 (Daylight Blue) Filter 172 (Lagoon Blue) Filter 180 (Dark Lavender) Filter 180 (Dark Lavender) Filter 194 (Surprise Pink) Filter 197 (Alice Blue) Filter 197 (Alice Blue) Filter 202 (Half C.T. Blue) Filter 203 (Quarter C.T. Blue) Filter 204 (Full C.T. Orange) Filter 164 (Flame Red) Filter 165 (Bastard Amber) Filter 1204 (Full C.T. Orange) Filter 1205 (As. 48.2 Filter 1206 (As. 49.4 Filter 1207 (As. 49.4 Filter 130 (As. 49.4 Filter 130 (As. 49.4 Filter 157 (As. 48.2 Filter 120 (As. 49.4 Filter 157 (As. 49.4 Filter	16	Color wheel						0	Cia aua
Filter 162 (Bastard Amber) 124 126 48.6 49.4 Filter 164 (Flame Red) 127 129 49.8 50.6 Filter 165 (Daylight Blue) 130 132 51.0 51.8 Filter 169 (Lilac Tint) 133 135 52.2 52.9 Filter 170 (Deep Lavender) 136 138 53.3 54.1 Filter 172 (Lagoon Blue) 139 141 54.5 55.3 Filter 180 (Dark Lavender) 142 144 55.7 56.5 Filter 182 (Light Red) 145 147 56.9 57.6 Filter 194 (Surprise Pink) 148 150 58.0 58.8 Filter 197 (Alice Blue) 151 153 59.2 60.0 Filter 201 (Full C.T. Blue) 154 156 60.4 61.2 Filter 202 (Half C.T. Blue) 157 159 61.6 62.4 Filter 203 (Quarter C.T. Blue) 160 162 62.7 63.5 Filter 204 (Full C.T. Orange) 163 165 63.9 64.7	ctd.	(continued)						U	snap
Filter 164 (Flame Red) 127 129 49.8 50.6 Filter 165 (Daylight Blue) 130 132 51.0 51.8 Filter 169 (Lilac Tint) 133 135 52.2 52.9 Filter 170 (Deep Lavender) 136 138 53.3 54.1 Filter 172 (Lagoon Blue) 139 141 54.5 55.3 Filter 180 (Dark Lavender) 142 144 55.7 56.5 Filter 182 (Light Red) 145 147 56.9 57.6 Filter 194 (Surprise Pink) 148 150 58.0 58.8 Filter 197 (Alice Blue) 151 153 59.2 60.0 Filter 201 (Full C.T. Blue) 154 156 60.4 61.2 Filter 202 (Half C.T. Blue) 157 159 61.6 62.4 Filter 203 (Quarter C.T. Blue) 160 162 62.7 63.5 Filter 204 (Full C.T. Orange) 163 165 63.9 64.7			,						
Filter 165 (Daylight Blue) 130 132 51.0 51.8 Filter 169 (Lilac Tint) 133 135 52.2 52.9 Filter 170 (Deep Lavender) 136 138 53.3 54.1 Filter 172 (Lagoon Blue) 139 141 54.5 55.3 Filter 180 (Dark Lavender) 142 144 55.7 56.5 Filter 182 (Light Red) 145 147 56.9 57.6 Filter 194 (Surprise Pink) 148 150 58.0 58.8 Filter 197 (Alice Blue) 151 153 59.2 60.0 Filter 201 (Full C.T. Blue) 154 156 60.4 61.2 Filter 202 (Half C.T. Blue) 157 159 61.6 62.4 Filter 203 (Quarter C.T. Blue) 160 162 62.7 63.5 Filter 204 (Full C.T. Orange) 163 165 63.9 64.7									
Filter 169 (Lilac Tint) 133 135 52.2 52.9 Filter 170 (Deep Lavender) 136 138 53.3 54.1 Filter 172 (Lagoon Blue) 139 141 54.5 55.3 Filter 180 (Dark Lavender) 142 144 55.7 56.5 Filter 182 (Light Red) 145 147 56.9 57.6 Filter 194 (Surprise Pink) 148 150 58.0 58.8 Filter 197 (Alice Blue) 151 153 59.2 60.0 Filter 201 (Full C.T. Blue) 154 156 60.4 61.2 Filter 202 (Half C.T. Blue) 157 159 61.6 62.4 Filter 203 (Quarter C.T. Blue) 160 162 62.7 63.5 Filter 204 (Full C.T. Orange) 163 165 63.9 64.7									
Filter 170 (Deep Lavender) 136 138 53.3 54.1 Filter 172 (Lagoon Blue) 139 141 54.5 55.3 Filter 180 (Dark Lavender) 142 144 55.7 56.5 Filter 182 (Light Red) 145 147 56.9 57.6 Filter 194 (Surprise Pink) 148 150 58.0 58.8 Filter 197 (Alice Blue) 151 153 59.2 60.0 Filter 201 (Full C.T. Blue) 154 156 60.4 61.2 Filter 202 (Half C.T. Blue) 157 159 61.6 62.4 Filter 203 (Quarter C.T. Blue) 160 162 62.7 63.5 Filter 204 (Full C.T. Orange) 163 165 63.9 64.7									
Filter 172 (Lagoon Blue) 139 141 54.5 55.3 Filter 180 (Dark Lavender) 142 144 55.7 56.5 Filter 182 (Light Red) 145 147 56.9 57.6 Filter 194 (Surprise Pink) 148 150 58.0 58.8 Filter 197 (Alice Blue) 151 153 59.2 60.0 Filter 201 (Full C.T. Blue) 154 156 60.4 61.2 Filter 202 (Half C.T. Blue) 157 159 61.6 62.4 Filter 203 (Quarter C.T. Blue) 160 162 62.7 63.5 Filter 204 (Full C.T. Orange) 163 165 63.9 64.7				1					
Filter 180 (Dark Lavender) 142 144 55.7 56.5 Filter 182 (Light Red) 145 147 56.9 57.6 Filter 194 (Surprise Pink) 148 150 58.0 58.8 Filter 197 (Alice Blue) 151 153 59.2 60.0 Filter 201 (Full C.T. Blue) 154 156 60.4 61.2 Filter 202 (Half C.T. Blue) 157 159 61.6 62.4 Filter 203 (Quarter C.T. Blue) 160 162 62.7 63.5 Filter 204 (Full C.T. Orange) 163 165 63.9 64.7									
Filter 182 (Light Red) 145 147 56.9 57.6 Filter 194 (Surprise Pink) 148 150 58.0 58.8 Filter 197 (Alice Blue) 151 153 59.2 60.0 Filter 201 (Full C.T. Blue) 154 156 60.4 61.2 Filter 202 (Half C.T. Blue) 157 159 61.6 62.4 Filter 203 (Quarter C.T. Blue) 160 162 62.7 63.5 Filter 204 (Full C.T. Orange) 163 165 63.9 64.7									
Filter 194 (Surprise Pink) 148 150 58.0 58.8 Filter 197 (Alice Blue) 151 153 59.2 60.0 Filter 201 (Full C.T. Blue) 154 156 60.4 61.2 Filter 202 (Half C.T. Blue) 157 159 61.6 62.4 Filter 203 (Quarter C.T. Blue) 160 162 62.7 63.5 Filter 204 (Full C.T. Orange) 163 165 63.9 64.7									
Filter 197 (Alice Blue) 151 153 59.2 60.0 Filter 201 (Full C.T. Blue) 154 156 60.4 61.2 Filter 202 (Half C.T. Blue) 157 159 61.6 62.4 Filter 203 (Quarter C.T. Blue) 160 162 62.7 63.5 Filter 204 (Full C.T. Orange) 163 165 63.9 64.7									
Filter 201 (Full C.T. Blue) 154 156 60.4 61.2 Filter 202 (Half C.T. Blue) 157 159 61.6 62.4 Filter 203 (Quarter C.T. Blue) 160 162 62.7 63.5 Filter 204 (Full C.T. Orange) 163 165 63.9 64.7									
Filter 202 (Half C.T. Blue) 157 159 61.6 62.4 Filter 203 (Quarter C.T. Blue) 160 162 62.7 63.5 Filter 204 (Full C.T. Orange) 163 165 63.9 64.7				1					
Filter 203 (Quarter C.T. Blue) 160 162 62.7 63.5 Filter 204 (Full C.T. Orange) 163 165 63.9 64.7									
Filter 204 (Full C.T. Orange) 163 165 63.9 64.7									
Filter 219 (Fluorescent Green) 169 171 66.3 67.1									
Filter 247 (Filter Minus Green) 172 174 67.5 68.2									
Filter 248 (Half Minus Green) 175 177 68.6 69.4			Filter 248 (Half Minus Green)	175	177		69.4		
Filter 281 (Three Quarter C.T. Blue) 178 180 69.8 70.6									
Filter 285 (Three Qtr. C.T. Orange) 181 183 71.0 71.8									
Filter 352 (Glacier Blue) 184 186 72.2 72.9									
Filter 353 (Lighter Blue) 187 189 73.3 74.1									
Filter 507 (Madge) 190 192 74.5 75.3									
Filter 778 (Millennium Gold) 193 195 75.7 76.5									
Filter 793 (Vanity Fair) 196 198 76.9 77.6									
Filter 798 (Chrysalis Pink) 199 201 78.0 78.8									

		HSI scroll, stop at first color	202	204	79.2	80.0		Snap
16	Color wheel	HSI scroll slow → fast	205	252	80.4	98.8	0	Fade
ctd.	(continued)	HSI scroll, stop at current color	253	255	99.2	100	Ü	Snap
	1	Open	0	9	0	3.5		Snap
l	Color	Fade through color temperatures			-			
17	Temperature	of 10 000 K to 2500 K stepless	10	255	4.3	100	0	Fade
	Control	(interpolation)						
		HQ (high quality), saturated color	0	9	0	3.5		Snap
		Crossfade, saturated to	10	117	3.9	45.9		Eado
	CQC (Color	unsaturated color	10	117	3.9	45.9		Fade
	Quality	HQ (high quality), unsaturated	118	127	46.3	49.8		
18	Control) /	color					0	Snap
	Saturation	HO (high output), unsaturated color	128	137	50.2	53.7		
		Crossfade, unsaturated to	138	245	54.1	96.1		Fade
		saturated color						
		HO (high output), saturated color	246	255	96.5	100		Snap
		Off (no correction)	0	9	0	3.5		Snap
		Full plus magenta +100%	10	10	3.9	3.9		·
19	M/G shift	Plus magenta +99% → +1%	11	124	4.3	48.6	0	Fade
		Neutral / no correction	125	140	49.0	54.9	Ü	Snap
		Plus green +1% → +99%	141	254	55.3	99.6		Fade
		Full plus green +100%	255	255	100	100		Snap
		Off	0	9	0	3.5		
		Tungsten ACL 250W/28V	10	19	3.9	7.5		
		Tungsten Blinder 650W/120V	20	29	7.8	11.4		
		Tungsten 750W/80V	30	39	11.8	15.3		
		Tungsten 1000W/240V	40	49	15.7	19.2		
		Tungsten 1200W/240V	50	59	19.6	23.1		
		Tungsten 2000W/230V	60	69	23.5	27.1		
		Tungsten 2500W/230V	70	79	27.5	31.0		
		Tungsten 5000W/230V	80	89	31.4	34.9		
20	Tungsten	No function (off)	90	120	35.3	47.1	0	Snap
	effect	Off	120	139	47.1	54.5		
		FX Tungsten ACL 250W/28V	140	149	54.9	58.4		
		FX Tungsten Blinder 650W/120V	150	159	58.8	62.4		
		FX Tungsten 750W/80V	160	169	62.7	66.3		
		FX Tungsten 1000W/240V	170	179	66.7	70.2		
		FX Tungsten 1200W/240V	180	189	70.6	74.1		
		FX Tungsten 2000W/230V	190	199	74.5	78.0		
		FX Tungsten 2500W/230V	200	209	78.4	82.0		
	F	FX Tungsten 5000W/230V	210	219	82.4	85.9		
		No function (off)	220	255	86.3	100		

		Main Module and Sub Module HTP (highest value takes priority)	0	9	0	3.5		
		Main only (Main Module color takes priority)	10	19	3.9	7.5		
		Sub only (Sub Module color takes priority)	20	29	7.8	11.4		
		Main and Sub additive (Sub Module color value added to Main Module color value)	30	39	11.8	15.3		Snap
		Main minus Sub Module subtractive (Sub Module color value subtracted from Main)	40	49	15.7	19.2		
21	Mix priority	Sub Module minus main subtractive (Main Module color value subtracted from Sub Module)	50	59	19.6	23.1	0	
		TrueColor 1: Main over Sub – snap	60	69	23.5	27.1		Snap
		TrueColor 2: Sub over Main – snap	70	79	27.5	31.0		Shup
		TrueColor 3: Main over Sub – crossfade	80	89	31.4	34.9		Fade
		TrueColor 4: Sub over Main – crossfade	90	99	35.3	38.8		rade
		No function	100	127	39.2	49.8		
		Main Module only	128	130	50.2	51.0		Snap
		Crossfading Main → HTP	131	190	51.4	74.5		Fade
		Main and Sub Modules (HTP)	191	192	74.9	75.3		Snap
		Crossfading HTP → Sub	193	252	75.7	98.8		Fade
		Sub Module only	253	255	99.2	100		Snap

Sub Module: second layer control

-00	Intensity							
22	coarse	Intensity 0 → 100%	0	65535	0	100	0	Fade
23	Intensity fine							
		Closed	0	4	0	1.6		Snap
		Single flash if value changed within the range $005 \rightarrow 009$	5	9	2.0	3.5		Fade
		Pulse slow → fast	10	39	3.9	15.3		
		Pulse opening slow → fast	40	69	15.7	27.1		
24	Shutter	Pulse closing slow → fast	70	99	27.5	38.8	0	
		Double flash slow → fast	100	129	39.2	50.6]	Fade
		Strobe random pixel slow \rightarrow fast	130	159	51.0	62.4		
		Strobe random all slow \rightarrow fast	160	199	62.7	78.0		
		Strobe sync all pixel slow → fast	200	250	78.4	98.0		
		Open	251	255	98.4	100		Snap
		Off (all pixels active)	0	9	0	3.5		
		Static Pattern 01	10	11	3.9	4.3		
		Static Pattern 02	12	13	4.7	5.1		
		Static Pattern 03	14	15	5.5	5.9		
		Static Pattern 04	16	17	6.3	6.7		
		Static Pattern 05	18	19	7.1	7.5		
25	Pattern	Static Pattern 06	20	21	7.8	8.2	0	Snan
25	selection	Static Pattern 07	22	23	8.6	9.0	U	Snap
		Static Pattern 08	24	25	9.4	9.8		
		Static Pattern 09	26	27	10.2	10.6		
		Static Pattern 10	28	29	11.0	11.4		
		Static Pattern 11	30	31	11.8	12.2		
	S	Static Pattern 12	32	33	12.5	12.9		
		Static Pattern 13	34	35	13.3	13.7		

Sub A	Module: secoi	nd layer control (continued)						
		Static Pattern 14	36	37	14.1	14.5		
		Static Pattern 15	38	39	14.9	15.3		
		Static Pattern 16	40	41	15.7	16.1		
		Static Pattern 17	52	43	20.4	16.9		
		Static Pattern 18	44	45	17.3	17.6		
		Static Pattern 19	46	47	18.0	18.4		
		Static Pattern 20	48	49	18.8	19.2		
		Static Pattern 21	50	51	19.6	20.0		
		Static Pattern 22	52	53	20.4	20.8		
		Static Pattern 23	54	55	21.2	21.6		
		Static Pattern 24	56	57	22.0	22.4		
		Static Pattern 25	58	59	22.7	23.1		
		Static Pattern 26	60	61	23.5	23.9		
		Static Pattern 27	62	63	24.3	24.7		
		Static Pattern 28	64	65	25.1	25.5		
		Static Pattern 29	66	67	25.9	26.3		
		Static Pattern 30	68	69	26.7	27.1		
		Static Pattern 31	70	71	27.5	27.8		
		Static Pattern 32	72	73	28.2	28.6		
		Static Pattern 33	74	75	29.0	29.4		
		Static Pattern 34	76	77	29.8	30.2		
		Static Pattern 35	78	79	30.6	31.0		
		Static Pattern 36	80	81	31.4	31.8		
		Static Pattern 37	82	83	32.2	32.5		
		Static Pattern 38	84	85	32.9	33.3		
		Static Pattern 39	86	87	33.7	34.1		
	Pattern	Static Pattern 40	88	89	34.5	34.9		
25	selection	Static Pattern 41	90	91	35.3	35.7	0	Snap
ctd.	(continued)	Static Pattern 42	92	93	36.1	36.5	O	Shap
	(commodu)	Static Pattern 43	94	95	36.9	37.3		
		Static Pattern 44	96	97	37.6	38.0		
		Static Pattern 45	98	99	38.4	38.8		
		Static Pattern 46	100	101	39.2	39.6		
		Static Pattern 47	102	103	40.0	40.4		
		Static Pattern 48	104	105	40.8	41.2		
		Static Pattern 49	106	107	41.6	42.0		
		Static Pattern 50	108	109	42.4	42.7		
		Static Pattern 51	110	111	43.1	43.5		
		Static Pattern 52	112	113	43.9	44.3		
		Static Pattern 53	114	115	44.7	45.1		
		Static Pattern 54	116	117	45.5	45.9		
		Static Pattern 55	118	119	46.3	46.7		
		Static Pattern 56	120	121	47.1	47.5		
		Static Pattern 57	122	123	47.8	48.2		
		Static Pattern 58	124	125	48.6	49.0		
		Static Pattern 59	126	127	49.4	49.8		
		Dynamic Pattern 01	128	129	50.2	50.6		
		Dynamic Pattern 02	130	131	51.0	51.4		
		Dynamic Pattern 03	132	133	51.8	52.2		
		Dynamic Pattern 04	134	135	52.5	52.9		
		Dynamic Pattern 05	136	137	53.3	53.7		
		Dynamic Pattern 06	138	139	54.1	54.5		
		Dynamic Pattern 07	140	141	54.9	55.3		
		Dynamic Pattern 08	142	143	55.7	56.1		
		Dynamic Pattern 09	144	145	56.5	56.9		
		Dynamic Pattern 10	146	147	57.3	57.6		

Sub Module: second	laver control	(aantinuad)
Sub Module: Second	iavei coniioi	(confinued)

3021		ina layer common (commisca)			,			
		Dynamic Pattern 11	148	149	58.0	58.4		
		Dynamic Pattern 12	150	151	58.8	59.2		
		Dynamic Pattern 13	152	153	59.6	60.0		
		Dynamic Pattern 14	154	155	60.4	8.06		
		Dynamic Pattern 15	156	157	61.2	61.6		
		Dynamic Pattern 16	158	159	62.0	62.4		
		Dynamic Pattern 17	160	161	62.7	63.1		
		Dynamic Pattern 18	162	163	63.5	63.9		
		Dynamic Pattern 19	164	165	64.3	64.7		
		Dynamic Pattern 20	166	167	65.1	65.5		
		Dynamic Pattern 21	168	169	65.9	66.3		
		Dynamic Pattern 22	170	171	66.7	67.1		
		Dynamic Pattern 23	172	173	67.5	67.8		
		Dynamic Pattern 24	174	175	68.2	68.6		
		Dynamic Pattern 25	176	177	69.0	69.4		
		Dynamic Pattern 26	178	179	69.8	70.2		
		Dynamic Pattern 27	180	181	70.6	71.0		
		Dynamic Pattern 28	182	183	71.4	71.8		
		Dynamic Pattern 29	184	185	72.2	72.5		
		Dynamic Pattern 30	186	187	72.9	73.3		
		Dynamic Pattern 31	188	189	73.7	74.1		
		Dynamic Pattern 32	190	191	74.5	74.9		
		Dynamic Pattern 33	192	193	75.3	75.7		
		Dynamic Pattern 34	194	195	76.1	76.5		
	Pattern	Dynamic Pattern 35	196	197	76.9	77.3		
25	selection	Dynamic Pattern 36	198	199	77.6	78.0	0	Snap
Ctd.	(continued)	Dynamic Pattern 37	200	201	78.4	78.8		Shap
	(commoca)	Dynamic Pattern 38	202	203	79.2	79.6		
		Dynamic Pattern 39	204	205	80.0	80.4		
		Dynamic Pattern 40	206	207	80.8	81.2		
		Dynamic Pattern 41	208	209	81.6	82.0		
		Dynamic Pattern 42	210	211	82.4	82.7		
		Dynamic Pattern 43	212	213	83.1	83.5		
		Dynamic Pattern 44	214	215	83.9	84.3		
		Dynamic Pattern 45	216	217	84.7	85.1		
		Dynamic Pattern 46	218	219	85.5	85.9		
		Dynamic Pattern 47	220	221	86.3	86.7		
		Dynamic Pattern 48	222	223	87.1	87.5		
		Dynamic Pattern 49	224	225	87.8	88.2		
		Dynamic Pattern 50	226	227	88.6	89.0		
		Special Pattern 01	228	229	89.4	89.8		
		Special Pattern 02	230	231	90.2	90.6		
		Special Pattern 03	232	233	91.0	91.4		
		Special Pattern 04	234	235	91.8	92.2		
		Special Pattern 05	236	237	92.5	92.9		
		Special Pattern 06	238	239	93.3	93.7		
		Special Pattern 07	240	241	94.1	94.5		
		Special Pattern 08	242	243	94.9	95.3		
		Special Pattern 09	244	245	95.7	96.1		
		Special Pattern 10	246	247	96.5	96.9		
		Special Pattern 11	248	249	97.3	97.6		
		Random Pixel	250	255	98.0	100		

		Stop (first pattern step)	0	2	0.0	0.8		
		CW fast \rightarrow slow	3	63	1.2	24.7		
		(run pattern step $1 \rightarrow n$)	3	63	1.2	24.7		
		Stop at current position	64	66	25.1	25.9		
		CCW slow \rightarrow fast	67	127	26.3	49.8		
		(run pattern step $n \rightarrow 1$)	07		20.5	47.0		
		Pattern Step 01	128	129	50.2	50.6		
		Pattern Step 02	130	131	51.0	51.4		
		Pattern Step 03	132	133	51.8	52.2		
		Pattern Step 04	134	135	52.5	52.9		
		Pattern Step 05	136	137	53.3	53.7		
		Pattern Step 06	138	139	54.1	54.5		
		Pattern Step 07	140	141	54.9	55.3		
		Pattern Step 08	142	143	55.7	56.1		
		Pattern Step 09	144	145	56.5	56.9		
		Pattern Step 10	146	147	57.3	57.6		
		Pattern Step 11	148	149	58.0	58.4		
		Pattern Step 12	150	151	58.8	59.2		
		Pattern Step 13	152	153	59.6	60.0		
		Pattern Step 14	154	155	60.4	8.06		
		Pattern Step 15	156	157	61.2	61.6		
		Pattern Step 16	158	159	62.0	62.4		
		Pattern Step 17	160	161	62.7	63.1		
		Pattern Step 18	162	163	63.5	63.9		
		Pattern Step 19	164	165	64.3	64.7		
		Pattern Step 20	166	167	65.1	65.5		
		Pattern Step 21	168	169	65.9	66.3		
26	Pattern step /	Pattern Step 22	170	171	66.7	67.1	0	Snap
	speed	Pattern Step 23	172	173	67.5	67.8	O	onap
		Pattern Step 24	174	175	68.2	68.6		
		Pattern Step 25	176	177	69.0	69.4		
		Pattern Step 26	178	179	69.8	70.2		
		Pattern Step 27	180	181	70.6	71.0		
		Pattern Step 28	182	183	71.4	71.8		
		Pattern Step 29	184	185	72.2	72.5		
		Pattern Step 30	186	187	72.9	73.3		
		Pattern Step 31	188	189	73.7	74.1		
		Pattern Step 32	190	191	74.5	74.9		
		Pattern Step 33	192	193	75.3	75.7		
		Pattern Step 34	194	195	76.1	76.5		
		Pattern Step 35	196	197	76.9	77.3		
		Pattern Step 36	198	199	77.6	78.0		
		Pattern Step 37	200	201	78.4	78.8		
		Pattern Step 41	208	209	81.6	82.0		
		Pattern Step 42	210	211	82.4	82.7		
		Pattern Step 43	212	213	83.1	83.5		
		Pattern Step 41	208	209	81.6	82.0		
		Pattern Step 42	210	211	82.4	82.7		
		Pattern Step 43	212	213	83.1	83.5		
		Pattern Step 44	214	215	83.9	84.3		
		Pattern Step 45	216	217	84.7	85.1		
	1	Pattern Step 46	218	219	85.5	85.9		1
		Pattorn Ston 47	220	221	943	947		

220

222

224

226

221

223

225

227

86.3

87.1

87.8

88.6

86.7

87.5

88.2

89.0

Pattern Step 47

Pattern Step 48

Pattern Step 49

Pattern Step 50

Sub Module: second layer control (continued)

					1				
		Pattern Step 51	228	229	89.4	89.8			
		Pattern Step 52	230	231	90.2	90.6			
		Pattern Step 53	232	233	91.0	91.4			
		Pattern Step 54	234	235	91.8	92.2			
		Pattern Step 55	236	237	92.5	92.9			
		Pattern Step 56	238	239	93.3	93.7			
26	Pattern step /	Pattern Step 57	240	241	94.1	94.5			
ctd.	speed	Pattern Step 58	242	243	94.9	95.3	0	Snap	
	continued	Pattern Step 59	244	245	95.7	96.1			
		Pattern Step 60	246	247	96.5	96.9			
		Pattern Step 61	248	249	97.3	97.6			
		Pattern Step 62	250	251	98.0	98.4			
		Pattern Step 63	252	253	98.8	99.2			
		Pattern Step 64	254	255	99.6	100.0			
		Off (no crossfading, Snap)	0	9	0	3.5		Snap	
		Crossfading:	0		0	5.5		энар	
		Snap → min. Xfade → max. Xfade							
		(fade in and fade out times are	10	127	3.9	49.8		Fade	
	Pattern step	identical)							
27	crossfading	Off (no crossfading, Snap)	128	137	50.2	53.7	0	Snap	
	(from one step	Crossfading with tail:	120	107	30.2	55.7	O	энар	
	to next)	Snap \rightarrow min. Xfade with tail \rightarrow max.							
		Xfade with tail	138	255	54.1	100		Fade	
		(fade in time is shorter than fade out	130	56 255	233 34	54.1	100	İ	Tude
		time)							
		Off (snap from one pattern to next)	0	9	0	3.5		Snap	
		Normal transition (snap → fade 5s)	10	63	3.9	24.7		Fade	
		Off (snap from one pattern to next)	64	73	25.1	28.6		Snap	
	Pattern	FOB (Fade Over Blackout) transition	04		20.1			эпар	
28	transition (from		74	127	29.0	49.8	Ο	Fade	
28	one pattern to	(snap → fade 5s)					0		
28		(snap \rightarrow fade 5s) Off (snap from one pattern to next)	128	137	50.2	53.7	0	Fade Snap	
28	one pattern to	(snap → fade 5s) Off (snap from one pattern to next) FOF (Fade Over Full) transition					0		
28	one pattern to	(snap → fade 5s) Off (snap from one pattern to next) FOF (Fade Over Full) transition (snap → fade 5s)	128 138	137 191	50.2 54.1	53.7 74.9	0	Snap	
28	one pattern to	(snap → fade 5s) Off (snap from one pattern to next) FOF (Fade Over Full) transition (snap → fade 5s) No function	128 138 192	137 191 255	50.2 54.1 75.3	53.7 74.9 100.0	0	Snap	
28	one pattern to	(snap → fade 5s) Off (snap from one pattern to next) FOF (Fade Over Full) transition (snap → fade 5s) No function Off	128 138 192 0	137 191 255 0	50.2 54.1 75.3 0	53.7 74.9 100.0 0	0	Snap	
	one pattern to next) Fixture total	(snap → fade 5s) Off (snap from one pattern to next) FOF (Fade Over Full) transition (snap → fade 5s) No function Off 1 fixture in total	128 138 192 0	137 191 255 0	50.2 54.1 75.3 0 0.4	53.7 74.9 100.0 0 0.4		Snap Fade	
28	one pattern to next)	(snap → fade 5s) Off (snap from one pattern to next) FOF (Fade Over Full) transition (snap → fade 5s) No function Off 1 fixture in total 2 fixtures in total	128 138 192 0 1	137 191 255 0 1	50.2 54.1 75.3 0 0.4 0.8	53.7 74.9 100.0 0 0.4 0.8	0	Snap	
	one pattern to next) Fixture total	(snap → fade 5s) Off (snap from one pattern to next) FOF (Fade Over Full) transition (snap → fade 5s) No function Off 1 fixture in total 2 fixtures in total 3254 fixtures in total	128 138 192 0 1 2 3	137 191 255 0 1 2 254	50.2 54.1 75.3 0 0.4 0.8 1.2	53.7 74.9 100.0 0 0.4 0.8 99.6		Snap Fade	
	one pattern to next) Fixture total	(snap → fade 5s) Off (snap from one pattern to next) FOF (Fade Over Full) transition (snap → fade 5s) No function Off 1 fixture in total 2 fixtures in total 3254 fixtures in total 255 fixtures in total	128 138 192 0 1 2 3 255	137 191 255 0 1 2 254 255	50.2 54.1 75.3 0 0.4 0.8 1.2 100	53.7 74.9 100.0 0 0.4 0.8 99.6 100		Snap Fade	
	one pattern to next) Fixture total	(snap → fade 5s) Off (snap from one pattern to next) FOF (Fade Over Full) transition (snap → fade 5s) No function Off 1 fixture in total 2 fixtures in total 3254 fixtures in total Off Off	128 138 192 0 1 2 3	137 191 255 0 1 2 254	50.2 54.1 75.3 0 0.4 0.8 1.2 100 0	53.7 74.9 100.0 0 0.4 0.8 99.6 100		Snap Fade	
29	one pattern to next) Fixture total number	(snap → fade 5s) Off (snap from one pattern to next) FOF (Fade Over Full) transition (snap → fade 5s) No function Off 1 fixture in total 2 fixtures in total 3254 fixtures in total 255 fixtures in total Off Fixture in position 1	128 138 192 0 1 2 3 255 0	137 191 255 0 1 2 254 255 0	50.2 54.1 75.3 0 0.4 0.8 1.2 100 0 0.4	53.7 74.9 100.0 0 0.4 0.8 99.6 100 0	0	Snap Fade Snap	
	one pattern to next) Fixture total	(snap → fade 5s) Off (snap from one pattern to next) FOF (Fade Over Full) transition (snap → fade 5s) No function Off 1 fixture in total 2 fixtures in total 3254 fixtures in total 255 fixtures in total Off Fixture in position 1 Fixture in position 2	128 138 192 0 1 2 3 255 0	137 191 255 0 1 2 254 255 0 1 2	50.2 54.1 75.3 0 0.4 0.8 1.2 100 0 0.4 0.8	53.7 74.9 100.0 0 0.4 0.8 99.6 100 0 0.4 0.8		Snap Fade	
29	one pattern to next) Fixture total number	(snap → fade 5s) Off (snap from one pattern to next) FOF (Fade Over Full) transition (snap → fade 5s) No function Off 1 fixture in total 2 fixtures in total 3254 fixtures in total Off Fixture in position 1 Fixture in position 2 Fixture in position 3 254	128 138 192 0 1 2 3 255 0 1 2 3	137 191 255 0 1 2 254 255 0 1 2 254	50.2 54.1 75.3 0 0.4 0.8 1.2 100 0 0.4 0.8 1.2	53.7 74.9 100.0 0 0.4 0.8 99.6 100 0 0.4 0.8 99.6	0	Snap Fade Snap	
29	one pattern to next) Fixture total number Fixture position	(snap → fade 5s) Off (snap from one pattern to next) FOF (Fade Over Full) transition (snap → fade 5s) No function Off 1 fixture in total 2 fixtures in total 3254 fixtures in total 255 fixtures in total Off Fixture in position 1 Fixture in position 2 Fixture in position 3 254 Fixture in position 255	128 138 192 0 1 2 3 255 0 1 2 3 255	137 191 255 0 1 2 254 255 0 1 2 254 255	50.2 54.1 75.3 0 0.4 0.8 1.2 100 0 0.4 0.8 1.2 100	53.7 74.9 100.0 0 0.4 0.8 99.6 100 0 0.4 0.8 99.6 100	0	Snap Fade Snap	
29 30 31	one pattern to next) Fixture total number Fixture position Red, pixel 01	(snap → fade 5s) Off (snap from one pattern to next) FOF (Fade Over Full) transition (snap → fade 5s) No function Off 1 fixture in total 2 fixtures in total 3254 fixtures in total 255 fixtures in total Off Fixture in position 1 Fixture in position 2 Fixture in position 3 254 Fixture in position 255 Intensity 0 → 100%	128 138 192 0 1 2 3 255 0 1 2 3 255 0	137 191 255 0 1 2 254 255 0 1 2 254 255 255	50.2 54.1 75.3 0 0.4 0.8 1.2 100 0 0.4 0.8 1.2 100 0	53.7 74.9 100.0 0 0.4 0.8 99.6 100 0 0.4 0.8 99.6 100 100	0 0	Snap Fade Snap Snap Fade	
29 30 31 32	one pattern to next) Fixture total number Fixture position Red, pixel 01 Green, pixel 01	(snap → fade 5s) Off (snap from one pattern to next) FOF (Fade Over Full) transition (snap → fade 5s) No function Off 1 fixture in total 2 fixtures in total 3254 fixtures in total 255 fixtures in total Off Fixture in position 1 Fixture in position 2 Fixture in position 3 254 Fixture in position 255 Intensity 0 → 100% Intensity 0 → 100%	128 138 192 0 1 2 3 255 0 1 2 3 255 0	137 191 255 0 1 2 254 255 0 1 2 254 255 255 255	50.2 54.1 75.3 0 0.4 0.8 1.2 100 0 0.4 0.8 1.2 100 0 0 0	53.7 74.9 100.0 0 0.4 0.8 99.6 100 0 0.4 0.8 99.6 100 100	0 0 0 0	Snap Fade Snap Fade Fade Fade	
30 31 32 33	Fixture total number Fixture position Red, pixel 01 Green, pixel 01 Blue, pixel 01	(snap → fade 5s) Off (snap from one pattern to next) FOF (Fade Over Full) transition (snap → fade 5s) No function Off 1 fixture in total 2 fixtures in total 3254 fixtures in total 255 fixtures in total Off Fixture in position 1 Fixture in position 2 Fixture in position 3 254 Fixture in position 255 Intensity 0 → 100% Intensity 0 → 100% Intensity 0 → 100%	128 138 192 0 1 2 3 255 0 1 2 3 255 0 0 0	137 191 255 0 1 2 254 255 0 1 2 254 255 255 255 255	50.2 54.1 75.3 0 0.4 0.8 1.2 100 0 0.4 0.8 1.2 100 0 0 0 0 0 0	53.7 74.9 100.0 0 0.4 0.8 99.6 100 0 0.4 0.8 99.6 100 100 100	0 0 0 0 0	Snap Snap Snap Fade Fade Fade Fade	
30 31 32 33 34	Fixture total number Fixture position Red, pixel 01 Green, pixel 01 Blue, pixel 01 Red, pixel 02	(snap → fade 5s) Off (snap from one pattern to next) FOF (Fade Over Full) transition (snap → fade 5s) No function Off 1 fixture in total 2 fixtures in total 3254 fixtures in total 255 fixtures in total Off Fixture in position 1 Fixture in position 2 Fixture in position 3 254 Fixture in position 255 Intensity 0 → 100%	128 138 192 0 1 2 3 255 0 1 2 3 255 0 0 0 0	137 191 255 0 1 2 254 255 0 1 2 254 255 255 255 255 255	50.2 54.1 75.3 0 0.4 0.8 1.2 100 0 0.4 0.8 1.2 100 0 0 0 0 0 0	53.7 74.9 100.0 0 0.4 0.8 99.6 100 0 0.4 0.8 99.6 100 100 100 100	0 0 0 0 0	Snap Snap Snap Fade Fade Fade Fade Fade	
30 31 32 33 34 35	Fixture total number Fixture position Red, pixel 01 Green, pixel 01 Blue, pixel 01 Red, pixel 02 Green, pixel 02	(snap → fade 5s) Off (snap from one pattern to next) FOF (Fade Over Full) transition (snap → fade 5s) No function Off 1 fixture in total 2 fixtures in total 3254 fixtures in total 255 fixtures in total Off Fixture in position 1 Fixture in position 2 Fixture in position 3 254 Fixture in position 255 Intensity 0 → 100%	128 138 192 0 1 2 3 255 0 1 2 3 255 0 0 0 0 0	137 191 255 0 1 2 254 255 0 1 2 254 255 255 255 255 255 255	50.2 54.1 75.3 0 0.4 0.8 1.2 100 0 0.4 0.8 1.2 100 0 0 0 0 0 0 0 0	53.7 74.9 100.0 0 0.4 0.8 99.6 100 0 0.4 0.8 99.6 100 100 100 100 100 100	0 0 0 0 0	Snap Snap Snap Fade Fade Fade Fade Fade Fade	
30 31 32 33 34 35 36	Fixture total number Fixture position Red, pixel 01 Green, pixel 01 Blue, pixel 01 Red, pixel 02 Green, pixel 02 Blue, pixel 02	$\begin{array}{l} (\operatorname{snap} \to \operatorname{fade} 5\operatorname{s}) \\ \operatorname{Off} (\operatorname{snap} \operatorname{from} \operatorname{one} \operatorname{pattern} \operatorname{to} \operatorname{next}) \\ \operatorname{FOF} (\operatorname{Fade} \operatorname{Over} \operatorname{Full}) \operatorname{transition} \\ (\operatorname{snap} \to \operatorname{fade} 5\operatorname{s}) \\ \operatorname{No} \operatorname{function} \\ \operatorname{Off} \\ 1 \operatorname{fixture} \operatorname{in} \operatorname{total} \\ 2 \operatorname{fixtures} \operatorname{in} \operatorname{total} \\ 3 \dots 254 \operatorname{fixtures} \operatorname{in} \operatorname{total} \\ 255 \operatorname{fixtures} \operatorname{in} \operatorname{total} \\ \operatorname{Off} \\ \operatorname{Fixture} \operatorname{in} \operatorname{position} 1 \\ \operatorname{Fixture} \operatorname{in} \operatorname{position} 2 \\ \operatorname{Fixture} \operatorname{in} \operatorname{position} 3 \dots 254 \\ \operatorname{Fixture} \operatorname{in} \operatorname{position} 255 \\ \operatorname{Intensity} 0 \to 100\% \\ Inte$	128 138 192 0 1 2 3 255 0 1 2 3 255 0 0 0 0 0 0	137 191 255 0 1 2 254 255 0 1 2 254 255 255 255 255 255 255	50.2 54.1 75.3 0 0.4 0.8 1.2 100 0 0.4 0.8 1.2 100 0 0 0 0 0 0	53.7 74.9 100.0 0 0.4 0.8 99.6 100 0 0.4 0.8 99.6 100 100 100 100 100 100 100	0 0 0 0 0 0	Snap Snap Snap Snap Fade Fade Fade Fade Fade Fade Fade Fad	
29 30 31 32 33 34 35 36 37	Fixture total number Fixture position Red, pixel 01 Green, pixel 01 Blue, pixel 01 Red, pixel 02 Green, pixel 02 Blue, pixel 02 Red, pixel 03	$\begin{array}{l} (\operatorname{snap} \to \operatorname{fade} 5\operatorname{s}) \\ \operatorname{Off} (\operatorname{snap} \operatorname{from} \operatorname{one} \operatorname{pattern} \operatorname{to} \operatorname{next}) \\ \operatorname{FOF} (\operatorname{Fade} \operatorname{Over} \operatorname{Full}) \operatorname{transition} \\ (\operatorname{snap} \to \operatorname{fade} 5\operatorname{s}) \\ \operatorname{No} \operatorname{function} \\ \operatorname{Off} \\ 1 \operatorname{fixture} \operatorname{in} \operatorname{total} \\ 2 \operatorname{fixtures} \operatorname{in} \operatorname{total} \\ 3 \dots 254 \operatorname{fixtures} \operatorname{in} \operatorname{total} \\ 255 \operatorname{fixtures} \operatorname{in} \operatorname{total} \\ \operatorname{Off} \\ \operatorname{Fixture} \operatorname{in} \operatorname{position} 1 \\ \operatorname{Fixture} \operatorname{in} \operatorname{position} 2 \\ \operatorname{Fixture} \operatorname{in} \operatorname{position} 3 \dots 254 \\ \operatorname{Fixture} \operatorname{in} \operatorname{position} 255 \\ \operatorname{Intensity} 0 \to 100\% \\ Inte$	128 138 192 0 1 2 3 255 0 1 2 3 255 0 0 0 0 0 0	137 191 255 0 1 2 254 255 0 1 2 254 255 255 255 255 255 255 255 255	50.2 54.1 75.3 0 0.4 0.8 1.2 100 0 0.4 0.8 1.2 100 0 0 0 0 0 0	53.7 74.9 100.0 0 0.4 0.8 99.6 100 0.4 0.8 99.6 100 100 100 100 100 100 100 100	0 0 0 0 0 0	Snap Fade Snap Snap Fade	
29 30 31 32 33 34 35 36 37 38	Fixture total number Fixture position Red, pixel 01 Green, pixel 01 Blue, pixel 02 Green, pixel 02 Green, pixel 02 Red, pixel 03 Green, pixel 03 Green, pixel 03	$\begin{array}{l} (\operatorname{snap} \to \operatorname{fade} 5\operatorname{s}) \\ \operatorname{Off} (\operatorname{snap} \operatorname{from} \operatorname{one} \operatorname{pattern} \operatorname{to} \operatorname{next}) \\ \operatorname{FOF} (\operatorname{Fade} \operatorname{Over} \operatorname{Full}) \operatorname{transition} \\ (\operatorname{snap} \to \operatorname{fade} 5\operatorname{s}) \\ \operatorname{No} \operatorname{function} \\ \operatorname{Off} \\ 1 \operatorname{fixture} \operatorname{in} \operatorname{total} \\ 2 \operatorname{fixtures} \operatorname{in} \operatorname{total} \\ 3254 \operatorname{fixtures} \operatorname{in} \operatorname{total} \\ 255 \operatorname{fixtures} \operatorname{in} \operatorname{total} \\ \operatorname{Off} \\ \\ \operatorname{Fixture} \operatorname{in} \operatorname{position} 1 \\ \operatorname{Fixture} \operatorname{in} \operatorname{position} 2 \\ \operatorname{Fixture} \operatorname{in} \operatorname{position} 3 \dots 254 \\ \operatorname{Fixture} \operatorname{in} \operatorname{position} 3 \dots 255 \\ \operatorname{Intensity} 0 \to 100\% \\ $	128 138 192 0 1 2 3 255 0 1 2 3 255 0 0 0 0 0 0 0	137 191 255 0 1 2 254 255 0 1 2 254 255 255 255 255 255 255 255 255 2	50.2 54.1 75.3 0 0.4 0.8 1.2 100 0 0.4 0.8 1.2 100 0 0 0 0 0 0 0	53.7 74.9 100.0 0 0.4 0.8 99.6 100 0.4 0.8 99.6 100 100 100 100 100 100 100 100 100	0 0 0 0 0 0 0	Snap Fade Snap Snap Fade Fade Fade Fade Fade Fade Fade Fade	
29 30 31 32 33 34 35 36 37	Fixture total number Fixture position Red, pixel 01 Green, pixel 01 Blue, pixel 01 Red, pixel 02 Green, pixel 02 Blue, pixel 02 Red, pixel 03	$\begin{array}{l} (\operatorname{snap} \to \operatorname{fade} 5\operatorname{s}) \\ \operatorname{Off} (\operatorname{snap} \operatorname{from} \operatorname{one} \operatorname{pattern} \operatorname{to} \operatorname{next}) \\ \operatorname{FOF} (\operatorname{Fade} \operatorname{Over} \operatorname{Full}) \operatorname{transition} \\ (\operatorname{snap} \to \operatorname{fade} 5\operatorname{s}) \\ \operatorname{No} \operatorname{function} \\ \operatorname{Off} \\ 1 \operatorname{fixture} \operatorname{in} \operatorname{total} \\ 2 \operatorname{fixtures} \operatorname{in} \operatorname{total} \\ 3 \dots 254 \operatorname{fixtures} \operatorname{in} \operatorname{total} \\ 255 \operatorname{fixtures} \operatorname{in} \operatorname{total} \\ \operatorname{Off} \\ \operatorname{Fixture} \operatorname{in} \operatorname{position} 1 \\ \operatorname{Fixture} \operatorname{in} \operatorname{position} 2 \\ \operatorname{Fixture} \operatorname{in} \operatorname{position} 3 \dots 254 \\ \operatorname{Fixture} \operatorname{in} \operatorname{position} 255 \\ \operatorname{Intensity} 0 \to 100\% \\ Inte$	128 138 192 0 1 2 3 255 0 1 2 3 255 0 0 0 0 0 0	137 191 255 0 1 2 254 255 0 1 2 254 255 255 255 255 255 255 255 255	50.2 54.1 75.3 0 0.4 0.8 1.2 100 0 0.4 0.8 1.2 100 0 0 0 0 0 0	53.7 74.9 100.0 0 0.4 0.8 99.6 100 0.4 0.8 99.6 100 100 100 100 100 100 100 100	0 0 0 0 0 0	Snap Fade Snap Snap Fade	

Sub Module: second layer control (continued)

41	Green, pixel 04	Intensity 0 → 100%	0	255	0	100	0	Fade
42	Blue, pixel 04	Intensity 0 → 100%	0	255	0	100	0	Fade
43	Red, pixel 05	Intensity 0 → 100%	0	255	0	100	0	Fade
44	Green, pixel 05	Intensity 0 → 100%	0	255	0	100	0	Fade
45	Blue, pixel 05	Intensity 0 → 100%	0	255	0	100	0	Fade
46	Red, pixel 06	Intensity 0 → 100%	0	255	0	100	0	Fade
47	Green, pixel 06	Intensity 0 → 100%	0	255	0	100	0	Fade
48	Blue, pixel 06	Intensity 0 → 100%	0	255	0	100	0	Fade
49	Red, pixel 07	Intensity 0 → 100%	0	255	0	100	0	Fade
50	Green, pixel 07	Intensity 0 → 100%	0	255	0	100	0	Fade
51	Blue, pixel 07	Intensity 0 → 100%	0	255	0	100	0	Fade
52	Red, pixel 08	Intensity 0 → 100%	0	255	0	100	0	Fade
53	Green, pixel 08	Intensity 0 → 100%	0	255	0	100	0	Fade
54	Blue, pixel 08	Intensity 0 → 100%	0	255	0	100	0	Fade
55	Red, pixel 09	Intensity 0 → 100%	0	255	0	100	0	Fade
56	Green, pixel 09	Intensity 0 → 100%	0	255	0	100	0	Fade
57	Blue, pixel 09	Intensity 0 → 100%	0	255	0	100	0	Fade
58	Red, pixel 10	Intensity 0 → 100%	0	255	0	100	0	Fade
59	Green, pixel 10	Intensity 0 → 100%	0	255	0	100	0	Fade
60	Blue, pixel 10	Intensity 0 → 100%	0	255	0	100	0	Fade
61	Red, pixel 11	Intensity 0 → 100%	0	255	0	100	0	Fade
62	Green, pixel 11	Intensity 0 → 100%	0	255	0	100	0	Fade
63	Blue, pixel 11	Intensity 0 → 100%	0	255	0	100	0	Fade
64	Red, pixel 12	Intensity 0 → 100%	0	255	0	100	0	Fade
65	Green, pixel 12	Intensity 0 → 100%	0	255	0	100	0	Fade
66	Blue, pixel 12	Intensity 0 → 100%	0	255	0	100	0	Fade
67	Red, pixel 13	Intensity 0 → 100%	0	255	0	100	0	Fade
68	Green, pixel 13	Intensity 0 → 100%	0	255	0	100	0	Fade
69	Blue, pixel 13	Intensity 0 → 100%	0	255	0	100	0	Fade
70	Red, pixel 14	Intensity 0 → 100%	0	255	0	100	0	Fade
71	Green, pixel 14	Intensity 0 → 100%	0	255	0	100	0	Fade
72	Blue, pixel 14	Intensity 0 → 100%	0	255	0	100	0	Fade
73	Red, pixel 15	Intensity 0 → 100%	0	255	0	100	0	Fade
74	Green, pixel 15	Intensity 0 → 100%	0	255	0	100	0	Fade
75	Blue, pixel 15	Intensity 0 → 100%	0	255	0	100	0	Fade
76	Red, pixel 16	Intensity 0 → 100%	0	255	0	100	0	Fade
77	Green, pixel 16	Intensity 0 → 100%	0	255	0	100	0	Fade
78	Blue, pixel 16	Intensity 0 → 100%	0	255	0	100	0	Fade
79	Red, pixel 17	Intensity 0 → 100%	0	255	0	100	0	Fade
80	Green, pixel 17	Intensity 0 → 100%	0	255	0	100	0	Fade
81	Blue, pixel 17	Intensity 0 → 100%	0	255	0	100	0	Fade
82	Red, pixel 18	Intensity 0 → 100%	0	255	0	100	0	Fade
83	Green, pixel 18	Intensity 0 → 100%	0	255	0	100	0	Fade
84	Blue, pixel 18	Intensity 0 → 100%	0	255	0	100	0	Fade

DMX Mode 5: MultiPix Compressed RGB

63 DMX Channels

Chai	nnel	Command	D <i>N</i> ran		Per	cent	Default DMX	Fade
Maiı	n module: basic o	control						
2	Tilt coarse Tilt fine	Tilt back → front	0	65535	0	100	32768	Fade
3	Intensity coarse Intensity fine	Intensity 0 → 100%	0	65535	0	100	32768	Fade
	microny mic	Closed	0	4	0	1.6		Snap
		Single flash each time value is changed within range 005 → 009	5	9	2.0	3.5		Snap
		Pulse slow → fast	10	39	3.9	15.3		Fade
_		Opening pulse slow → fast	40	69	15.7	27.1		Fade
5	Shutter	Closing pulse slow → fast	70	99	27.5	38.8	255	Fade
		Double flash slow → fast	100	129	39.2	50.6		Fade
		Random pixel strobe slow → fast	130	159	51.0	62.4		Fade
		Random all strobe slow → fast	160	199	62.7	78.0		Fade
		Strobe sync all pixels slow \rightarrow fast	200	250	78.4	98.0		Fade
		Open	251	255	98.4	100		Snap
6	Zoom	Zoom narrow → wide	0	255	0	100	0	Fade
7	Control/Settings	See 'Control /	Settings	channe	l' on pa	ge 79		
	Color	Open	0	9	0	3.5		Snap
8	Temperature Control	Fade through color temperatures of 10 000 K to 2 500 K stepless (interpolation)	10	255	4.3	100	0	Fade
		HQ (high quality), saturated color	0	9	0	3.5		Snap
		Crossfade, saturated to unsaturated color	10	117	3.9	45.9		Fade
9	CQC (Color Quality Control) /	HQ (high quality), unsaturated color	118	127	46.3	49.8	0	Snap
	Saturation	HO (high output), unsaturated color	128	137	50.2	53.7		
		Crossfade, unsaturated to saturated color	138	245	54.1	96.1		Fade
		HO (high output), saturated color	246	255	96.5	100		Snap
10	Red, pixel 01	Intensity 0 → 100%	0	255	0	100	0	Fade
11	Green, pixel 01	Intensity 0 → 100%	0	255	0	100	0	Fade
12	Blue, pixel 01	Intensity 0 → 100%	0	255	0	100	0	Fade
13	Red, pixel 02	Intensity 0 → 100%	0	255	0	100	0	Fade
14	Green, pixel 02	Intensity 0 → 100%	0	255	0	100	0	Fade
15	Blue, pixel 02	Intensity 0 → 100%	0	255	0	100	0	Fade
16	Red, pixel 03	Intensity 0 → 100%	0	255	0	100	0	Fade
17	Green, pixel 03	Intensity 0 → 100%	0	255	0	100	0	Fade
18	Blue, pixel 03	Intensity 0 → 100%	0	255	0	100	0	Fade
19	Red, pixel 04	Intensity 0 → 100%	0	255	0	100	0	Fade
20	Green, pixel 04	Intensity 0 → 100%	0	255	0	100	0	Fade
21	Blue, pixel 04	Intensity 0 → 100%	0	255	0	100	0	Fade
22	Red, pixel 05	Intensity $0 \rightarrow 100\%$	0	255	0	100	0	Fade
23	Green, pixel 05	Intensity 0 → 100%	0	255	0	100	0	Fade
24	Blue, pixel 05	Intensity $0 \rightarrow 100\%$	0	255	0	100	0	Fade
25	Red, pixel 06	Intensity 0 → 100%	0	255	0	100	0	Fade
26	Green, pixel 06	Intensity 0 → 100%	0	255	0	100	0	Fade
27	Blue, pixel 06	Intensity 0 → 100%	0	255	0	100	0	Fade

Main module: basic control (continued)

28	Red, pixel 07	Intensity 0 → 100%	0	255	0	100	0	Fade
29	Green, pixel 07	Intensity $0 \rightarrow 100\%$	0	255	0	100	0	Fade
30	Blue, pixel 07	Intensity $0 \rightarrow 100\%$	0	255	0	100	0	Fade
31	Red, pixel 08	Intensity $0 \rightarrow 100\%$	0	255	0	100	0	
32	•	,	0	255	0	100	0	Fade
	Green, pixel 08	Intensity 0 → 100%		255	0	100		Fade
33 34	Blue, pixel 08	Intensity 0 → 100%	0	255	0	100	0	Fade
	Red, pixel 09	Intensity 0 → 100%					0	Fade
35	Green, pixel 09	Intensity 0 → 100%	0	255	0	100	0	Fade
36	Blue, pixel 09	Intensity 0 → 100%	0	255	0	100	0	Fade
37	Red, pixel 10	Intensity 0 → 100%	0	255	0	100	0	Fade
38	Green, pixel 10	Intensity 0 → 100%	0	255	0	100	0	Fade
39	Blue, pixel 10	Intensity 0 → 100%	0	255	0	100	0	Fade
40	Red, pixel 11	Intensity 0 → 100%	0	255	0	100	0	Fade
41	Green, pixel 11	Intensity 0 → 100%	0	255	0	100	0	Fade
42	Blue, pixel 11	Intensity 0 → 100%	0	255	0	100	0	Fade
43	Red, pixel 12	Intensity 0 → 100%	0	255	0	100	0	Fade
44	Green, pixel 12	Intensity 0 → 100%	0	255	0	100	0	Fade
45	Blue, pixel 12	Intensity 0 → 100%	0	255	0	100	0	Fade
46	Red, pixel 13	Intensity 0 → 100%	0	255	0	100	0	Fade
47	Green, pixel 13	Intensity 0 → 100%	0	255	0	100	0	Fade
48	Blue, pixel 13	Intensity 0 → 100%	0	255	0	100	0	Fade
49	Red, pixel 14	Intensity 0 → 100%	0	255	0	100	0	Fade
50	Green, pixel 14	Intensity 0 → 100%	0	255	0	100	0	Fade
51	Blue, pixel 14	Intensity 0 → 100%	0	255	0	100	0	Fade
52	Red, pixel 15	Intensity 0 → 100%	0	255	0	100	0	Fade
53	Green, pixel 15	Intensity 0 → 100%	0	255	0	100	0	Fade
54	Blue, pixel 15	Intensity 0 → 100%	0	255	0	100	0	Fade
55	Red, pixel 16	Intensity 0 → 100%	0	255	0	100	0	Fade
56	Green, pixel 16	Intensity 0 → 100%	0	255	0	100	0	Fade
57	Blue, pixel 16	Intensity 0 → 100%	0	255	0	100	0	Fade
58	Red, pixel 17	Intensity 0 → 100%	0	255	0	100	0	Fade
59	Green, pixel 17	Intensity 0 → 100%	0	255	0	100	0	Fade
60	Blue, pixel 17	Intensity 0 → 100%	0	255	0	100	0	Fade
61	Red, pixel 18	Intensity 0 → 100%	0	255	0	100	0	Fade
62	Green, pixel 18	Intensity 0 → 100%	0	255	0	100	0	Fade
63	Blue, pixel 18	Intensity 0 → 100%	0	255	0	100	0	Fade

DMX Mode 6: MultiPix Compressed RGBL

81 DMX Channels

1 Till (2 Till (3 Inte 3 Inte 4 Inte 5 Shu 6 Zoo 7 Cor 8 Col 10 Rec 11 Gre 12 Blue 13 Lim 14 Rec 15 Gre	el module: basic t coarse t fine tensity coarse tensity fine nutter oom ontrol/Settings olor emperature ontrol	Command control Tilt back → front Intensity 0 → 100% Closed Single flash each time value is changed within range 005 → 009 Pulse slow → fast Opening pulse slow → fast Closing pulse slow → fast Double flash slow → fast Random pixel strobe slow → fast Random all strobe slow → fast Strobe sync all pixels slow → fast Open Zoom narrow → wide See 'Control / Open Fade through color temperatures of 10 000 K to 2 500 K stepless	0 0 0 5 10 40 70 100 130 160 200 251 0	65535 65535 4 9 39 69 99 129 159 199 250 255 255 channel	0 0 0 2.0 3.9 15.7 27.5 39.2 51.0 62.7 78.4 98.4	100 100 1.6 3.5 15.3 27.1 38.8 50.6 62.4 78.0 98.0 100	32768 32768 255	Fade Fade Snap Snap Fade Fade Fade Fade Fade Fade
1 Till (2 Till (3 Inte 3 Inte 4 Inte 5 Shu 6 Zoo 7 Cor 8 Col 10 Rec 11 Gre 12 Blue 13 Lim 14 Rec 15 Gre	t coarse t fine tensity coarse tensity fine nutter oom ontrol/Settings olor emperature	Tilt back → front Intensity 0 → 100% Closed Single flash each time value is changed within range 005 → 009 Pulse slow → fast Opening pulse slow → fast Closing pulse slow → fast Double flash slow → fast Random pixel strobe slow → fast Random all strobe slow → fast Strobe sync all pixels slow → fast Open Zoom narrow → wide See 'Control / Open Fade through color temperatures	0 0 5 10 40 70 100 130 160 200 251 0 Settings	65535 4 9 39 69 99 129 159 199 250 255 255	0 2.0 3.9 15.7 27.5 39.2 51.0 62.7 78.4 98.4	100 1.6 3.5 15.3 27.1 38.8 50.6 62.4 78.0 98.0 100	32768	Fade Snap Snap Fade Fade Fade Fade
5 Shu 6 Zoo 7 Cor 8 Col 10 Rec 11 Gre 12 Blue 13 Lim 14 Rec 15 Gre	t fine tensity coarse tensity fine nutter oom ontrol/Settings olor emperature	Intensity 0 → 100% Closed Single flash each time value is changed within range 005 → 009 Pulse slow → fast Opening pulse slow → fast Closing pulse slow → fast Double flash slow → fast Random pixel strobe slow → fast Random all strobe slow → fast Strobe sync all pixels slow → fast Open Zoom narrow → wide See 'Control / Open Fade through color temperatures	0 0 5 10 40 70 100 130 160 200 251 0 Settings	65535 4 9 39 69 99 129 159 199 250 255 255	0 2.0 3.9 15.7 27.5 39.2 51.0 62.7 78.4 98.4	100 1.6 3.5 15.3 27.1 38.8 50.6 62.4 78.0 98.0 100	32768	Fade Snap Snap Fade Fade Fade Fade
5 Shu 6 Zoo 7 Cor 8 Col 8 Cor 9 Quo / So 10 Rec 11 Gre 12 Blue 13 Lim 14 Rec 15 Gre	tensity coarse tensity fine nutter oom ontrol/Settings olor emperature	Intensity 0 → 100% Closed Single flash each time value is changed within range 005 → 009 Pulse slow → fast Opening pulse slow → fast Closing pulse slow → fast Double flash slow → fast Random pixel strobe slow → fast Random all strobe slow → fast Strobe sync all pixels slow → fast Open Zoom narrow → wide See 'Control / Open Fade through color temperatures	0 0 5 10 40 70 100 130 160 200 251 0 Settings	65535 4 9 39 69 99 129 159 199 250 255 255	0 2.0 3.9 15.7 27.5 39.2 51.0 62.7 78.4 98.4	100 1.6 3.5 15.3 27.1 38.8 50.6 62.4 78.0 98.0 100	32768	Fade Snap Snap Fade Fade Fade Fade
5 Shu 6 Zoo 7 Cor 8 Col 10 Rec 11 Gre 12 Blue 13 Lim 14 Rec 15 Gre	nutter oom ontrol/Settings olor emperature	Closed Single flash each time value is changed within range 005 → 009 Pulse slow → fast Opening pulse slow → fast Closing pulse slow → fast Double flash slow → fast Random pixel strobe slow → fast Random all strobe slow → fast Strobe sync all pixels slow → fast Open Zoom narrow → wide See 'Control / Open Fade through color temperatures	0 5 10 40 70 100 130 160 200 251 0 Settings	4 9 39 69 99 129 159 199 250 255 255	0 2.0 3.9 15.7 27.5 39.2 51.0 62.7 78.4 98.4	1.6 3.5 15.3 27.1 38.8 50.6 62.4 78.0 98.0 100		Snap Snap Fade Fade Fade
5 Shu 6 Zoo 7 Cor 8 Col 10 Rec 11 Gre 12 Blue 13 Lim 14 Rec 15 Gre	oom ontrol/Settings olor emperature	Single flash each time value is changed within range 005 → 009 Pulse slow → fast Opening pulse slow → fast Closing pulse slow → fast Double flash slow → fast Random pixel strobe slow → fast Random all strobe slow → fast Strobe sync all pixels slow → fast Open Zoom narrow → wide See 'Control / Open Fade through color temperatures	5 10 40 70 100 130 160 200 251 0 Settings	9 39 69 99 129 159 199 250 255 255	2.0 3.9 15.7 27.5 39.2 51.0 62.7 78.4 98.4	3.5 15.3 27.1 38.8 50.6 62.4 78.0 98.0 100	255	Snap Fade Fade Fade
6 Zoo 7 Cor 8 Tem Cor 9 Quo / So 10 Rec 11 Gre 12 Blue 13 Lim 14 Rec 15 Gre	oom ontrol/Settings olor emperature	Single flash each time value is changed within range 005 → 009 Pulse slow → fast Opening pulse slow → fast Closing pulse slow → fast Double flash slow → fast Random pixel strobe slow → fast Random all strobe slow → fast Strobe sync all pixels slow → fast Open Zoom narrow → wide See 'Control / Open Fade through color temperatures	10 40 70 100 130 160 200 251 0	39 69 99 129 159 199 250 255 255	3.9 15.7 27.5 39.2 51.0 62.7 78.4 98.4	15.3 27.1 38.8 50.6 62.4 78.0 98.0 100	255	Snap Fade Fade Fade
6 Zoo 7 Cor 8 Tem Cor 9 Quo / So 10 Rec 11 Gre 12 Blue 13 Lim 14 Rec 15 Gre	oom ontrol/Settings olor emperature	Pulse slow → fast Opening pulse slow → fast Closing pulse slow → fast Double flash slow → fast Random pixel strobe slow → fast Random all strobe slow → fast Strobe sync all pixels slow → fast Open Zoom narrow → wide See 'Control / Open Fade through color temperatures	40 70 100 130 160 200 251 0 Settings	69 99 129 159 199 250 255 255	15.7 27.5 39.2 51.0 62.7 78.4 98.4	27.1 38.8 50.6 62.4 78.0 98.0	255	Fade Fade
6 Zoo 7 Cor 8 Tem Cor 9 Quo / So 10 Rec 11 Gre 12 Blue 13 Lim 14 Rec 15 Gre	oom ontrol/Settings olor emperature	Opening pulse slow → fast Closing pulse slow → fast Double flash slow → fast Random pixel strobe slow → fast Random all strobe slow → fast Strobe sync all pixels slow → fast Open Zoom narrow → wide See 'Control / Open Fade through color temperatures	40 70 100 130 160 200 251 0 Settings	69 99 129 159 199 250 255 255	15.7 27.5 39.2 51.0 62.7 78.4 98.4	27.1 38.8 50.6 62.4 78.0 98.0	255	Fade Fade
6 Zoo 7 Cor 8 Tem Cor 9 Quo / So 10 Rec 11 Gre 12 Blue 13 Lim 14 Rec 15 Gre	oom ontrol/Settings olor emperature	Closing pulse slow → fast Double flash slow → fast Random pixel strobe slow → fast Random all strobe slow → fast Strobe sync all pixels slow → fast Open Zoom narrow → wide See 'Control / Open Fade through color temperatures	100 130 160 200 251 0 Settings	129 159 199 250 255 255	27.5 39.2 51.0 62.7 78.4 98.4	38.8 50.6 62.4 78.0 98.0	255	Fade Fade
7 Cor 8 Col 8 Tenr Cor 9 Quo / Sc 10 Red 11 Gre 12 Blue 13 Lim 14 Red 15 Gre	ontrol/Settings olor emperature	Double flash slow → fast Random pixel strobe slow → fast Random all strobe slow → fast Strobe sync all pixels slow → fast Open Zoom narrow → wide See 'Control / Open Fade through color temperatures	100 130 160 200 251 0 Settings	129 159 199 250 255 255	39.2 51.0 62.7 78.4 98.4	50.6 62.4 78.0 98.0 100		Fade
7 Cor 8 Col 8 Tenr Cor 9 Quo / Sc 10 Red 11 Gre 12 Blue 13 Lim 14 Red 15 Gre	ontrol/Settings olor emperature	Random pixel strobe slow → fast Random all strobe slow → fast Strobe sync all pixels slow → fast Open Zoom narrow → wide See 'Control / Open Fade through color temperatures	130 160 200 251 0 Settings	159 199 250 255 255	51.0 62.7 78.4 98.4	62.4 78.0 98.0 100		
7 Cor 8 Col 8 Tenr Cor 9 Quo / Sc 10 Red 11 Gre 12 Blue 13 Lim 14 Red 15 Gre	ontrol/Settings olor emperature	Random all strobe slow → fast Strobe sync all pixels slow → fast Open Zoom narrow → wide See 'Control / Open Fade through color temperatures	160 200 251 0 Settings	199 250 255 255	62.7 78.4 98.4	78.0 98.0 100		
7 Cor 8 Col 8 Tenr Cor 9 Quo / Sc 10 Red 11 Gre 12 Blue 13 Lim 14 Red 15 Gre	ontrol/Settings olor emperature	Strobe sync all pixels slow → fast Open Zoom narrow → wide See 'Control / Open Fade through color temperatures	200 251 0 Settings	250 255 255	78.4 98.4	98.0 100		Fade
7 Cor 8 Col 8 Tenr Cor 9 Quo / Sc 10 Red 11 Gre 12 Blue 13 Lim 14 Red 15 Gre	ontrol/Settings olor emperature	Open Zoom narrow → wide See 'Control / Open Fade through color temperatures	251 0 Settings	255 255	98.4	100		Fade
7 Cor 8 Col 8 Tenr Cor 9 Quo / Sc 10 Red 11 Gre 12 Blue 13 Lim 14 Red 15 Gre	ontrol/Settings olor emperature	Zoom narrow → wide See 'Control / Open Fade through color temperatures	0 Settings	255				Snap
7 Cor 8 Col 8 Tenr Cor 9 Quo / Sc 10 Red 11 Gre 12 Blue 13 Lim 14 Red 15 Gre	ontrol/Settings olor emperature	See 'Control / Open Fade through color temperatures	Settings			100	0	Fade
9 CQ Quo / Scott S	olor emperature	Open Fade through color temperatures		CHAINE	l' on na			raac
8 Tem Cor 9 Quo / Sc 10 Red 11 Gre 12 Blue 13 Lim 14 Red 15 Gre	emperature	Fade through color temperatures	1 0	9	0	3.5		Spap.
9 CQ Quo / Sc 10 Rec 11 Gre 12 Blue 13 Limit 14 Rec 15 Gre	•			7	0	3.3	-	Snap
9 Quo / Sc 10 Rec 11 Gre 12 Blue 13 Lim 14 Rec 15 Gre 15 Gre 15 Cre 0.11101	(interpolation)	10	255	4.3	100	0	Fade	
9 Quo / Sc 10 Rec 11 Gre 12 Blue 13 Lim 14 Rec 15 Gre 15 Gre 15 Cre	HQ (high quality), saturated color	0	9	0	3.5		Snap	
9 Quo / Sc 10 Rec 11 Gre 12 Blue 13 Lim 14 Rec 15 Gre 15 Gre 15 Cre	Crossfade, saturated to	1.0		0.0				
9 Quo / Sc 10 Rec 11 Gre 12 Blue 13 Lim 14 Rec 15 Gre 15 Gre 15 Cre	unsaturated color	10	117	3.9	45.9		Fade	
10 Red 11 Gre 12 Blue 13 Lim 14 Red 15 Gre	QC (Color	HQ (high quality), unsaturated color	118	127	46.3	49.8		6
11 Gre 12 Blue 13 Lime 14 Red 15 Gre	uality Control) Saturation	HO (high output), unsaturated color	128	137	50.2	53.7	0	Snap
11 Gre 12 Blue 13 Lime 14 Red 15 Gre		Crossfade, unsaturated to saturated color	138	245	54.1	96.1		Fade
11 Gre 12 Blue 13 Lime 14 Red 15 Gre		HO (high output), saturated color	246	255	96.5	100		Snap
12 Blue 13 Lim 14 Red 15 Gre	ed, pixel 01	Intensity 0 → 100%	0	255	0	100		
13 Lim 14 Red 15 Gre	reen, pixel 01	Intensity 0 → 100%	0	255	0	100		
14 Red 15 Gre	ue, pixel 01	Intensity 0 → 100%	0	255	0	100		
15 Gre	me, pixel 01	Intensity 0 → 100%	0	255	0	100]	
	ed, pixel 02	Intensity 0 → 100%	0	255	0	100]	
16 Blue	reen, pixel 02	Intensity 0 → 100%	0	255	0	100]	
	ue, pixel 02	Intensity 0 → 100%	0	255	0	100		
17 Lim	me, pixel 02	Intensity 0 → 100%	0	255	0	100		
18 Red	ed, pixel 03	Intensity 0 → 100%	0	255	0	100		
19 Gre		Intensity 0 → 100%	0	255	0	100	0	Eado
20 Blue	reen, pixel 03	Intensity 0 → 100%	0	255	0	100	0	Fade
21 Lim		Intensity 0 → 100%	0	255	0	100		
22 Red	reen, pixel 03	Intensity 0 → 100%	0	255	0	100		
23 Gre	reen, pixel 03 ue, pixel 03	If the fishly $0 \rightarrow 100/6$	0	255	0	100		
24 Blue	reen, pixel 03 ue, pixel 03 me, pixel 03	Intensity $0 \rightarrow 100\%$	0	255	0	100		
	reen, pixel 03 ue, pixel 03 me, pixel 03 ed, pixel 04			255	0	100]	
	reen, pixel 03 ue, pixel 03 me, pixel 03 ed, pixel 04 reen, pixel 04	Intensity 0 → 100%	0		0	100]	
	reen, pixel 03 ue, pixel 03 me, pixel 03 ed, pixel 04 reen, pixel 04 ue, pixel 04	Intensity $0 \rightarrow 100\%$ Intensity $0 \rightarrow 100\%$	0	255	0	100]	
	reen, pixel 03 ue, pixel 03 me, pixel 03 ed, pixel 04 reen, pixel 04 ue, pixel 04 me, pixel 04	Intensity $0 \rightarrow 100\%$ Intensity $0 \rightarrow 100\%$ Intensity $0 \rightarrow 100\%$		255 255	U		7	
29 Lim	reen, pixel 03 ue, pixel 03 me, pixel 03 ed, pixel 04 reen, pixel 04 ue, pixel 04 me, pixel 04 ed, pixel 05	Intensity $0 \rightarrow 100\%$ Intensity $0 \rightarrow 100\%$ Intensity $0 \rightarrow 100\%$ Intensity $0 \rightarrow 100\%$	0		0	100		

Main module: basic control (continued)

		t common (commoca)				ı	1	
	Red, pixel 06	Intensity 0 → 100%	0	255	0	100		
31	Green, pixel 06	Intensity 0 → 100%	0	255	0	100		
32	Blue, pixel 06	Intensity 0 → 100%	0	255	0	100		
	Lime, pixel 06	Intensity 0 → 100%	0	255	0	100		
34	Red, pixel 07	Intensity 0 → 100%	0	255	0	100		
35	Green, pixel 07	Intensity 0 → 100%	0	255	0	100		
36	Blue, pixel 07	Intensity 0 → 100%	0	255	0	100		
37	Lime, pixel 07	Intensity 0 → 100%	0	255	0	100		
38	Red, pixel 08	Intensity 0 → 100%	0	255	0	100		
39	Green, pixel 08	Intensity 0 → 100%	0	255	0	100		
40	Blue, pixel 08	Intensity 0 → 100%	0	255	0	100		
41	Lime, pixel 08	Intensity 0 → 100%	0	255	0	100		
42	Red, pixel 09	Intensity 0 → 100%	0	255	0	100		
43	Green, pixel 09	Intensity 0 → 100%	0	255	0	100		
44	Blue, pixel 09	Intensity 0 → 100%	0	255	0	100		
	Lime, pixel 09	Intensity 0 → 100%	0	255	0	100		
46	Red, pixel 10	Intensity 0 → 100%	0	255	0	100		
47	Green, pixel 10	Intensity 0 → 100%	0	255	0	100		
48	Blue, pixel 10	Intensity 0 → 100%	0	255	0	100		
49	Lime, pixel 10	Intensity 0 → 100%	0	255	0	100		
	Red, pixel 11	Intensity 0 → 100%	0	255	0	100		
51	Green, pixel 11	Intensity 0 → 100%	0	255	0	100		
52	Blue, pixel 11	Intensity 0 → 100%	0	255	0	100		
	Lime, pixel 11	Intensity 0 → 100%	0	255	0	100		
54	Red, pixel 12	Intensity 0 → 100%	0	255	0	100		
55	Green, pixel 12	Intensity 0 → 100%	0	255	0	100	0	Fade
56	Blue, pixel 12	Intensity 0 → 100%	0	255	0	100		
	Lime, pixel 12	Intensity 0 → 100%	0	255	0	100		
58	Red, pixel 13	Intensity 0 → 100%		255	0	100		
59	Green, pixel 13	Intensity 0 → 100%	0	255	0	100		
60	Blue, pixel 13	Intensity 0 → 100%	0	255 255	0	100		
61	Lime, pixel 13	Intensity 0 → 100%	0	255	0	100		
63	Red, pixel 14 Green, pixel 14	Intensity 0 → 100% Intensity 0 → 100%	0	255	0	100		
64	Blue, pixel 14	Intensity $0 \rightarrow 100\%$	0	255	0	100		
	Lime, pixel 14	Intensity $0 \rightarrow 100\%$	0	255	0	100		
66	Red, pixel 15	Intensity $0 \rightarrow 100\%$	0	255	0	100		
67	Green, pixel 15	Intensity $0 \rightarrow 100\%$	0	255	0	100		
	Blue, pixel 15	Intensity $0 \rightarrow 100\%$	0	255	0	100		
	Lime, pixel 15	Intensity $0 \rightarrow 100\%$	0	255	0	100		
	Red, pixel 16	Intensity $0 \rightarrow 100\%$	0	255	0	100		
71	Green, pixel 16	Intensity $0 \rightarrow 100\%$	0	255	0	100		
72	Blue, pixel 16	Intensity $0 \rightarrow 100\%$	0	255	0	100		
	Lime, pixel 16	Intensity $0 \rightarrow 100\%$	0	255	0	100		
74	Red, pixel 17	Intensity $0 \rightarrow 100\%$	0	255	0	100		
75	Green, pixel 17	Intensity $0 \rightarrow 100\%$	0	255	0	100		
76	Blue, pixel 17	Intensity $0 \rightarrow 100\%$	0	255	0	100		
77	Lime, pixel 17	Intensity $0 \rightarrow 100\%$	0	255	0	100		
78	Red, pixel 18	Intensity $0 \rightarrow 100\%$	0	255	0	100		
79	Green, pixel 18	Intensity $0 \rightarrow 100\%$	0	255	0	100		
80	Blue, pixel 18	Intensity $0 \rightarrow 100\%$	0	255	0	100		
81	Lime, pixel 18	Intensity $0 \rightarrow 100\%$	0	255	0	100		
<u> </u>	o, p.xc. 10	1		200	J			

78

Control / Settings channel

The Control / Settings commands listed below are available on Channel 7 in every DMX mode.

Cha	nnel	Command		ΛX nge	Perd	ent	Default DMX	Fade
		No function	0	11	0	4.3		
		iQ.Service connect	12	13	4.7	5.1		
		No function	14	19	5.5	7.5		
		Dimmer curve: Soft (square) (3 sec.)	20	21	7.8	8.2		
		Dimmer curve: Linear (3 sec.)	22	23	8.6	9.0		
		Dimmer curve: S-Curve (3 sec.)	24	25	9.4	9.8		
		No function	26	29	10.2	11.4		
		Display mode: Off (3 sec.)	30	31	11.8	12.2		
		Display mode: Auto (3 sec.)	32	33	12.5	12.9		
		Display mode: On (3 sec.)	34	35	13.3	13.7		
		No function	36	37	14.1	14.5		
		Display orientation: Auto (3 sec.)	38	39	14.9	15.3		
		Display orientation: Normal (3 sec.)	40	41	15.7	16.1		
		Display orientation: Inverted (3 sec.)	42	43	16.5	16.9		
		No function	44	45	17.3	17.6		
		No DMX: Blackout (3 sec.)	46	47	18.0	18.4		
		No DMX: Hold (3 sec.)	48	49	18.8	19.2		
		No DMX: Captured scene (3 sec.)	50	51	19.6	20.0		
		Capture Scene (3 sec.)	52	53	20.4	20.8		
		No function	54	55	21.2	21.6		
		Fan mode: Minimum (3 sec.)	56	57	22.0	22.4		
7	Control /	Fan mode: Regulated (3 sec.)	58	59	22.7	23.1	0	Snap
	Settings	Fan mode: High (3 sec.)	60	61	23.5	23.9		
		Fan mode: Medium (3 sec.)	62	63	24.3	24.7		
		Fan mode: Low (3 sec.)	64	65	25.1	25.5		
		No function	66	69	25.9	27.1		
		Pixel mirror: Off (3 sec.)	70	71	27.5	27.8		
		Pixel mirror: y-mirror (3 sec.)	72	73	28.2	28.6		
		No function	74	91	29.0	35.7		
		Position feedback: Off (3 sec.)	92	93	36.1	36.5		
		Position feedback: On (3 sec.)	94	95	36.9	37.3		
		No function	96	97	37.6	38.0		
		Tilt inversion: Off (3 sec.)	98	99	38.4	38.8		
		Tilt inversion: On (3 sec.)	100	101	39.2	39.6		
		No function	102	105	40.0	41.2		
		Tilt disable: Off (3 sec.)	106	107	41.6	42.0		
		No function	108	109	42.4	42.7		
		Tilt motor current disabled (3 sec.)	110	111	43.1	43.5		
		No function	112	129	43.9	50.6		
		Performance: Fast (3 sec.)	130	131	51.0	51.4		
		Performance: Normal (3 sec.)	132	133	51.8	52.2	1	
		Performance: Smooth (3 sec.)	134	135	52.5	52.9	1	
		No function	136	137	53.3	53.7		

					1	1		, ,
		White point 8000 K (3 sec.)	138	139	54.1	54.5		
		White point 6500 K (3 sec.)	140	141	54.9	55.3		1
		White point 5600 K (3 sec.)	142	143	55.7	56.1		
		White point 4200 K (3 sec.)	144	145	56.5	56.9		
		White point 3200 K (3 sec.)	146	147	57.3	57.6		
		No function	148	149	58.0	58.4		
		Subfixture mode: Normal (3 sec.)	150	151	58.8	59.2		
		Subfixture mode: Independent (3 sec.)	152	153	59.6	60.0		
		No function	154	165	60.4	64.7		
		Color mode: RGB [1] (3 sec.)	166	167	65.1	65.5		
		Color mode: RGBL [2] (3 sec.)	198	169	77.6	66.3		
		Color mode: x:y [3] (3 sec.)	170	171	66.7	67.1		
		No function	172	181	67.5	71.0		
		iQ gamut: Full (3 sec.)	182	183	71.4	71.8		
		iQ gamut: Rec. 2020 (3 sec.)	184	185	72.2	72.5		
		iQ gamut: Rec. 706 (3 sec.)	186	187	72.9	73.3	0	Snap
		No function	188	189	73.7	74.1		
7	Control / Settings	Hibernation Off (3 sec., fixture will reset)	190	191	74.5	74.9		
ctd.	(continued)	Hibernation On (3 sec.)	192	193	75.3	75.7		
	` ,	No function	194	215	76.1	84.3		
		PWM Optimal (3 sec.)	216	217	84.7	85.1		
		PWM High 1 (3 sec.)	218	219	85.5	85.9		
		PWM High 2 (3 sec.)	220	221	86.3	86.7		
		PWM Max. (3 sec.)	222	223	87.1	87.5		
		No function	224	229	87.8	89.8		
		Save as User Settings Preset 1 (3 s.)	230	231	90.2	90.6		
		Save as User Settings Preset 2 (3 s.)	232	233	91.0	91.4		
		Save as User Settings Preset 3 (3 s.)	234	235	91.8	92.2		
		No function	236	237	92.5	92.9		
		Load User Settings Preset 1 (3 sec.)	238	239	93.3	93.7		
		Load User Settings Preset 2 (3 sec.)	240	241	94.1	94.5		
		Load User Settings Preset 3 (3 sec.)	242	243	94.9	95.3		
		Load Settings Default (3 sec.)	244	245	95.7	96.1		1
		No function	246	249	96.5	97.6		1
		Reset tilt (3 sec.)	250	251	98.0	98.4		
		Reset head (3 sec.)	252	253	98.8	99.2		
		Reset ALL (3 sec.)	254	255	99.6	100		1

To reduce the risk of accidentally changing settings, the commands on the Control / Settings channel must be held for a certain time before they are executed. The above table indicates the number of seconds that you must hold a command.

12. Key to conversion of x and y coordinates

The following formulas are used when converting DMX values to x/y coordinates on the RGB and RGBL color mixing channels:

8-bit

$$DMX x = \frac{x \text{ co-ordinate x } 255}{0.8}$$

$$DMX y = \frac{y \text{ co-ordinate x } 255}{0.8}$$

16-bit

$$DMX x = \frac{x \text{ co-ordinate x } 65535}{0.8}$$

$$DMX y = \frac{y \text{ co-ordinate x } 65535}{0.8}$$

13. Color wheel specifications

The following table gives the color gamut co-ordinates of the color presets available on the color wheel effect.

Filter 004, Medium Bastard Amber	0.37;0.335
Filter 019, Fire	0.664;0.31
Filter 025, Sunset Red	0.566;0.359
Filter 026, Bright Red	0.712;0.281
Filter 036, Medium Pink	0.36;0.268
Filter 049, Medium Purple	0.283;0.101
Filter 058, Lavender	0.212;0.099
Filter 068, Sky Blue	0.151;0.128
Filter 088, Lime Green	0.356;0.511
Filter 089, Moss Green	0.259;0.547
Filter 090, Dark Yellow Green	0.184;0.641
Filter 102, Light Amber	0.434;0.44
Filter 103, Straw	0.336;0.359
Filter 106, Primary Red	0.699;0.285
Filter 111, Dark Pink	0.389;0.215
Filter 115, Peacock Blue	0.134;0.296
Filter 117, Steel Blue	0.223;0.278
Filter 118, Light Blue	0.149;0.113
Filter 121, Filter Green	0.302;0.534
Filter 122, Fern Green	0.234;0.543
Filter 124, Dark Green	0.123;0.586
Filter 126, Mauve	0.287;0.082
Filter 128, Bright Pink	0.401;0.151
Filter 131, Marine Blue	0.199;0.305
Filter 132, Medium Blue	0.137;0.11
Filter 134, Golden Amber	0.501;0.371
Filter 135, Deep Golden Amber	0.667;0.326
Filter 136, Pale Lavender	0.288;0.254
Filter 137, Special Lavender	0.231;0.175
Filter 138, Pale Green	0.331;0.433
Filter 140, Summer Blue	0.201;0.245
Filter 141, Bright Blue	0.129;0.159
Filter 143, Pale Navy Blue	0.17;0.205
Filter 147, Apricot	0.446;0.381
Filter 148, Bright Rose	0.482;0.238
Filter 152, Pale Gold	0.37;0.332
Filter 154, Pale Rose	0.35;0.318

5'H157 Dist.	0.457.0.070
Filter 157, Pink	0.457;0.272
Filter 162, Bastard Amber	0.348;0.328
Filter 164, Flame Red	0.659;0.302
Filter 165, Daylight Blue	0.159;0.158
Filter 169, Lilac Tint	0.294;0.281
Filter 170, Deep Lavender	0.278;0.211
Filter 172, Lagoon Blue	0.141;0.22
Filter 180, Dark Lavender	0.191;0.072
Filter 182, Light Red	0.67;0.313
Filter 194, Surprise Pink	0.24;0.183
Filter 197, Alice Blue	0.164;0.118
Filter 201, Full C.T. Blue	0.228;0.233
Filter 202, Half C.T. Blue	0.261;0.273
Filter 203, Quarter C.T. Blue	0.285;0.294
Filter 204, Full C.T. Orange	0.437;0.392
Filter 206, Quartet C.T. Orange	0.346;0.34
Filter 219, Fluorescent Green	0.219;0.334
Filter 247, Filter Minus Green	0.325;0.279
Filter 248, Half Minus Green	0.317;0.297
Filter 281, Three Quarter C.T. Blue	0.239;0.258
Filter 285, Three Quarter C.T. Orange	0.4;0.387
Filter 352, Glacier Blue	0.171;0.19
Filter 353, Lighter Blue	0.193;0.246
Filter 506, Madge	0.662;0.337
Filter 778, Millennium Gold	0.606;0.382
Filter 793, Vanity Fair	0.419;0.17
Filter 798, Chrysalis Pink	0.191;0.061

-GLP-